#### **Immaculate Conception Inc.**

Hartford, CT

Connecticut Dept of Mental Health and Addiction Services
Provider Quality Dashboard

Reporting Period: July 2012 - June 2013 (Data as of Dec 16, 2013)

# **Provider Activity**



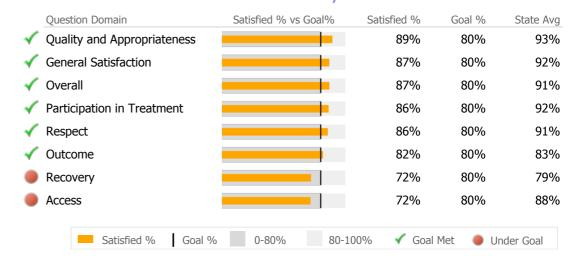


### Unique Clients by Level of Care

Program Type	Level of Care Type	#	%	
<b>Mental Health</b>				
	Case Management		98	100.0%

### Consumer Satisfaction Survey (Based of

(Based on 46 FY12 Surveys)



# **Client Demographics**

Age	#	%	State Avg	Gender	#	%	State Avg	
18-25	1	1%	<b>▼</b> 17%	Male	93	96%	<b>60%</b>	
26-34	6	6%	<b>▼</b> 22%	Female	4	4%	<b>▼</b> 40%	
35-44	10	10%	20%					
45-54	46	47%	<b>4</b> 24%					
55-64	31	32%	<b>13%</b>	Race	#	%	State Avg	
65+	4	4%	4%	Black/African American	52	53%	<b>17%</b>	
•				White/Caucasian 📙 📗	26	27%	<b>▼</b> 64%	
<b>Ethnicity</b>	#	%	State Avg	Other <mark> </mark>	18	18%	15%	
Non-Hispanic	73	74%	74%	Asian	1	1%	1%	
Hisp-Puerto Rican	18	18%	12%	Multiple Races	1	1%	1%	
Hispanic-Other	5	5%	7%	Am. Indian/Native Alaskan			1%	
Hispanic-Cuban	2	2%	0%	Hawaiian/Other Pacific Islander			0%	
·		270		Unknown			2%	
Hispanic-Mexican			0%	,				
Unknown			7%					
Unique Clients								

#### Casa Di Francisco

Immaculate Conception Inc.

Mental Health - Case Management - Supportive Housing - Development

Connecticut Dept of Mental Health and Addiction Services
Program Quality Dashboard

Reporting Period: July 2012 - June 2013 (Data as of Dec 16, 2013)

# **Program Activity**

Measure	Actual	1 Yr Ago	Variance %	
Unique Clients	31	25	24%	•
Admits	7	25	-72%	•
Discharges	6	1	500%	•
Service Hours	1,069	771	39%	•

## Recovery

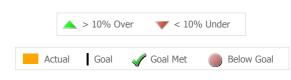
	National Recovery Measures (NOMS)	Actual % vs Goal %	Actual	Actual %	Goal %	State Avg	Actual vs Goal
<b>V</b>	Stable Living Situation		30	97%	85%	80%	12%
	Service Utilization						
		Actual % vs Goal %	Actual	Actual %	Goal %	State Avg	Actual vs Goal
	Clients Receiving Services		25	100%	90%	90%	10%

## **Data Submission Quality**

	Data Entry	Actual	State Avg
<b></b>	Valid NOMS Data	100%	98%
	On-Time Periodic	Actual	State Avg
	6 Month Updates	0%	59%

### Data Submitted to DMHAS by Month





<sup>\*</sup> State Avg based on 52 Active Supportive Housing – Development Programs

#### **CM-Homeless Outreach 629-294**

Immaculate Conception Inc.

Mental Health - Case Management - Outreach & Engagement

Connecticut Dept of Mental Health and Addiction Services Program Quality Dashboard

Reporting Period: July 2012 - June 2013 (Data as of Dec 16, 2013)

# **Program Activity**

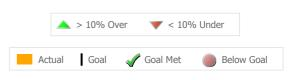
Measure	Actual	1 Yr Ago	Variance %	
Unique Clients	36	45	-20%	•
Admits	6	16	-63%	•
Discharges	7	15	-53%	•
Service Hours	369	522	-29%	•

### Service Engagement



Data Submitted to DMHAS by Month

	Ju	ıl Aug	Sep	Oct	Nov	Dec	Jan	Feb	Mar	Apr	May	Jun	% Months Submitted
Admissions	S												33%
Discharges	5												33%
Services													75%
	1 or	more Reco	rds Subr	nitted to	DMHAS								



<sup>\*</sup> State Avg based on 39 Active Outreach & Engagement Programs

#### **Next Steps SuppHsgPilots629551**

Immaculate Conception Inc.

Mental Health - Case Management - Supportive Housing - Scattered Site

Connecticut Dept of Mental Health and Addiction Services Program Quality Dashboard

Reporting Period: July 2012 - June 2013 (Data as of Dec 16, 2013)

# **Program Activity**

Measure	Actual	1 Yr Ago	Variance %	
Unique Clients	32	56	-43%	•
Admits	3	8	-63%	•
Discharges	4	27	-85%	•
Service Hours	1,008	1,327	-24%	•

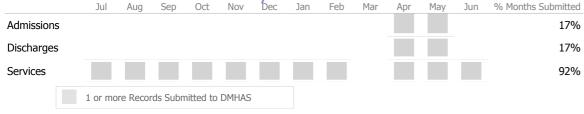
## Recovery

	National Recovery Measures (NOMS)	Actual % vs Goal %	Actual	Actual %	Goal %	State Avg	Actual vs Goal
$\checkmark$	Stable Living Situation		32	100%	85%	90%	15% 🔺
	Service Utilization						
		Actual % vs Goal %	Actual	Actual %	Goal %	State Avg	Actual vs Goal
<b></b>	Clients Receiving Services		28	100%	90%	96%	10%

## **Data Submission Quality**

	Data Entry	Actual	State Avg
<b></b>	Valid NOMS Data	100%	97%
	On-Time Periodic	Actual	State Avg
	6 Month Updates	0%	72%

## Data Submitted to DMHAS by Month





<sup>\*</sup> State Avg based on 65 Active Supportive Housing – Scattered Site Programs