Hands on Hartford

Hartford, CT

Connecticut Dept of Mental Health and Addiction Services
Provider Quality Dashboard

Reporting Period: July 2012 - June 2013 (Data as of Dec 16, 2013)

Provider Activity





Unique Clients by Level of Care

Program Type Level	of Care Type	#	%
Mental Health			
Case	Management	7	58.3%
Reside	ential Services	5	41.7%

Consumer Satisfaction Survey (Based on 8 FY12 Surveys)



Client Demographics

Age	#	%	Sta	ate Avg	Gender	#	%	State Avg
18-25			•	17%	Male	7	58%	60%
26-34			\blacksquare	22%	Female 🔀	5	42%	40%
35-44	3	25%		20%				
45-54	7	58%	•	24%				
55-64	2	17%		13%	Race	#	%	State Avg
65+				4%	Black/African American	7	58%	17%
					Other <mark> </mark>	2	17%	15%
Ethnicity	#	%	Stat	e Avg	White/Caucasian	2	17%	▼ 64%
Non-Hispanic	8	67%		74%	Unknown	1	8%	2%
Hisp-Puerto Rican	3	25%	_	12%	Am. Indian/Native Alaskan			1%
Hispanic-Other	1	8%		7%	Asian			1%
Hispanic-Cuban				0%	Multiple Races			1%
·					Hawaiian/Other Pacific Islander			0%
Hispanic-Mexican				0%				
Unknown				7%				
	Unique C	lients	Sta	ate Avg	▲ > 10% Over State Avg	> 10% (Jnder S	tate Avg

Next Step Supportive Hsg605551

Hands on Hartford

Mental Health - Case Management - Supportive Housing - Scattered Site

Connecticut Dept of Mental Health and Addiction Services Program Quality Dashboard

Reporting Period: July 2012 - June 2013 (Data as of Dec 16, 2013)

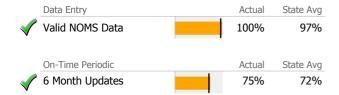
Program Activity

Measure	Actual	1 Yr Ago	Variance %	
Unique Clients	7	6	17%	•
Admits	3	1	200%	•
Discharges	1	2	-50%	•
Service Hours	220	222	-1%	

Recovery

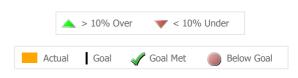
National Recovery Mea	sures (NOMS)	Actual % vs Goal %	Actual	Actual %	Goal %	State Avg	Actual vs Goal	
Stable Living Situation	on		5	71%	85%	90%	-14%	7
Service Utili	zation							
		Actual % vs Goal %	Actual	Actual %	Goal %	State Avg	Actual vs Goal	
Clients Receiving Se	rvices		6	100%	90%	96%	10%	

Data Submission Quality



Data Submitted to DMHAS by Month





^{*} State Avg based on 65 Active Supportive Housing – Scattered Site Programs

Peter's Retreat 605241

Hands on Hartford

Mental Health - Residential Services - Supervised Apartments

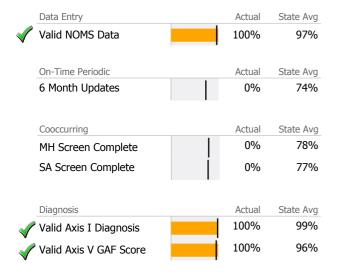
Connecticut Dept of Mental Health and Addiction Services Program Quality Dashboard

Reporting Period: July 2012 - June 2013 (Data as of Dec 16, 2013)

Program Activity

Measure	Actual	1 Yr Ago	Variance %	
Unique Clients	5	4	25%	•
Admits	1	1	0%	
Discharges	1	-		
Bed Days	1,330	1,257	6%	

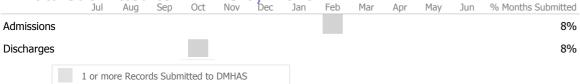
Data Submission Quality

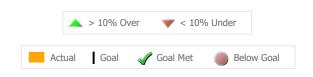


Discharge Outcomes



Data Submitted to DMHAS by Month





^{*} State Avg based on 68 Active Supervised Apartments Programs