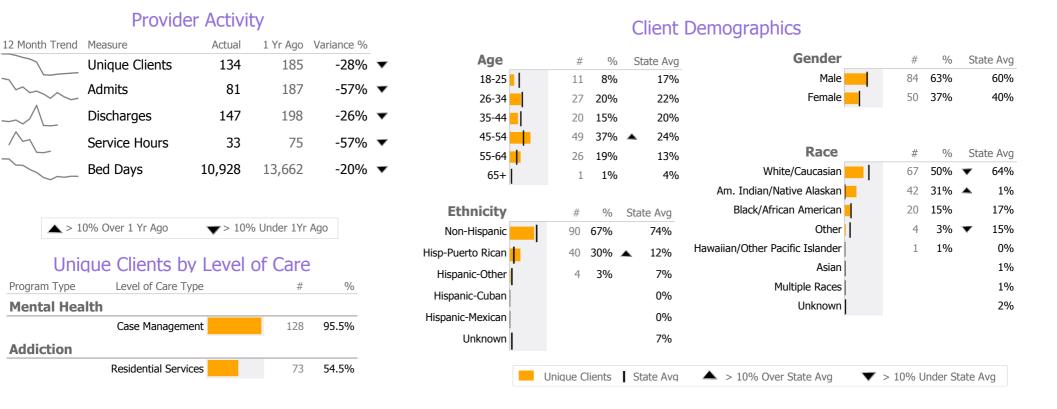
Friendship Service Center

New Britain, CT

Reporting Period: July 2012 - June 2013 (Data as of Dec 16, 2013)



Survey Data Not Available

Friendship Service Center Mental Health - Case Management - Outreach & Engagement

Reporting Period: July 2012 - June 2013 (Data as of Dec 16, 2013)

Program Activity

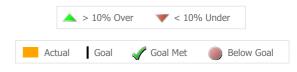
Measure	Actual	1 Yr Ago	Variance %
Unique Clients	108	161	-33% 🔻
Admits	48	96	-50% 🔻
Discharges	96	108	-11% 🔻
Service Hours	32	72	-56% 🔻

Service Engagement



Data Submitted to DMHAS by Month





* State Avg based on 39 Active Outreach & Engagement Programs

Next Steps Housing

Friendship Service Center

Mental Health - Case Management - Supportive Housing – Development

Connecticut Dept of Mental Health and Addiction Services

Program Quality Dashboard

Reporting Period: July 2012 - June 2013 (Data as of Dec 16, 2013)

Program Activity

Measure	Actual	1 Yr Ago	Variance %	
Unique Clients	22	27	-19%	•
Admits	-	7	-100%	▼
Discharges	3	5	-40%	▼
Service Hours		-		

Recovery

	Clients Receiving Services		1	5%	90%	90%	-85%	▼
		Actual % vs Goal %	Actual	Actual %	Goal %	State Avg	Actual vs Goal	
	Service Utilization							
V	Stable Living Situation		21	95%	85%	80%	10%	
	National Recovery Measures (NOMS)	Actual % vs Goal %	Actual	Actual %	Goal %	State Avg	Actual vs Goal	

Data Submission Quality

	Data Entry	Actual	State Avg
\checkmark	Valid NOMS Data	100%	98%
	On-Time Periodic	Actual	State Avg
	6 Month Updates	0%	59%

Data Submitted to DMHAS by Month

	▲ >	10% Ove	er	▼ < 10%	Under	
Act	tual	Goal	\checkmark	Goal Met	Belo	w Goal

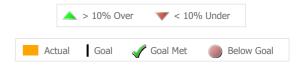
* State Avg based on 52 Active Supportive Housing – Development Programs

Program Activity

Measure	Actual	1 Yr Ago	Variance %
Unique Clients	73	122	-40% 🔻
Admits	33	84	-61% 🔻
Discharges	48	85	-44% 🔻
Bed Days	10,928	13,662	-20% 🔻

Data Submitted to DMHAS by Month





* State Avg based on 7 Active Shelter Programs