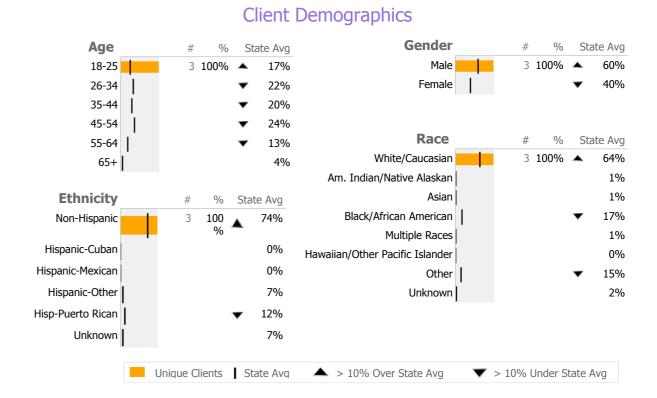
FOCUS- Center for Autism, Inc.

Unknown, NA

Connecticut Dept of Mental Health and Addiction Services
Provider Quality Dashboard

Reporting Period: July 2012 - June 2013 (Data as of Dec 16, 2013)

Provider Activity 12 Month Trend Measure Actual 1 Yr Ago Variance % **Unique Clients** 3 -25% ▼ **-100%** ▼ Admits **-100%** ▼ Discharges Bed Days 1,095 1,049 4% ▲ > 10% Over 1 Yr Ago > 10% Under 1Yr Ago Unique Clients by Level of Care Program Type Level of Care Type % **Mental Health Residential Services** 3 100.0%



Survey Data Not Available

YAS Group Residence 712241

FOCUS- Center for Autism, Inc.

Mental Health - Residential Services - Group Home

Connecticut Dept of Mental Health and Addiction Services Program Quality Dashboard

Goal %

State Ava

Actual vs Goal

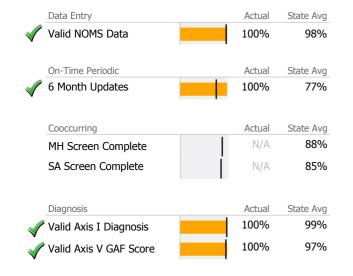
Reporting Period: July 2012 - June 2013 (Data as of Dec 16, 2013)

Actual %

Program Activity

Measure	Actual	1 Yr Ago	Variance %	
Unique Clients	3	4	-25%	•
Admits	-	1	-100%	•
Discharges	-	1	-100% 🔻	•
Bed Days	1,095	1,049	4%	

Data Submission Quality



Discharge Outcomes

/ 10caai /0 /0 00ai /0	, ,,,,,,,,,,,,,,,,,,,,,,,,,,,,,,,,,,,,,	7 1000001 70	0001 70	0 0000 7 11 9	/ 10 ca a 1 v a a a a a
	N/A	N/A	80%	61%	N/A
Actual % vs Goal %	Actual	Actual %	Goal %	State Avg	Actual vs Goal
	N/A	N/A	85%	88%	N/A
Actual % vs Goal %	Actual	Actual %	Goal %	State Avg	Actual vs Goal
	N/A	N/A	90%	87%	N/A
		Actual % vs Goal % Actual N/A Actual % vs Goal % Actual	Actual % vs Goal % Actual Actual % N/A N/A Actual % vs Goal % Actual Actual %	Actual % vs Goal % Actual Actual % Goal % N/A N/A 85% Actual % vs Goal % Actual Actual % Goal %	Actual % vs Goal % Actual Actual % Goal % State Avg N/A N/A 85% 88% Actual % vs Goal % Actual Actual % Goal % State Avg

Actual

Actual % vs Goal %

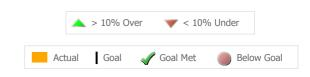


Bed Utilization



Data Submitted to DMHAS by Month

Mar Apr May Jun % Months Submitted Admissions 0% Discharges 0% 1 or more Records Submitted to DMHAS



^{*} State Avg based on 26 Active Group Home Programs