Evergreen Family Oriented Tree, Inc.

Unknown, NA

Connecticut Dept of Mental Health and Addiction Services
Provider Quality Dashboard

Reporting Period: July 2012 - June 2013 (Data as of Dec 16, 2013)

Provider Activity

12 Month Trend	Measure	Actual	1 Yr Ago	Variance %
	Unique Clients	188	172	9%
\sim	Admits	169	154	10%
$\sim\sim\sim$	Discharges	166	155	7%
\ \\\	Bed Days	7,786	6,745	15% 🔺



Unique Clients by Level of Care

Program Type	Level of Care Type	#	%
Addiction			
	Residential Services	188	100.0%

Consumer Satisfaction Survey (Based on 1 FY12 Surveys)



Client Demographics

Age	#	%	State Avg	Gender	#	%	State Avg
18-25	21	11%	17%	Female	99	53%	40%
26-34	59	32%	22%	Male	89	47%	▼ 60%
35-44	43	23%	20%				
45-54	54	29%	24%				
55-64	8	4%	13%	Race	#	%	State Avg
65+			4%	White/Caucasian	115	61%	64%
				Black/African American	71	38%	▲ 17%
Ethnicity	#	%	State Avg	Am. Indian/Native Alaskan	2	1%	1%
Non-Hispanic	166	88%	^ 74%	Asian			1%
Hisp-Puerto Rican	20	11%	12%	Multiple Races			1%
Hispanic-Other	1	1%	7%	Hawaiian/Other Pacific Islander			0%
Unknown	1	1%	7%	Other			▼ 15%
,	1	1 /0		Unknown			2%
Hispanic-Cuban			0%				
Hispanic-Mexican			0%				
	Unique C	Clients	State Avg	▲ > 10% Over State Avg	> 10% l	Jnder S	tate Avg

Faith-Based, Winthrop 972550

Evergreen Family Oriented Tree, Inc.

Addiction - Other - ATR

Connecticut Dept of Mental Health and Addiction Services Program Quality Dashboard

Reporting Period: July 2012 - June 2013 (Data as of Dec 16, 2013)

Program Activity

Measure	Actual	1 Yr Ago	Variance %
Unique Clients	1	1	0%
Admits	-	-	
Discharges	-	-	

Data Submitted to DMHAS by Month Sep Oct Nov Dec Jan Feb

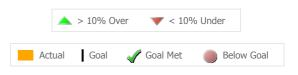
Admissions

Jul Aug Sep Oct Nov Dec Jan Feb Mar Apr May Jun % Months Submitted

O%

Discharges

1 or more Records Submitted to DMHAS



^{*} State Avg based on 3 Active ATR Programs

Supp Rec Hse, George St 972502

Evergreen Family Oriented Tree, Inc.

Addiction - Residential Services - Supported Recovery Houses

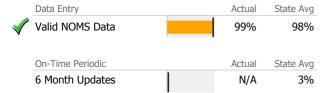
Connecticut Dept of Mental Health and Addiction Services Program Quality Dashboard

Reporting Period: July 2012 - June 2013 (Data as of Dec 16, 2013)

Program Activity

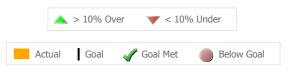
Measure	Actual	1 Yr Ago	Variance %	
Unique Clients	102	94	9%	
Admits	93	83	12%	•
Discharges	90	87	3%	
Bed Days	4,230	3,671	15%	•

Data Submission Quality



Data Submitted to DMHAS by Month

	Ju Dub			Oct	Nov	Dec	Jan	Feb	Mar	Apr	May	Jun	% Months Submitted
Admissions	i												100%
Discharges													100%
	1 or	more Rec	ords Sub	mitted to	DMHAS	3							



^{*} State Avg based on 38 Active Supported Recovery Houses Programs

Supp Rec Hse, Winthrop 972501

Evergreen Family Oriented Tree, Inc.

Addiction - Residential Services - Supported Recovery Houses

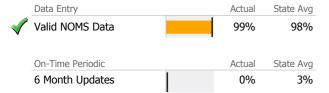
Connecticut Dept of Mental Health and Addiction Services Program Quality Dashboard

Reporting Period: July 2012 - June 2013 (Data as of Dec 16, 2013)

Program Activity


Measure	Actual	1 Yr Ago	Variance %	
Unique Clients	86	78	10%	
Admits	76	71	7%	
Discharges	76	68	12%	•
Bed Days	3,556	3,074	16%	•

Data Submission Quality



Data Submitted to DMHAS by Month

	Jul	Aug	Sep	Oct	Nov	Dec	Jan	Feb	Mar	Apr	May	Jun	% Months Submitted
Admissions													100%
Discharges													100%
	1 or mo	ore Recor	rds Subn	nitted to	DMHAS								



^{*} State Avg based on 38 Active Supported Recovery Houses Programs