#### **Danbury Hospital**

Danbury, CT

Connecticut Dept of Mental Health and Addiction Services
Provider Quality Dashboard

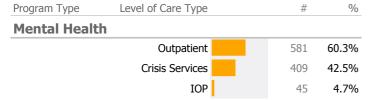
Reporting Period: July 2012 - June 2013 (Data as of Dec 16, 2013)

### **Provider Activity**

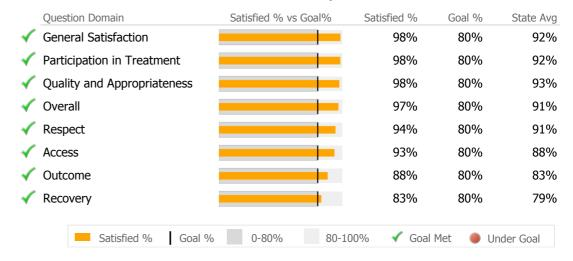




### Unique Clients by Level of Care



### Consumer Satisfaction Survey (Based on 123 FY12 Surveys)



## **Client Demographics**

Age	#	%	State Avg	Gender	#	%	State Avg
18-25	95	10%	17%	Female	529	55%	<b>40</b> %
26-34	153	16%	22%	Male	434	45%	<b>▼</b> 60%
35-44	149	16%	20%				
45-54	259	27%	24%				
55-64	165	17%	13%	Race	#	%	State Avg
65+	128	13%	4%	White/Caucasian	752	78%	<b>64</b> %
				Other	112	12%	15%
<b>Ethnicity</b>	#	%	State Avg	Black/African American	59	6%	<b>▼</b> 17%
Non-Hispanic	785	82%	74%	Unknown	23	2%	2%
Hispanic-Other	90	9%	7%	Asian	13	1%	1%
Unknown	55	6%	7%	Multiple Races	3	0%	1%
Hisp-Puerto Rican	25	3%	12%	Am. Indian/Native Alaskan	1	0%	1%
Hispanic-Cuban	4	0%	0%	Hawaiian/Other Pacific Islander			0%
•							
Hispanic-Mexican	4	0%	0%				
	Unique C	lients	State Avg	▲ > 10% Over State Avg	> 10%	Inder S	tate Avg

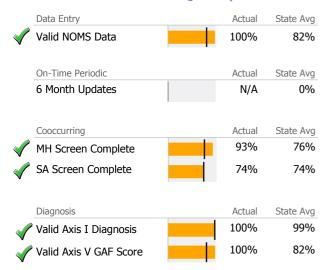
## Connecticut Dept of Mental Health and Addiction Services Program Quality Dashboard

Reporting Period: July 2012 - June 2013 (Data as of Dec 16, 2013)

## **Program Activity**

Measure	Actual	1 Yr Ago	Variance %	
Unique Clients	45	50	-10%	
Admits	43	54	-20%	•
Discharges	44	54	-19%	•
Service Hours	-	-		
Social Rehab/PHP/IOP Days	0	0		

## **Data Submission Quality**



### **Discharge Outcomes**



Data Submitted to DMHAS by Month

	Jul	Aug	Sep	Oct	Nov	Dec	Jan	Feb	Mar	Apr	May	Jun	% Months Submitted
Admissions													100%
Discharges													92%
Services													0%

1 or more Records Submitted to DMHAS



<sup>\*</sup> State Avg based on 5 Active Standard IOP Programs

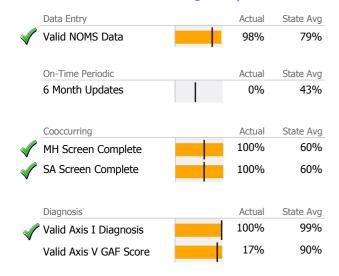
## Connecticut Dept of Mental Health and Addiction Services Program Quality Dashboard

Reporting Period: July 2012 - June 2013 (Data as of Dec 16, 2013)

# **Program Activity**

Measure	Actual	1 Yr Ago	Variance %	
Unique Clients	581	579	0%	
Admits	4	16	-75%	•
Discharges	4	2	100%	•
Service Hours	792	1,180	-33%	•

# **Data Submission Quality**



#### **Discharge Outcomes**



Data Submitted to DMHAS by Month





<sup>\*</sup> State Avg based on 91 Active Standard Outpatient Programs

### 24 Hospital Ave. Crisis506-201

Danbury Hospital

Mental Health - Crisis Services - Mobile Crisis Team

Connecticut Dept of Mental Health and Addiction Services Program Quality Dashboard

Reporting Period: July 2012 - June 2013 (Data as of Dec 16, 2013)

# **Program Activity**

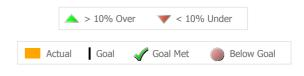
Measure	Actual	1 Yr Ago	Variance %	
Unique Clients	409	482	-15%	•
Admits	547	673	-19%	•
Discharges	455	665	-32%	•

#### Crisis



Data Submitted to DMHAS by Month

	Jul	Aug	Sep	Oct	Nov	Dec	Jan	Feb	Mar	Apr	May	Jun	% Months Submitted
Admissions													100%
Discharges													100%
	1 or mo	re Recoi	rds Suhn	nitted to	DMHAS								



<sup>\*</sup> State Avg based on 25 Active Mobile Crisis Team Programs