CTE Inc. Viewpoint Recovery Program

Stamford, CT

Connecticut Dept of Mental Health and Addiction Services
Provider Quality Dashboard

Reporting Period: July 2012 - June 2013 (Data as of Dec 16, 2013)

Provider Activity



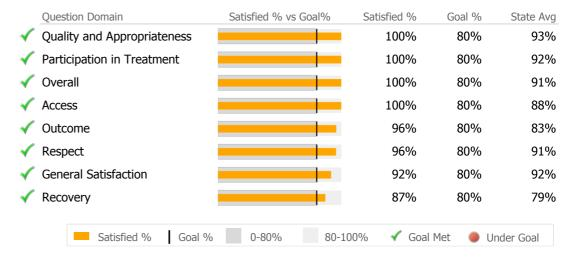


Unique Clients by Level of Care

Program Type	Level of Care Type	#	%	
Addiction				
	Residential Services		56	100.0%

Consumer Satisfaction Survey (Based on

(Based on 24 FY12 Surveys)



Client Demographics

Age	#	%	State Avg	Gender	#	%	State Avg
18-25	2	4%	▼ 17%	Male	56	100%	60%
26-34	12	21%	22%	Female			▼ 40%
35-44	18	32%	20 %				
45-54	21	38%	4 24%				
55-64	3	5%	13%	Race	#	%	State Avg
65+			4%	White/Caucasian	30	54%	64%
,				Black/African American 📙	18	32%	▲ 17%
Ethnicity	#	%	State Avg	Other 	8	14%	15%
Non-Hispanic	45	80%	74%	Am. Indian/Native Alaskan			1%
Hisp-Puerto Rican	8	14%	12%	Asian			1%
Hispanic-Other	3	5%	7%	Multiple Races			1%
Hispanic-Cuban			0%	Hawaiian/Other Pacific Islander			0%
·				Unknown			2%
Hispanic-Mexican			0%				
Unknown			7%				
	Unique C	lients	State Avg	▲ > 10% Over State Avg	> 10%	Under S	tate Avg

Viewpoint LTT 938400

CTE Inc. Viewpoint Recovery Program

Addiction - Residential Services - Intermediate/Long Term Res.Tx 3.5

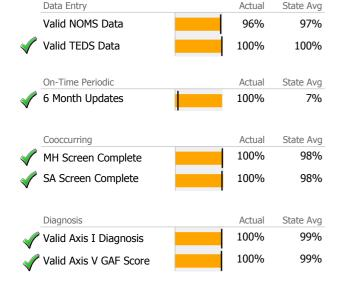
Connecticut Dept of Mental Health and Addiction Services Program Quality Dashboard

Reporting Period: July 2012 - June 2013 (Data as of Dec 16, 2013)

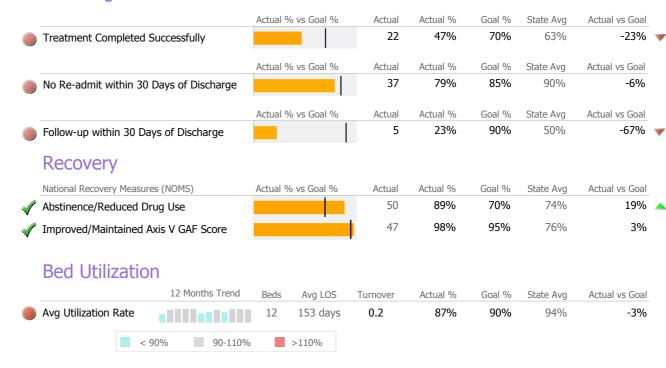
Program Activity

Measure	Actual	1 Yr Ago	Variance %	
Unique Clients	56	44	27%	•
Admits	46	33	39%	•
Discharges	47	34	38%	•
Bed Days	3,792	3,992	-5%	

Data Submission Quality



Discharge Outcomes



Data Submitted to DMHAS by Month

	Jul	Aug	Sep	Oct	Nov	Dec	Jan	Feb	Mar	Apr	May	Jun	% Months Submitted
Admissions													100%
Discharges													100%
1 or more Records Submitted to DMHAS													



^{*} State Avg based on 40 Active Intermediate/Long Term Res.Tx 3.5 Programs