Reporting Period: July 2012 - June 2013 (Data as of Dec 16, 2013)

Provider Activity

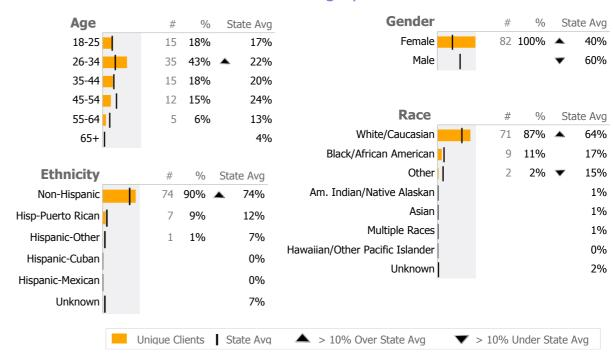
12 Month Trend	Measure	Actual	1 Yr Ago	Variance %	
√	Unique Clients	82	73	12%	•
	Admits	74	75	-1%	
\\\\\\\\\\\\\\\\\\\\\\\\\\\\\\\\\\\\\\	Discharges	75	75	0%	
\sim	Bed Days	4,177	3,856	8%	



Unique Clients by Level of Care

Program Type	Level of Care Type	#	%
Addiction			
	Residential Services	82	100.0%

Client Demographics



Survey Data Not Available

Supp Rec House Kimball 997201

Coram Deo

Addiction - Residential Services - Supported Recovery Houses

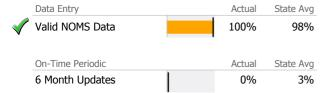
Connecticut Dept of Mental Health and Addiction Services Program Quality Dashboard

Reporting Period: July 2012 - June 2013 (Data as of Dec 16, 2013)

Program Activity

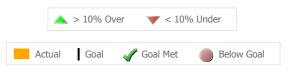
Measure	Actual	1 Yr Ago	Variance %
Unique Clients	44	44	0%
Admits	41	42	-2%
Discharges	39	42	-7%
Bed Davs	2,196	2,113	4%

Data Submission Quality



Data Submitted to DMHAS by Month

	Ju Dub			Oct	Nov	Dec	Jan	Feb	Mar	Apr	May	Jun	% Months Submitted
Admissions	i												100%
Discharges													100%
	1 or	more Rec	ords Sub	mitted to	DMHAS	5							



^{*} State Avg based on 38 Active Supported Recovery Houses Programs

Supp Rec House Walsh 997203

Coram Deo

Addiction - Residential Services - Supported Recovery Houses

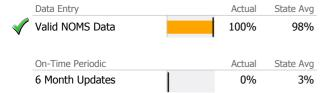
Connecticut Dept of Mental Health and Addiction Services Program Quality Dashboard

Reporting Period: July 2012 - June 2013 (Data as of Dec 16, 2013)

Program Activity

Measure	Actual	1 Yr Ago	Variance %	
Unique Clients	38	34	12%	•
Admits	33	33	0%	
Discharges	36	33	9%	
Bed Days	1,981	1,743	14%	•

Data Submission Quality



Data Submitted to DMHAS by Month

Date	u Ju	Jul	Aug	Sep	Oct	Nov	Dec	Jan	Feb	Mar	Apr	May	Jun	% Months Submitted
Admissions	5													100%
Discharges	5													83%
	1	or mo	re Record	ds Sub	mitted to	DMHAS	5							



^{*} State Avg based on 38 Active Supported Recovery Houses Programs