Connecticut Counseling Centers Inc.

Norwalk, CT

Connecticut Dept of Mental Health and Addiction Services
Provider Quality Dashboard

Reporting Period: July 2012 - June 2013 (Data as of Dec 16, 2013)

Provider Activity



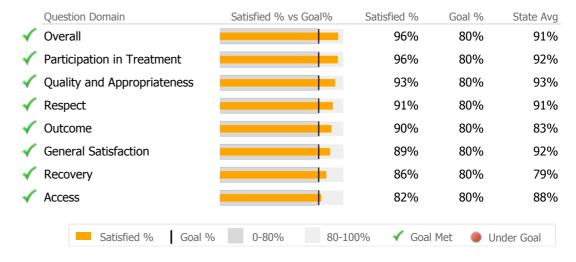


Unique Clients by Level of Care

Program Type	#	%	
Addiction			
Medica	tion Assisted Treatment	1.715	100.0%

Consumer Satisfaction Survey (Based

(Based on 426 FY12 Surveys)



Client Demographics


Age	#	%	State Avg	Gender	#	%	State Avg
18-25	216	13%	17%	Male	1,024	60%	60%
26-34	542	32%	22%	Female	687	40%	40%
35-44	379	22%	20%				
45-54	351	20%	24%				
55-64	205	12%	13%	Race	#	%	State Avg
65+	22	1%	4%	White/Caucasian	1,510	88%	4 64%
,				Black/African American	97	6%	▼ 17%
Ethnicity	#	%	State Avg	Other	95	6%	15%
Non-Hispanic	1,322	77%	74%	Am. Indian/Native Alaskan	4	0%	1%
Hisp-Puerto Rican	165	10%	12%	Asian	4	0%	1%
Unknown	159	9%	7%	Hawaiian/Other Pacific Islander	4	0%	0%
Hispanic-Other	67	4%	7%	Unknown	1	0%	2%
	- 1			Multiple Races			1%
Hispanic-Cuban	1	0%	0%				
Hispanic-Mexican	1	0%	0%				
	Jnique C	lionts	State Avg	▲ > 10% Over State Avg	> 10% \	Inder S	tate Ava

Reporting Period: July 2012 - June 2013 (Data as of Dec 16, 2013)

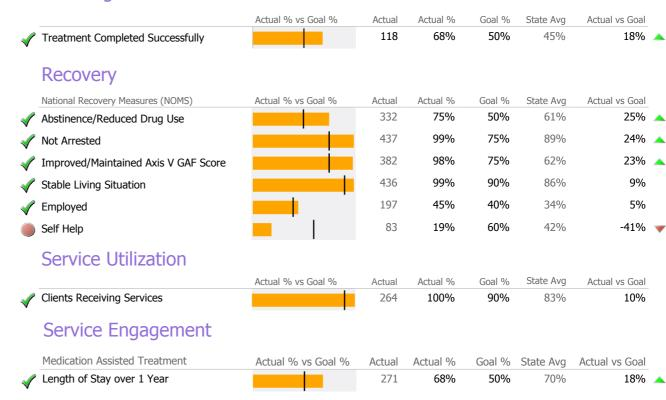
Program Activity

Measure	Actual	1 Yr Ago	Variance %	
Unique Clients	396	419	-5%	
Admits	160	184	-13%	•
Discharges	176	185	-5%	
Service Hours	5,699	5,182	10%	

Data Submission Quality

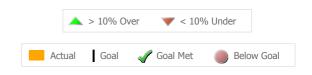


Discharge Outcomes



Data Submitted to DMHAS by Month

	Jul	Aug	Sep	Oct	Nov	Dec	Jan	Feb	Mar	Apr	May	Jun	% Months Submitted
Admissions													100%
Discharges													100%
Services													100%
	1 or m	ore Reco	rds Subr	nitted to	DMHAS								



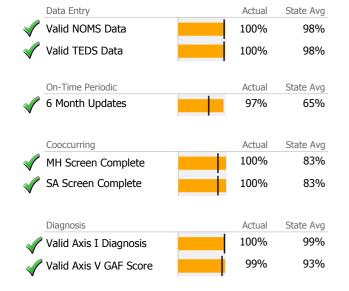
^{*} State Avg based on 26 Active Methadone Maintenance Programs

Reporting Period: July 2012 - June 2013 (Data as of Dec 16, 2013)

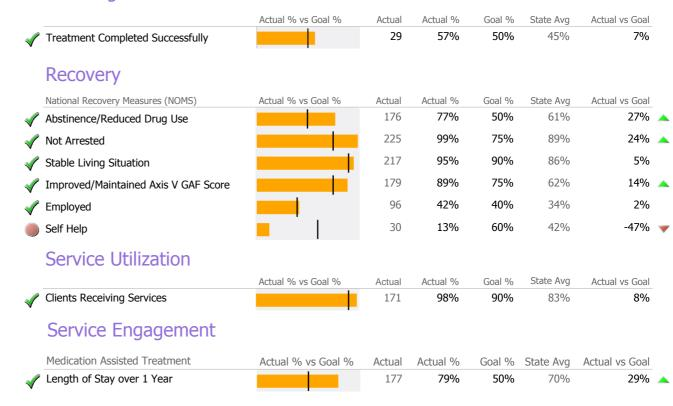
Program Activity

Measure	Actual	1 Yr Ago	Variance %	
Unique Clients	223	224	0%	
Admits	52	63	-17%	•
Discharges	53	59	-10%	
Service Hours	5,407	4,642	16%	•

Data Submission Quality

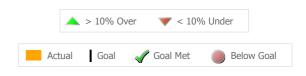


Discharge Outcomes



Data Submitted to DMHAS by Month

	Jul	Aug	Sep	Oct	Nov	Dec	Jan	Feb	Mar	Apr	May	Jun	% Months Submitted
Admissions													100%
Discharges													100%
Services													100%
	1 or mo	ore Reco	rds Subn	nitted to	DMHAS								



^{*} State Avg based on 26 Active Methadone Maintenance Programs

Waterbury MM 100447

Connecticut Counseling Centers Inc.

Addiction - Medication Assisted Treatment - Methadone Maintenance

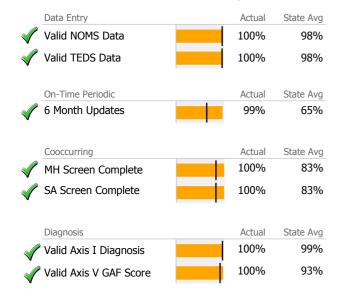
Connecticut Dept of Mental Health and Addiction Services Program Quality Dashboard

Reporting Period: July 2012 - June 2013 (Data as of Dec 16, 2013)

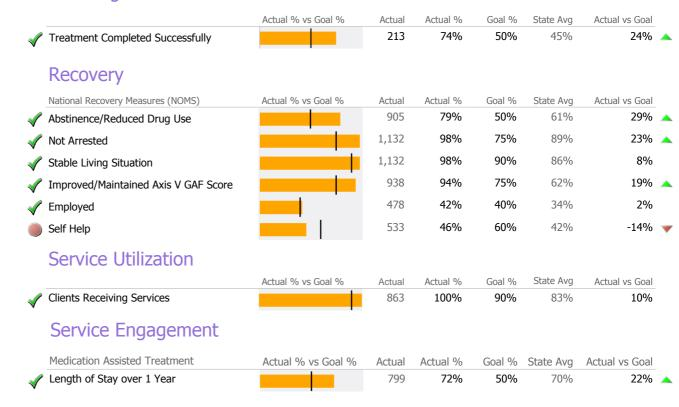
Program Activity

Measure	Actual	1 Yr Ago	Variance %	
Unique Clients	1,109	1,050	6%	
Admits	371	320	16%	•
Discharges	287	316	-9%	
Service Hours	13,937	12,092	15%	•

Data Submission Quality

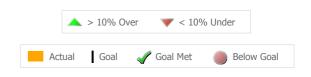


Discharge Outcomes



Data Submitted to DMHAS by Month

	Jul	Aug	Sep	Oct	Nov	Dec	Jan	Feb	Mar	Apr	May	Jun	% Months Submitted
Admissions													100%
Discharges													100%
Services													100%
	1 or mo	ore Reco	rds Subn	nitted to	DMHAS								



^{*} State Avg based on 26 Active Methadone Maintenance Programs