Advanced Behavioral Health

Middletown, CT

Connecticut Dept of Mental Health and Addiction Services
Provider Quality Dashboard

Reporting Period: July 2012 - June 2013 (Data as of Dec 16, 2013)

Provider Activity

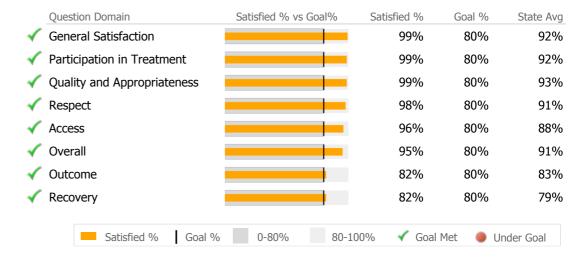




Unique Clients by Level of Care

| Program Type | Level of Care Type | # | % |
|--------------|--------------------|-------|-------|
| Addiction | | | |
| | Case Management | 1,861 | 78.5% |
| | Other | 531 | 22.4% |

Consumer Satisfaction Survey (Based on 149 FY12 Surveys)



Client Demographics

| Age | # | % | State Avg | Gender | # | % | State Avg | | |
|-------------------|-------|-----|-----------|---------------------------------|-------|-----|--------------|--|--|
| 18-25 | 326 | 14% | 17% | Male | 1,333 | 56% | 60% | | |
| 26-34 | 694 | 29% | 22% | Female | 1,039 | 44% | 40% | | |
| 35-44 | 608 | 26% | 20% | | | | | | |
| 45-54 | 605 | 26% | 24% | | | | | | |
| 55-64 | 139 | 6% | 13% | Race | # | % | State Avg | | |
| 65+ | | | 4% | White/Caucasian | 1,721 | 73% | 64% | | |
| , | | | | Black/African American | 437 | 18% | 17% | | |
| Ethnicity | # | % | State Avg | Other | 100 | 4% | ▼ 15% | | |
| Non-Hispanic | 1,972 | 83% | 74% | Unknown | 65 | 3% | 2% | | |
| Hispanic-Other | 246 | 10% | 7% | Multiple Races | 34 | 1% | 1% | | |
| Hisp-Puerto Rican | 75 | 3% | 12% | Am. Indian/Native Alaskan | 7 | 0% | 1% | | |
| Unknown | 74 | 3% | 7% | Asian | 7 | 0% | 1% | | |
| · · | | | | Hawaiian/Other Pacific Islander | 1 | 0% | 0% | | |
| Hispanic-Mexican | 4 | 0% | 0% | | | | | | |
| Hispanic-Cuban | 1 | 0% | 0% | | | | | | |
| Unique Clients | | | | | | | | | |

ERSC-SA CM780724

Advanced Behavioral Health

Addiction - Case Management - Standard Case Management

Connecticut Dept of Mental Health and Addiction Services Program Quality Dashboard

Reporting Period: July 2012 - June 2013 (Data as of Dec 16, 2013)

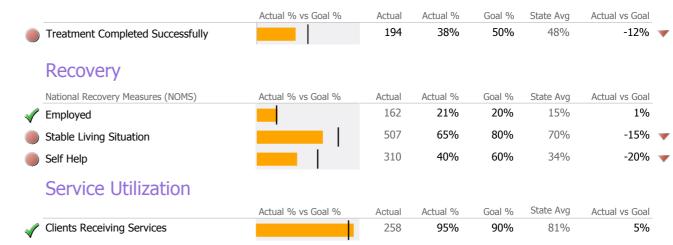
Program Activity

| Measure | Actual | 1 Yr Ago | Variance % |
|----------------|--------|----------|------------|
| Unique Clients | 755 | 773 | -2% |
| Admits | 528 | 540 | -2% |
| Discharges | 512 | 559 | -8% |
| Service Hours | 13,195 | 15,873 | -17% |

Data Submission Quality

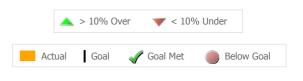
| Data Entry | Actual | State Avg |
|------------------|--------|-----------|
| Valid NOMS Data | 87% | 88% |
| On-Time Periodic | Actual | State Avg |
| 6 Month Updates | 92% | 34% |

Discharge Outcomes



Data Submitted to DMHAS by Month

| | Jul | Aug | Sep | Oct | Nov | Dec | Jan | Feb | Mar | Apr | May | Jun | % Months Submitted |
|------------|---------|----------|----------|-----------|-------|-----|-----|-----|-----|-----|-----|-----|--------------------|
| Admissions | | | | | | | | | | | | | 100% |
| Discharges | | | | | | | | | | | | | 100% |
| Services | | | | | | | | | | | | | 92% |
| | 1 or mo | ore Reco | rds Subn | nitted to | DMHAS | | | | | | | | |



^{*} State Avg based on 17 Active Standard Case Management Programs

GAInten.Case Mgmt780725

Advanced Behavioral Health

Addiction - Case Management - Intensive Case Management

Connecticut Dept of Mental Health and Addiction Services Program Quality Dashboard

Reporting Period: July 2012 - June 2013 (Data as of Dec 16, 2013)

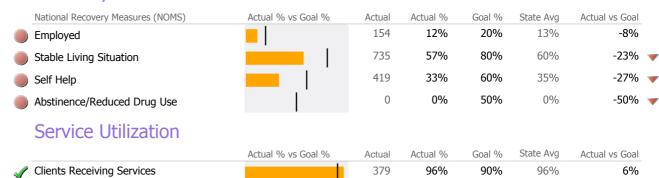
Program Activity

| Measure | Actual | 1 Yr Ago | Variance % |
|----------------|--------|----------|------------|
| Unique Clients | 1,150 | 1,130 | 2% |
| Admits | 878 | 860 | 2% |
| Discharges | 888 | 873 | 2% |
| Service Hours | 28,280 | 39,179 | -28% 🔻 |

Data Submission Quality

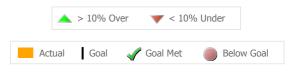


Recovery



Data Submitted to DMHAS by Month

| | J | ul Aug | Sep | Oct | Nov | Dec | Jan | Feb | Mar | Apr | May | Jun | % Months Submitted |
|-----------|------|-----------|----------|-----------|-------|-----|-----|-----|-----|-----|-----|-----|--------------------|
| Admission | s | | | | | | | | | | | | 100% |
| Discharge | S | | | | | | | | | | | | 100% |
| Services | | | | | | | | | | | | | 92% |
| | 1 or | more Reco | rds Subr | mitted to | DMHAS | | | | | | | | |



^{*} State Avg based on 1 Active Intensive Case Management Programs

Womens Recovery Spec 780733

Advanced Behavioral Health

Addiction - Other - Conversion

Connecticut Dept of Mental Health and Addiction Services Program Quality Dashboard

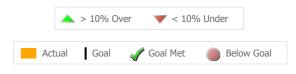
Reporting Period: July 2012 - June 2013 (Data as of Dec 16, 2013)

Program Activity

| Measure | Actual | 1 Yr Ago | Variance % | |
|----------------|--------|----------|------------|---|
| Unique Clients | 531 | 404 | 31% | • |
| Admits | 194 | 189 | 3% | |
| Discharges | 54 | 74 | -27% | • |

Data Submitted to DMHAS by Month

| Data | Jul | Aug | Sep | Oct | Nov | Dec | Jan | Feb | Mar | Apr | May | Jun | % Months Submitted |
|------------|---------|-----------|--------|-----------|-------|-----|-----|-----|-----|-----|-----|-----|--------------------|
| Admissions | | | | | | | | | | | | | 100% |
| Discharges | | | | | | | | | | | | | 92% |
| | 1 or mo | re Record | ds Sub | mitted to | DMHA: | S | | | | | | | |



^{*} State Avg based on 3 Active Conversion Programs