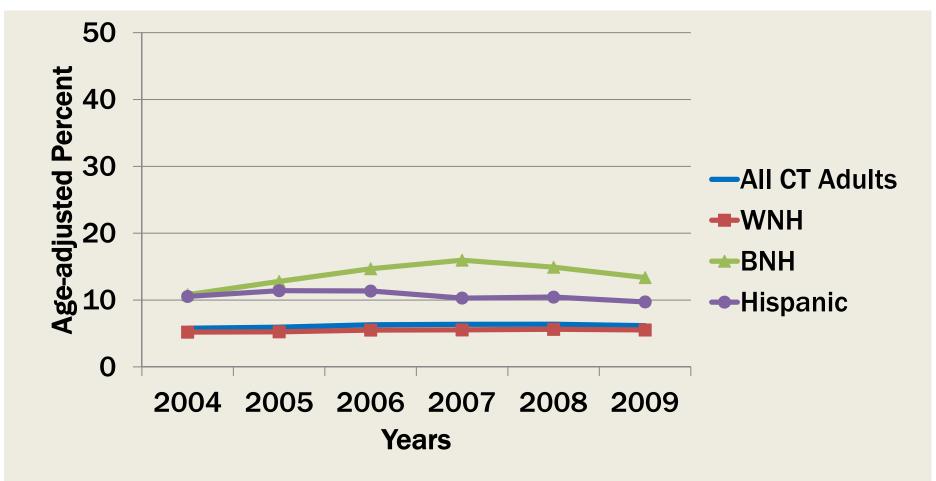
DIABETES AND OBESITY, CONNECTICUT

November 8, 2011

Stephanie Poulin, MPH, MT (ASCP)
Connecticut Department of Public Health
Diabetes Prevention and Control Program
Heart Disease and Stroke Prevention Program
Email: stephanie.poulin@ct.gov
Phone: (860) 509-8252
www.ct.gov/dph/diabetesdata

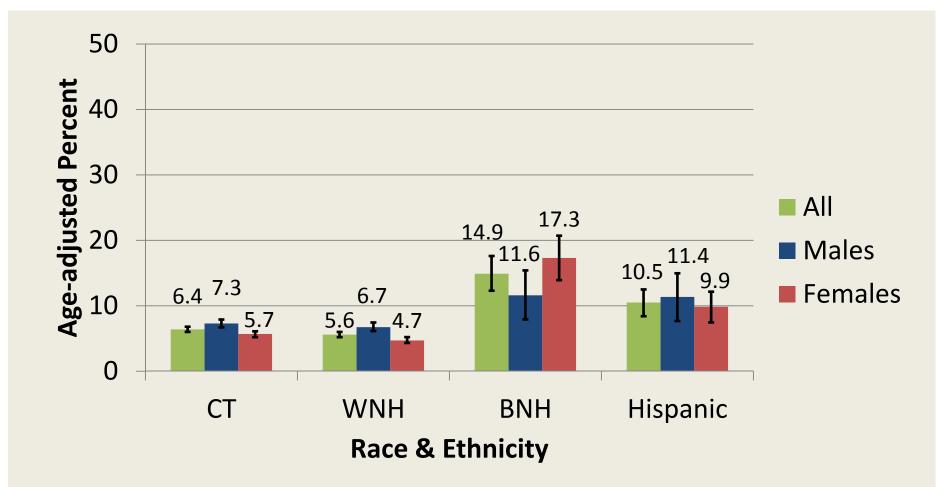
This presentation was created for the Turn the Curve Session on Health: Diabetes and Obesity Tuesday, November 8, 2011 Legislative Office Building, Hartford, CT Sponsored by the Latino and Puerto Rican Affairs Commission (LPRAC)

AGE-ADJUSTED PERCENTAGE OF CONNECTICUT ADULTS (18+) WITH DIAGNOSED DIABETES BY RACE AND ETHNICITY, 2004-2009



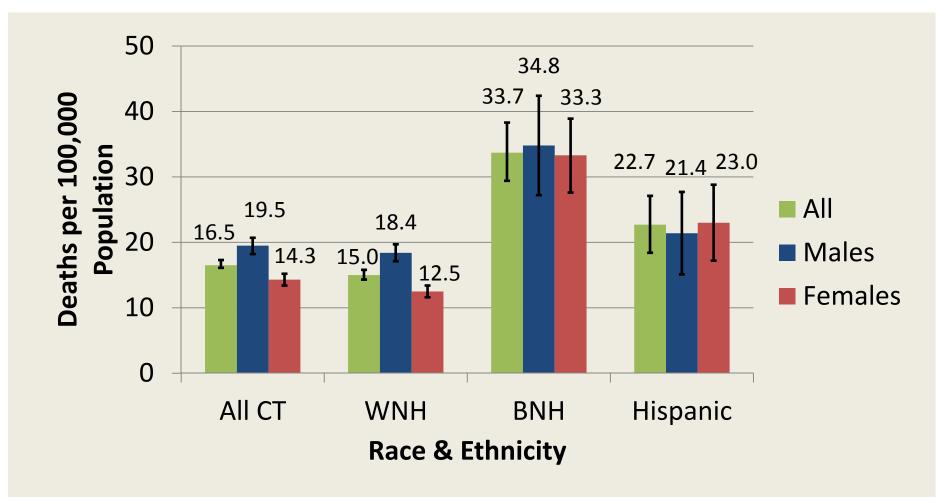
Source: CT DPH. Behavioral Risk Factor Surveillance System (BRFSS). 2011 WNH = White, non-Hispanic; BNH = Black, non-Hispanic

AGE-ADJUSTED PERCENTAGE OF CONNECTICUT ADULTS (18+) WITH DIAGNOSED DIABETES BY RACE, ETHNICITY, & GENDER, 2007-2009



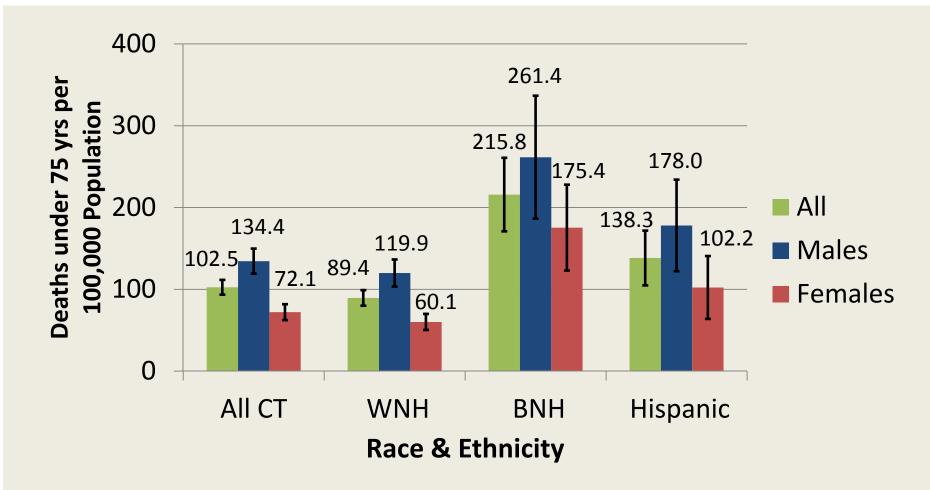
Source: CT DPH. Behavioral Risk Factor Surveillance System (BRFSS). 2011

AGE-ADJUSTED DIABETES MORTALITY RATES BY RACE, ETHNICITY, & GENDER, CONNECTICUT, 2006-2008



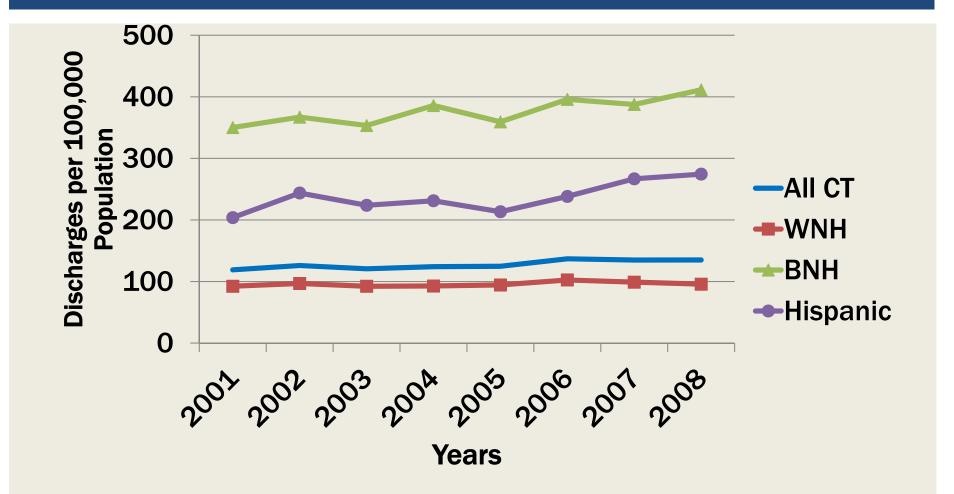
Source: CT DPH. Vital Records Mortality Files. 2011

AGE-ADJUSTED PREMATURE MORTALITY RATES FOR DIABETES BY RACE, ETHNICITY, & GENDER, CONNECTICUT, 2006-2008



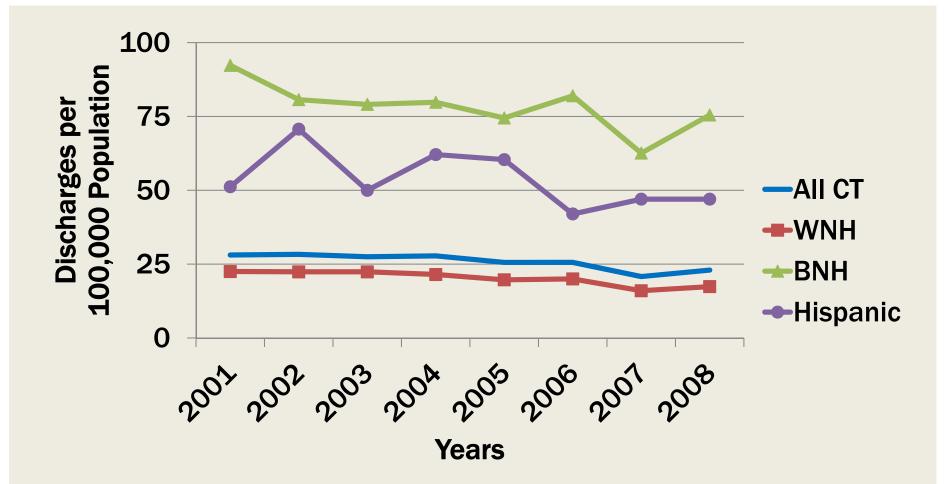
Source: CT DPH. Vital Records Mortality Files. 2011

AGE-ADJUSTED RATES OF HOSPITAL DISCHARGES DUE TO DIABETES AMONG CONNECTICUT RESIDENTS BY RACE AND ETHNICITY, 2001-2008



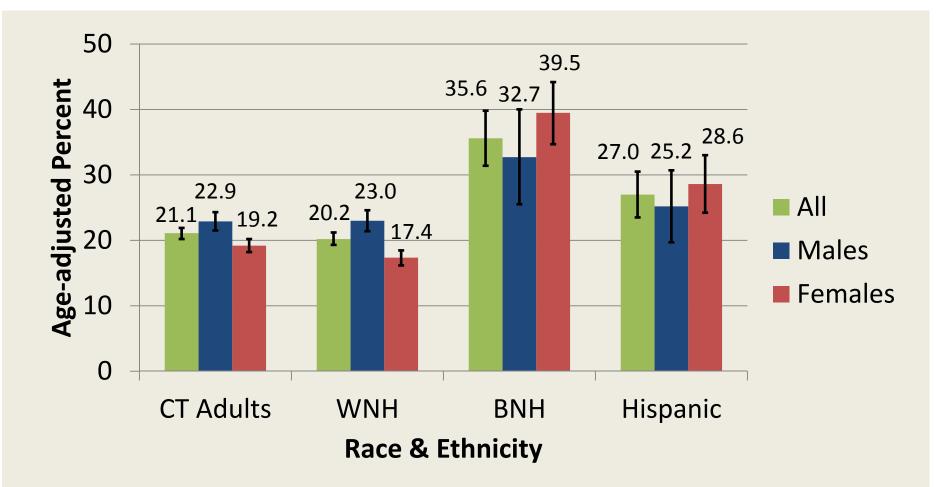
Source: CT DPH. CT Hospital Discharge Abstract and Billing Data Base. 2011

AGE-ADJUSTED RATES OF HOSPITAL DISCHARGES DUE TO DIABETES-RELATED LOWER EXTREMITY AMPUTATION AMONG CONNECTICUT RESIDENTS BY RACE AND ETHNICITY, 2001-2008



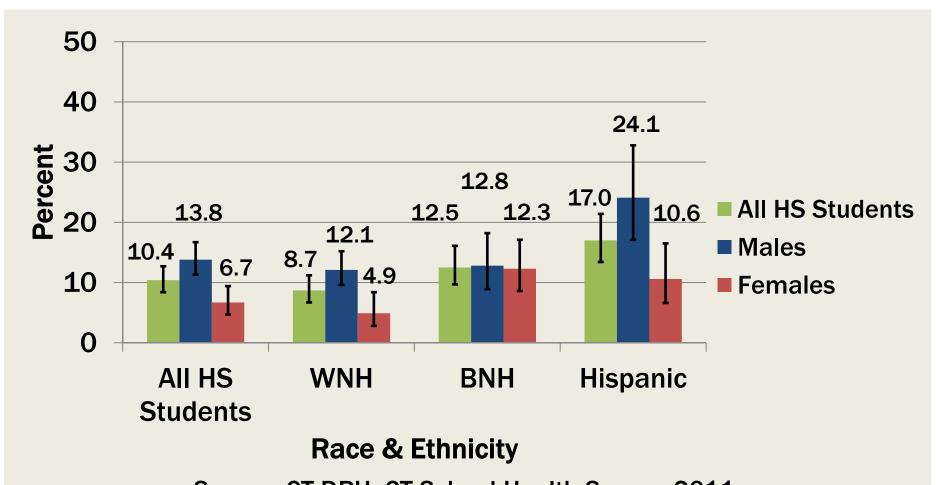
Source: CT DPH. CT Hospital Discharge Abstract and Billing Data Base. 2011

AGE-ADJUSTED PERCENTAGE OF CONNECTICUT ADULTS (18+) WHO ARE OBESE (BMI≥30) BY RACE, ETHNICITY, & GENDER, 2007-2009



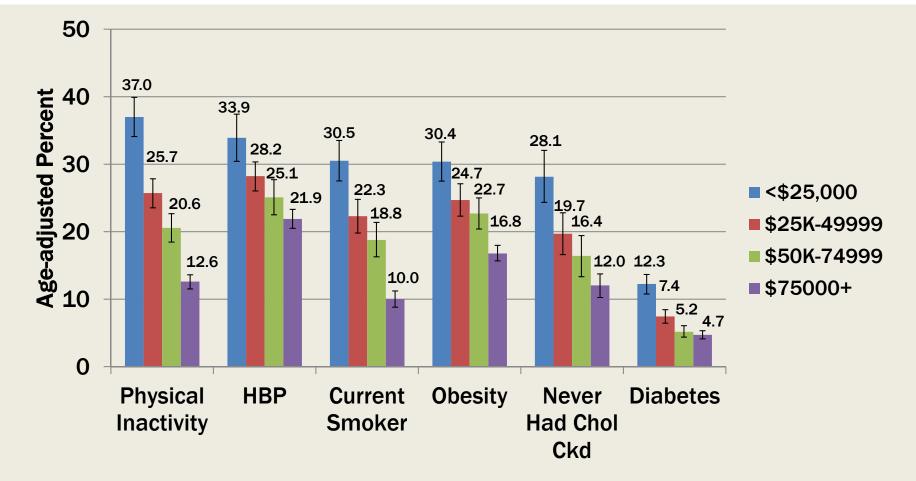
Source: CT DPH. Behavioral Risk Factor Surveillance System (BRFSS). 2011

PERCENTAGE OF HIGH SCHOOL STUDENTS WHO ARE OBESE (≥95TH PERCENTILE FOR BMI) BY RACE, ETHNICITY, & GENDER, CONNECTICUT, 2009



Source: CT DPH. CT School Health Survey. 2011 HS = High School

AGE-ADJUSTED PREVALENCE OF MODIFIABLE RISK FACTORS FOR CHRONIC DISEASES AMONG CT ADULTS BY ANNUAL HOUSEHOLD INCOME, 2007-2009



Source: CT DPH. Behavioral Risk Factor Surveillance System (BRFSS). 2011 HBP = High blood pressure; Chol Ckd = Cholesterol checked

CONCLUSION

- Compared with White residents, Black and Hispanic residents have....
 - higher prevalence rates of diagnosed diabetes
 - higher rates of mortality and premature mortality due to diabetes
 - higher rates of hospitalization due to diabetes and diabetes-related lower-extremity amputations
 - higher rates of obesity
- Note: Black and Hispanic adults in CT are significantly less likely than White adults to have health insurance, and thus less access to preventive health care services.

WEBSITES

Connecticut Diabetes Prevention and Control Program

http://www.ct.gov/dph/diabetes www.ct.gov/dph/diabetes

BRFSS

www.cdc.gov/brfss

■ Mortality Statistics

www.ct.gov/dph/deathdata

WEBSITES (CONTINUED)

- Hospitalization Statistics
 www.ct.gov/dph/hospitaldischargedata
- Connecticut School Health Survey www.ct.gov/dph/cshs
- Youth Risk Behavior Surveillance System www.cdc.gov/yrbs
- Health Disparities in Connecticut www.ct.gov/dph/healthdisparitiesdata www.ct.gov/dph/cthealthdisparitiesproject