HEALTHCARE INFECTIONS **PROGRESS**

2018 HAI REPORT

ST FRANCIS HOSPITAL AND MEDICAL CENTER

Healthcare-associated infections (HAIs) are infections patients can get while receiving medical care. Facilities' performance in HAI control is shown by comparing them to other facilities of the same type both in the state and the national baseline. To do this, two main figures are presented: the number of observed infections, and the number of "predicted infections", which is calculated by the CDC based on numbers of infections in facilities of similar size, patients, etc. Using these two numbers, we can find out how a given facility is performing.

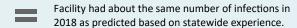


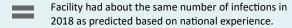
This report is based on 2018 data.

CLABSIs

CENTRAL LINE-ASSOCIATED BLOODSTREAM INFECTIONS

When a tube is placed in a large vein and not put in correctly or kept clean, it can become a way for germs to enter the body and cause deadly infections in the blood.





CAUTIS

CATHETER-ASSOCIATED URINARY TRACT INFECTIONS

When a urinary catheter is not put in correctly, not kept clean, or left in a patient for too long, germs can travel through the catheter and infect the bladder and kidneys.

Facility had about the same number of infections in 2018 as predicted based on statewide experience.

Facility had about the same number of infections in 2018 as predicted based on national experience.

MRSA Bacteremia

LABORATORY IDENTIFIED HOSPITAL-ONSET BLOODSTREAM INFECTIONS

Methicillin-resistant Staphylococcus aureus (MRSA) is bacterium usually spread by contaminated hands. In a healthcare setting, such as a hospital, MRSA can cause serious bloodstream infections.

Facility had about the same number of infections in 2018 as predicted based on statewide experience.

Facility had about the same number of infections in 2018 as predicted based on national experience.

SSIs

SURGICAL SITE INFECTIONS

When germs get into an area where surgery is or was performed, patients can get a surgical site infection. Sometimes these infections involve only the skin. Other SSIs can involve tissues under the skin, organs, or implanted material.

SSI: Abdominal Hysterectomy

Facility had about the same number of infections in 2018 as predicted based on statewide experience.

Facility had about the same number of infections in 2018 as predicted based on national experience.

SSI: Colon Surgery

Facility had about the same number of infections in 2018 as predicted based on statewide experience.

Facility had about the same number of infections in 2018 as predicted based on national experience.


C. difficile Infections

LABORATORY IDENTIFIED HOSPITAL-ONSET C. DIFFICILE INFECTIONS

When a person takes antibiotics, good bacteria that protect against infection are damaged for up to months. During this time, patients can get sick from Clostridium difficile, bacteria that cause potentially deadly diarrhea, which can be spread in healthcare settings.

> Facility had about the same number of infections in 2018 as predicted based on statewide experience.

> > Facility had fewer infections (better) in 2018 than predicted based on national experience.





HEALTHCARE ASSOCIATED INFECTIONS PROGRESS

2018 HAI REPORT

ST FRANCIS HOSPITAL AND MEDICAL CENTER

LEGEND



Fewer infections (better) in 2018 than predicted based on statewide or national experience



More infections (worse) in 2018 than predicted based on statewide or national experience



About the same number of infections in 2018 as predicted based on statewide or national experience



When the number of predicted infections is less than 1, no conclusion can be made



HAI type	Unit type		Predicted infections	How does this facility compare?	
				State (2018)	National baseline
	Adult ICUs	4	7.69	=	=
CLABSI	Neonatal ICUs	2	Less than 1.00		
	Adult Wards	2	5.67	=	=
SALITI	Adult ICUs	12	9.89	=	=
CAUTI	Adult Wards	7	7.22	=	=
Colon procedures SSI		5	8.03	=	=
Abdominal hysterectomy SSI		4	2.64	=	=
MRSA events		5	8.39	=	=
CDI events		75	103.12	=	*

FACILITY PROFILE

Number of staffed beds	mber of staffed beds Full time infection preventionists (40hr/wk)		CDC AMS Core elements fulfillment (max 7)
465	4.5	103	7