

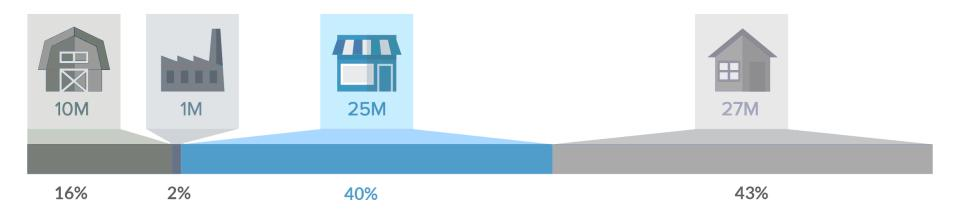
40%

\$218 BILLION **1.3%** OF U.S. GDP

MARKET

FOOD WASTED BY WEIGHT - 63 MILLION TONS

Waste occurs throughout the supply chain, with nearly 85% occurring downstream at consumer-facing businesses and homes.





Food Recovery Hierarchy

Environmental Protection Agency

SOURCE REDUCTION FEED HUNGRY PEOPLE Preferred Solutions **FEED ANIMALS INDUSTRIAL USES COMPOSTING** LANDFILL

REDUCE THE VOLUME OF SURPLUS FOOD GENERATED



Preferred Solutions

Food Recovery Hierarchy

Environmental Protection Agency

SOURCE REDUCTION

FEED HUNGRY PEOPLE

FEED ANIMALS

INDUSTRIAL USES

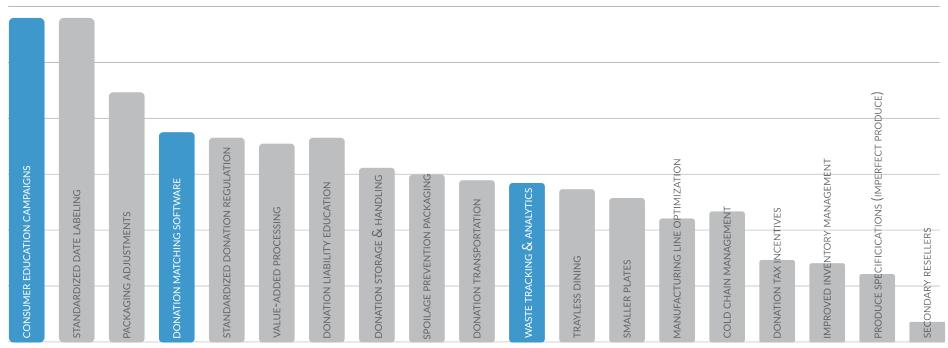
COMPOSTING

LANDFILL

DONATE ANY REMAINING SURPLUS FOOD TO THE COMMUNITY

Financial Benefit to **Society**

5000 ECONOMIC VALUE PER TON DIVERTED

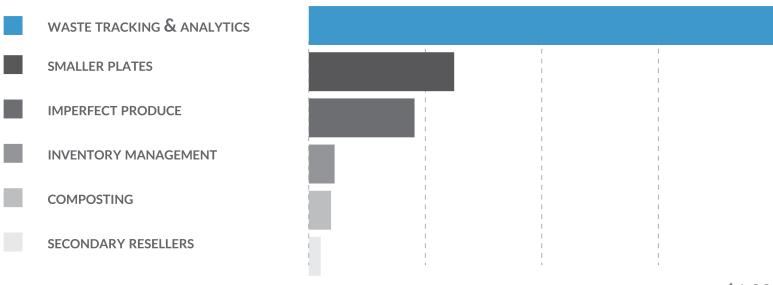


source: ReFed.com

WASTE TRACKING & ANALYTICS

has a higher business profit potential than:





\$1,000 M









6.5 LBS



PRE-CONSUMER-TRACKING







TRACK

REVIEW

REDUCE





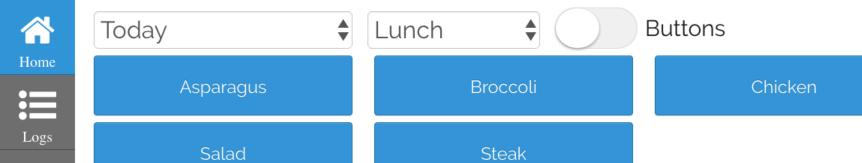


TRACK

REVIEW

REDUCE





Logout









SUBMISSION SUCCESSFUL







TRACK

REVIEW

REDUCE

















DISPOSAL

DONATION

COMPOST













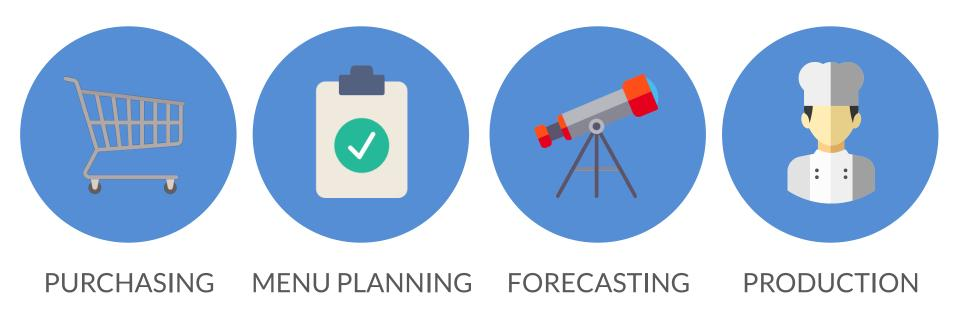




TRACK

REVIEW

REDUCE















IMPACT

ENVIRONMENTAL





500K GAL. WATER REDUCED 30 TONS GHG EMISSIONS



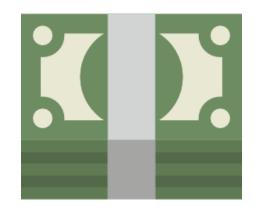
50% IN FOOD WASTE VOLUME REDUCTIONS

SOCIAL



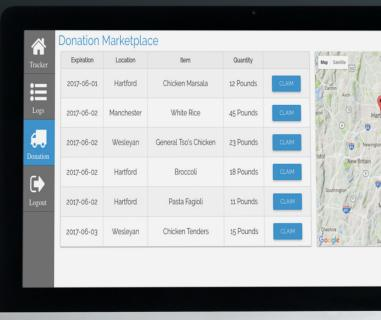
30% INCREASED FOOD DONATIONS

FINANCIAL



\$60K SAVINGS PER ACCOUNT/YR







RI PROJECT "PHOOD UNIVERSITY"



Roger Williams University

















PUBLIC SCHOOL INITIATIVE

- COST SAVINGS
- STUDENT AWARENESS OF A GLOBAL ISSUE



#