

RACIAL JUSTICE

The Connecticut Journey:
A Conversation About the Work

CT Department of Children + Families

May 24, 2016







Who We Are:

Statewide Racial Justice Workgroup (SRJW) Leadership

Everything We Do is Purposeful

















SRJW REPRESENTATION: Broad and Deep

BROAD

 Represent all regions, facilities, and Central Office divisions at DCF

DEEP

 Various levels of staff, ranging from leadership to office administrators

Roles are the same:

- Statewide leaders who identify statewide areas of need and opportunity, make specific recommendations, and implement concrete changes
- Serve on one SRJW Subcommittee
- Meet and report bi-monthly







The Foundation for Our Success

Implementation Science at it Best

Implementation Drivers Performance Assessment (fidelity) Systems Coaching Intervention Facilitative Training Administration Integrated & Compensatory **Decision Support** Selection Data System **Leadership Drivers**

Adaptive

Technical



The Impetus for This Work (The Backstory)





National BSCPublic allegations of racism

- 2010
- People's Institute
- External partners





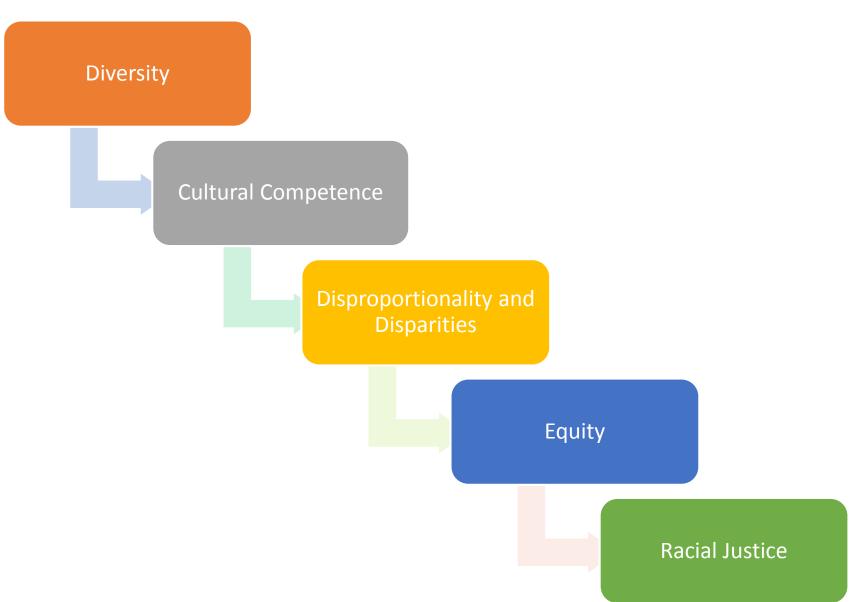


Path to Becoming a Racial Justice Organization

- Racial equity could never be attained if we did not address unintended bias
- Serious journey to study the impacts of race and racism in our work, with a goal to cultivate and sustain an environment in which employees, families and all of our partners could feel safe to discuss the impacts of racism, power and privilege on agency practice and their personal lives
- By focusing on and addressing racial inequities as an essential part of our mission, we are making tangible progress



Key Decision on Language









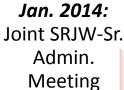
THE CURRENT STORY: Racial Justice Work at DCF

2012:

DCF Racial Justice Statement Issued

July 2013:

Statewide Racial Justice Workgroup Created













June 2013: Racial Justice Cross-Cutting Theme Added Nov. 2013: SRJW Subcommittees Created



The Current Story, continued: Racial Justice Work at DCF

Aug. 2014:
Expanded

Leadership Team
Presentation

June 2015: SRJW invites external stake-holders/

partners to the work







2015: DCF Operational Strategy

Performance Expectation 3

Achieve Racial Justice Across the DCF System





Clear Declaration / Sponsorship from Leadership

Funding / Money

Dedicated Time


QA/CQI + Data Infrastructure



CT SRJW

OUR TOOLBOX





Safe spaces

Overall good practices

Race-specific

practices

Provocative and intentional dialogues and activities







SRJW Statewide Subcommittees: Work in 4 Areas

Policy & Practice

- Analysis of DCF procedures, practices & decision points that reflect disparate outcomes
- Data interpreted & shared broadly

Workforce Development

Recruitment (Univ. partnerships, Hiring practices
 & discipline disparities /retention)

Contracts and Procurement

 Ongoing dialogue w/ internal teams ie SARA related to contracts & services to ensure they reflect the cultural and linguistic needs of our communities

Community

 Mandated Reporter trainer preparedness, foster parent strategies, community relations, courts, RACs, education, law enforcement etc...



Practice Level

- Agency work
- Performance expectations
- Operational strategies
- RBA / Outcomes

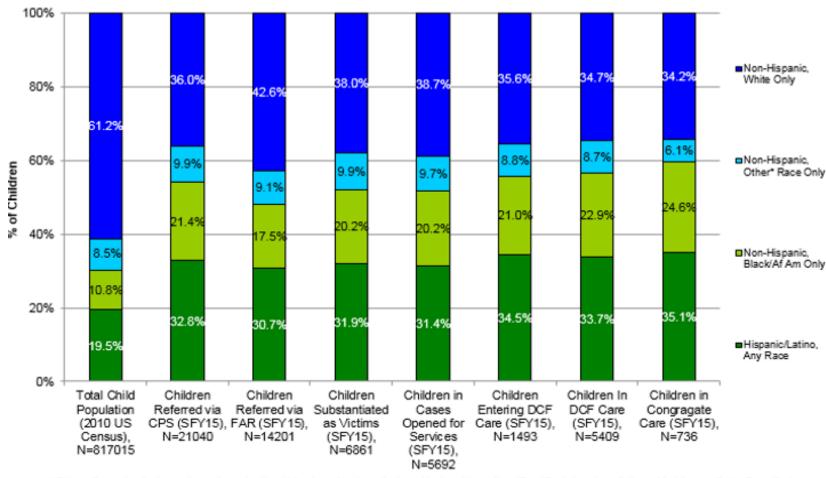


WHO IS BETTER OFF?



EMBRACING DATA





*Other Race includes: American Indian/Alaskan Native, Asian, Native Hawaiian/Pacific Islander, Other, Multi-Racial, and Missing/Unknown/UTD Data Run Date: Statewide: 9/10/15







USING DATA: JJ

CIP with JJ as Episode Type

Congregate Care Count of Episode Type - 06.01.2015							
			Grand				
Race/Ethnicity	#	%	Total				
Hispanic, ANY RACE	33	29%) 1332				
Non-Hispanic - NULL	2	2%	2				
Non-Hispanic, AMERICAN INDIAN OR ALASKAN NATIVE		0%	8				
Non-Hispanic, ASIAN	1	1%	19				
Non-Hispanic, BLACK/AFRICAN AMERICAN	55	48%) 1026				
Non-Hispanic, MULTI-RACE	4	3%	317				
Non-Hispanic, NATIVE HAWAIIAN/OTHER PACIFIC ISLANDER		0%	3				
Non-Hispanic, UNKNOWN	3	3%	11				
Non-Hispanic, WHITE	17(15%	1311				
Grand Total	115	100%	4029				



USING DATA: ARRESTS

Race	₩	Youth Arrested	% Arrested
Asian		4	0.48%
Bi-Racial		47	5.68%
Black/African American		342	41.35%
Caucasian		175	21.16%
Hispanic		252	30.47%
Native American India	tive American Indian		0.24%
Other		4	0.48%
Unknown		1	0.12%
Grand Total		827	100.00%







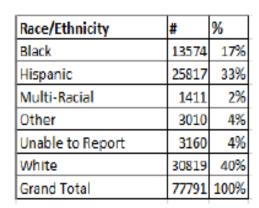
USING DATA:VS

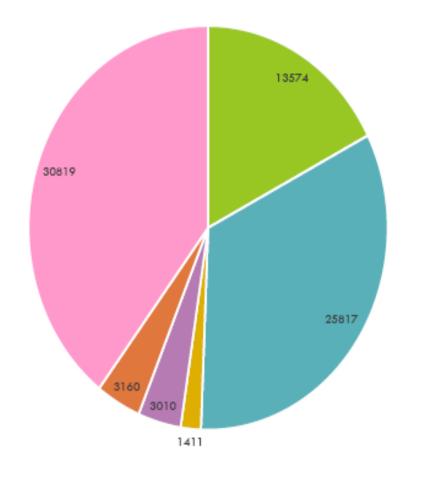
CY14 Unique Children Receiving DCF Voluntary Services								
Row Labels	Female	Male	Unknown	Grand Total				
#								
Hispanic, ANY RACE	65	108		173				
Non-Hispanic, OTHER	60	59	3	122				
Non-Hispanic, BLACK	30	55		85				
Non-Hispanic, WHITE	204	305	3	512				
% of Row								
Hispanic, ANY RACE	37.6%	62.4%	0.0%	100.0%				
Non-Hispanic, OTHER	49.2%	48.4%	2.5%	100.0%				
Non-Hispanic, BLACK	35.3%	64.7%	0.0%	100.0%				
Non-Hispanic, WHITE	39.8%	59.6%	0.6%	100.0%				
% of Col								
Hispanic, ANY RACE	18.1%	20.5%	0.0%	19.4%				
Non-Hispanic, OTHER	16.7%	11.2%	50.0%	13.7%				
Non-Hispanic, BLACK	8.4%	10.4%	0.0%	9.5%				
Non-Hispanic, WHITE	56.8%	57.9%	50.0%	57.4%				
Total #	359	527	6	892				
Total % of Row	40.2%	59.1%	0.7%	100.0%				
Total % of Col	100.0%	100.0%	100.0%	100.0%				



USING DATA: Services

Open Episodes by Race



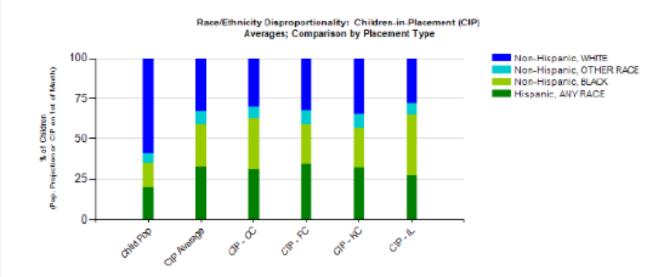


- Black
- Hispanic
- Multi-Racial
- Other
- Unable to Report
- White

CTSRJW



USING DATA: CIP



		His panic, ANY RACE		Non-Hispanic. BLACK		Non-Hispanic. OTHER RACE		Non-His panic. WHITE		Grand Total	
Month /Year	#	%	#	%	#	%	#	%	#	%	
Child Pop	154,258	19.9%	114,422	14.8%	46,298	6.0%	458,582	59.3%	773,559	100%	
CIP Average	1,324	32.9%	1,039	25.8%	346	8.6%	1,318	32.7%	4,027	100%	
OP-CC	206	31.2%	206	31.2%	48	7.3%	201	30.4%	661	100%	
CIP-FC	619	34,4%	433	24.1%	160	89%	586	32.5%	1.798	100%	
C∞-KC	459	32.3%	34.4	24.2%	128	9.0%	489	34.4%	1,420	100%	
OP- L	40	27.0%	56	37.8%	10	6.8%	42	28.4%	1 48	100%	

Af. American children placed with kin at lower level than Hispanic or White children

Averages are based on CIP on the 1st of the month from:

Starting Nonth: June - 14 Ending Month: June - 15

Legend: CIP - Children-In-Placement, CC - Congregate Care, FC - Roster Care, KC - Klinchip (Relative or Special Study) Care, L - Independent Living



SUSTAINING THE WORK+VISION

Not another initiative or project but truly woven into the fabric of everything we do