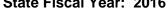
# **State of Connecticut Department of Children and Families**

Town Pages
Number of Accepted Reports and Allegations to DCF
State Fiscal Year: 2016





Glossary	
Accepted Reports	Represents all Reports called in to the Child Abuse and Neglect Hotline containing allegations that meet the operational definition of abuse and/or neglect. A Report contains one or more children as alleged victims of abuse and/or neglect.
Substantiated Reports	Represents all Accepted Reports where the Investigation resulted in a finding of reasonable cause to believe that neglect and/or abuse has occurred.
Total Allegations	Represents all individual Allegations of Abuse and/or Neglect contained in an <b>Accepted Report</b> . Each alleged child victim can have one or more associated allegations.
Substantiated Allegations	Represents all individual Allegations of Abuse and/or Neglect contained in an Accepted Report where the Investigation resulted in a finding of reasonable cause to believe that neglect and/or abuse has occurred.
Children Substantiated as Abused/Neglect/Uncared For	Represents the number of <b>unique</b> (unduplicated) children that were the victim of substantiated Abuse and/or Neglect during the State Fiscal Year.

**Note:** For confidentiality reasons, data for towns with 10 or less Children Substantiated as Abuse/Neglect/Uncared For will not be reported as an individual town. However, data on the Statewide page does reflect the data for these towns in the totals.

**Note:** Town **OTHER** represents towns in the database that do not correspond with any official Connecticut town names. This anomaly is a result of incorrect data entry or other technical factors.

State Fiscal Year: 2016

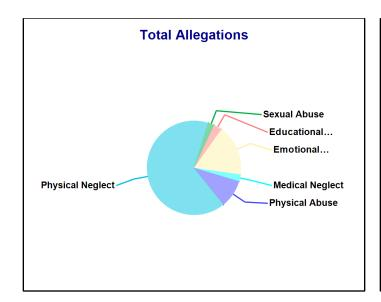
## **Number of Accepted Reports and allegations to DCF**

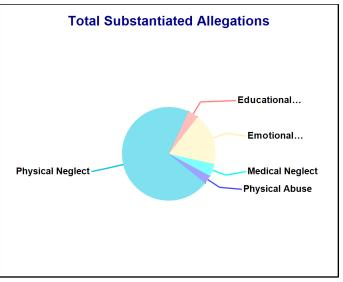
Town: Ansonia

Accepted Reports: 267 Substantiated Reports: 66 Substantiation Rate: 25 %

Allegations	Total	Substantiated	Substantiation Rate
Physical Abuse	61	<=10	0 - 10 %
Educational Neglect	18	<=10	20 - 30 %
Emotional Neglect	111	25	23 %
High Risk Newborn	-	-	-
Medical Neglect	15	<=10	30 - 40 %
At Risk	-	-	-
Physical Neglect	417	99	24 %
Sexual Abuse	13	-	-
Total Allegations	652	140	21 %

Children Substantiated as Abuse/Neglect/Uncared for: 85





State Fiscal Year: 2016

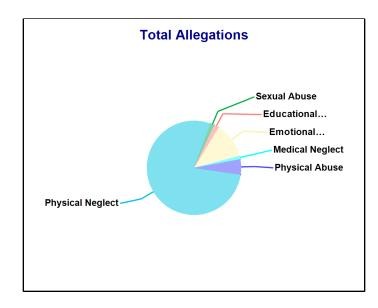
## **Number of Accepted Reports and allegations to DCF**

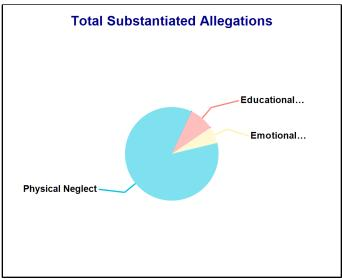
Town: Baltic

Accepted Reports: 63 Substantiated Reports: 9 Substantiation Rate: 14 %

Allegations	Total	Substantiated	Substantiation Rate
Physical Abuse	<=10	-	0 - 10 %
Educational Neglect	<=10	<=10	90 - 100 %
Emotional Neglect	21	<=10	0 - 10 %
High Risk Newborn	-	-	-
Medical Neglect	<=10	-	0 - 10 %
At Risk	-	-	-
Physical Neglect	135	30	22 %
Sexual Abuse	<=10	-	0 - 10 %
Total Allegations	178	35	20 %

Children Substantiated as Abuse/Neglect/Uncared for: 22





State Fiscal Year: 2016

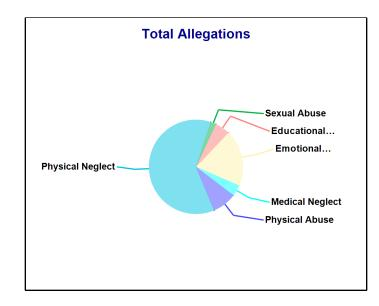
## **Number of Accepted Reports and allegations to DCF**

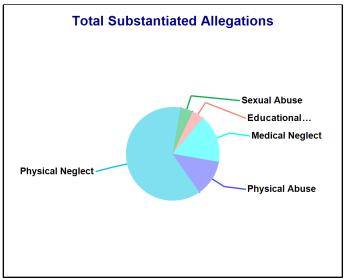
Town: Berlin

Accepted Reports: 66 Substantiated Reports: 13 Substantiation Rate: 20 %

Allegations	Total	Substantiated	Substantiation Rate
Physical Abuse	13	<=10	20 - 30 %
Educational Neglect	<=10	<=10	10 - 20 %
Emotional Neglect	30	-	-
High Risk Newborn	-	-	-
Medical Neglect	<=10	<=10	60 - 70 %
At Risk	-	-	-
Physical Neglect	95	15	16 %
Sexual Abuse	<=10	<=10	30 - 40 %
Total Allegations	157	24	15 %

Children Substantiated as Abuse/Neglect/Uncared for: 18





State Fiscal Year: 2016

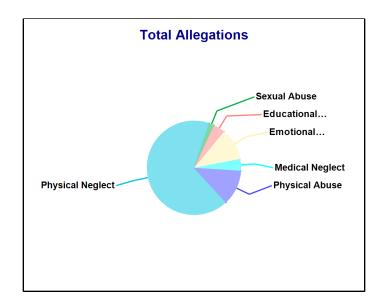
**Number of Accepted Reports and allegations to DCF** 

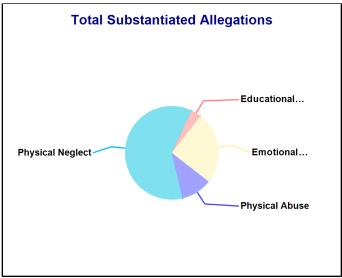
Town: Bethel

Accepted Reports: 78 Substantiated Reports: 13 Substantiation Rate: 17 %

Allegations	Total	Substantiated	Substantiation Rate
Physical Abuse	21	<=10	10 - 20 %
Educational Neglect	<=10	<=10	10 - 20 %
Emotional Neglect	19	<=10	30 - 40 %
High Risk Newborn	-	-	-
Medical Neglect	<=10	-	0 - 10 %
At Risk	-	-	-
Physical Neglect	116	17	15 %
Sexual Abuse	<=10	-	0 - 10 %
Total Allegations	177	28	16 %

Children Substantiated as Abuse/Neglect/Uncared for: 14





State Fiscal Year: 2016

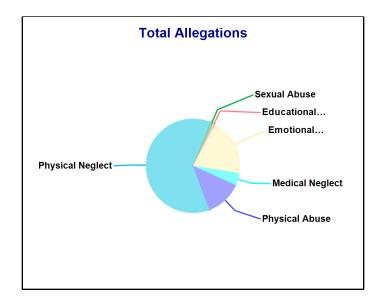
**Number of Accepted Reports and allegations to DCF** 

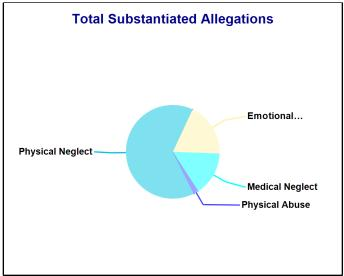
Town: Bloomfield

Accepted Reports: 156 Substantiated Reports: 14 Substantiation Rate: 9 %

Allegations	Total	Substantiated	Substantiation Rate
Physical Abuse	47	<=10	0 - 10 %
Educational Neglect	<=10	-	0 - 10 %
Emotional Neglect	74	11	15 %
High Risk Newborn	-	-	-
Medical Neglect	16	<=10	50 - 60 %
At Risk	-	-	-
Physical Neglect	232	38	16 %
Sexual Abuse	<=10	-	0 - 10 %
Total Allegations	382	62	16 %

Children Substantiated as Abuse/Neglect/Uncared for: 22





State Fiscal Year: 2016

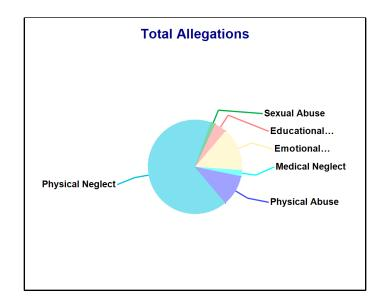
**Number of Accepted Reports and allegations to DCF** 

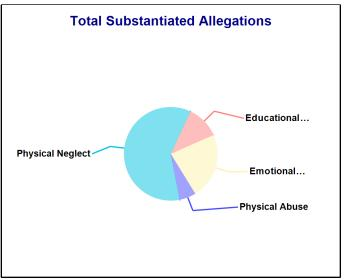
Town: Branford

Accepted Reports: 137 Substantiated Reports: 19 Substantiation Rate: 14 %

Allegations	Total	Substantiated	Substantiation Rate
Physical Abuse	30	<=10	0 - 10 %
Educational Neglect	12	<=10	30 - 40 %
Emotional Neglect	42	<=10	10 - 20 %
High Risk Newborn	-	-	-
Medical Neglect	<=10	-	0 - 10 %
At Risk	-	-	-
Physical Neglect	188	21	11 %
Sexual Abuse	<=10	-	0 - 10 %
Total Allegations	294	35	12 %

Children Substantiated as Abuse/Neglect/Uncared for: 23





State Fiscal Year: 2016

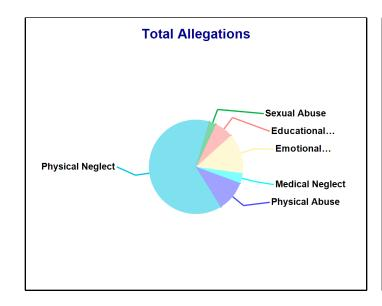
**Number of Accepted Reports and allegations to DCF** 

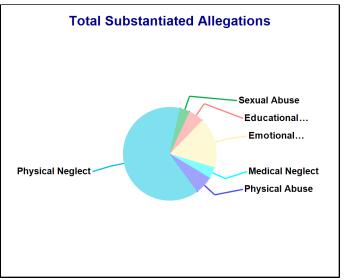
Town: Bridgeport

Accepted Reports: 2,164 Substantiated Reports: 386 Substantiation Rate: 18 %

Allegations	Total	Substantiated	Substantiation Rate
Physical Abuse	487	54	11 %
Educational Neglect	296	45	15 %
Emotional Neglect	641	149	23 %
High Risk Newborn	-	-	-
Medical Neglect	159	33	21 %
At Risk	-	-	-
Physical Neglect	2,935	542	18 %
Sexual Abuse	112	29	26 %
Total Allegations	4,764	877	18 %

Children Substantiated as Abuse/Neglect/Uncared for: 544





State Fiscal Year: 2016

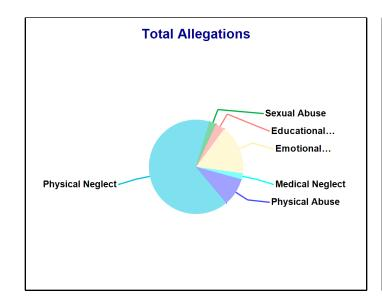
**Number of Accepted Reports and allegations to DCF** 

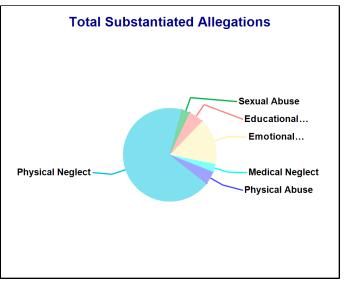
Town: Bristol

Accepted Reports: 698 Substantiated Reports: 123 Substantiation Rate: 18 %

Allegations	Total	Substantiated	Substantiation Rate
Physical Abuse	156	13	8 %
Educational Neglect	52	15	29 %
Emotional Neglect	277	46	17 %
High Risk Newborn	-	-	-
Medical Neglect	34	<=10	20 - 30 %
At Risk	-	-	-
Physical Neglect	1,070	197	18 %
Sexual Abuse	37	<=10	20 - 30 %
Total Allegations	1,678	291	17 %

Children Substantiated as Abuse/Neglect/Uncared for: 157





State Fiscal Year: 2016

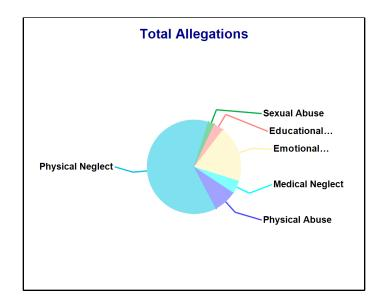
**Number of Accepted Reports and allegations to DCF** 

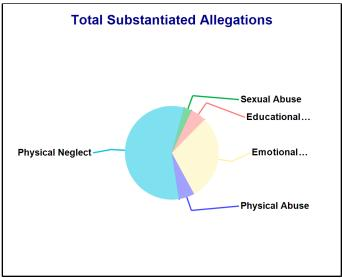
Town: Brooklyn

Accepted Reports: 75 Substantiated Reports: 12 Substantiation Rate: 16 %

Allegations	Total	Substantiated	Substantiation Rate
Physical Abuse	16	<=10	10 - 20 %
Educational Neglect	<=10	<=10	20 - 30 %
Emotional Neglect	39	11	28 %
High Risk Newborn	-	-	-
Medical Neglect	<=10	-	0 - 10 %
At Risk	-	-	-
Physical Neglect	126	21	17 %
Sexual Abuse	<=10	<=10	20 - 30 %
Total Allegations	211	39	18 %

Children Substantiated as Abuse/Neglect/Uncared for: 21





State Fiscal Year: 2016

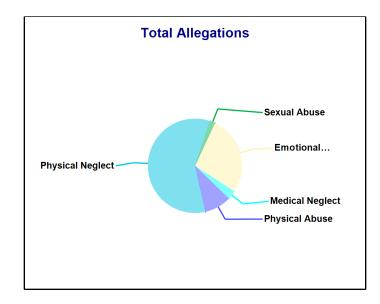
**Number of Accepted Reports and allegations to DCF** 

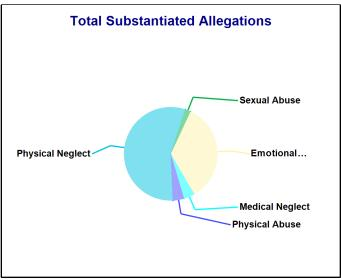
**Town: Cheshire** 

Accepted Reports: 72 Substantiated Reports: 12 Substantiation Rate: 17 %

Allegations	Total	Substantiated	Substantiation Rate
Physical Abuse	21	<=10	0 - 10 %
Educational Neglect	-	-	-
Emotional Neglect	62	18	29 %
High Risk Newborn	-	-	-
Medical Neglect	<=10	<=10	20 - 30 %
At Risk	-	-	-
Physical Neglect	134	29	22 %
Sexual Abuse	<=10	<=10	20 - 30 %
Total Allegations	234	52	22 %

Children Substantiated as Abuse/Neglect/Uncared for: 19





State Fiscal Year: 2016

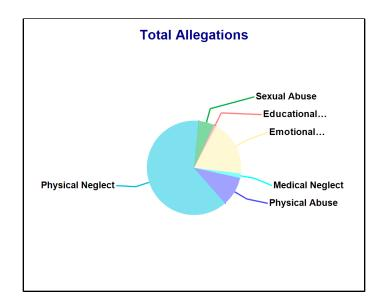
**Number of Accepted Reports and allegations to DCF** 

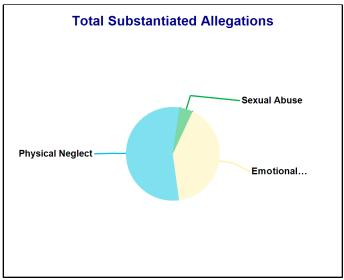
**Town: Clinton** 

Accepted Reports: 62 Substantiated Reports: 6 Substantiation Rate: 10 %

Allegations	Total	Substantiated	Substantiation Rate
Physical Abuse	13	-	-
Educational Neglect	<=10	-	0 - 10 %
Emotional Neglect	25	<=10	30 - 40 %
High Risk Newborn	-	-	-
Medical Neglect	<=10	-	0 - 10 %
At Risk	-	-	-
Physical Neglect	82	12	15 %
Sexual Abuse	<=10	<=10	10 - 20 %
Total Allegations	135	22	16 %

Children Substantiated as Abuse/Neglect/Uncared for: 11





State Fiscal Year: 2016

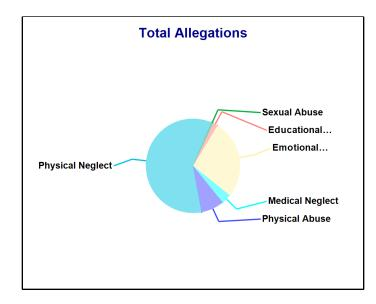
**Number of Accepted Reports and allegations to DCF** 


Town: Colchester

Accepted Reports: 71 Substantiated Reports: 12 Substantiation Rate: 17 %

Allegations	Total	Substantiated	Substantiation Rate
Physical Abuse	14	<=10	0 - 10 %
Educational Neglect	<=10	<=10	60 - 70 %
Emotional Neglect	48	14	29 %
High Risk Newborn	-	-	-
Medical Neglect	<=10	-	0 - 10 %
At Risk	-	-	-
Physical Neglect	105	20	19 %
Sexual Abuse	<=10	<=10	90 - 100 %
Total Allegations	185	38	21 %

Children Substantiated as Abuse/Neglect/Uncared for: 16





State Fiscal Year: 2016

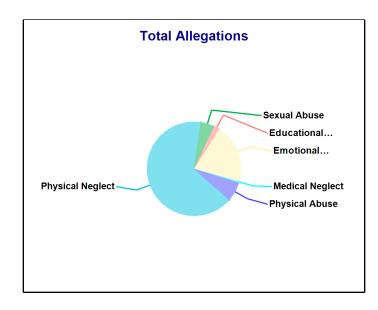
**Number of Accepted Reports and allegations to DCF** 


**Town: Coventry** 

Accepted Reports: 89 Substantiated Reports: 18 Substantiation Rate: 20 %

Allegations	Total	Substantiated	Substantiation Rate
Physical Abuse	13	<=10	0 - 10 %
Educational Neglect	<=10	<=10	20 - 30 %
Emotional Neglect	39	<=10	20 - 30 %
High Risk Newborn	-	-	-
Medical Neglect	<=10	-	0 - 10 %
At Risk	-	-	-
Physical Neglect	127	22	17 %
Sexual Abuse	<=10	<=10	50 - 60 %
Total Allegations	199	42	21 %

Children Substantiated as Abuse/Neglect/Uncared for: 22





State Fiscal Year: 2016

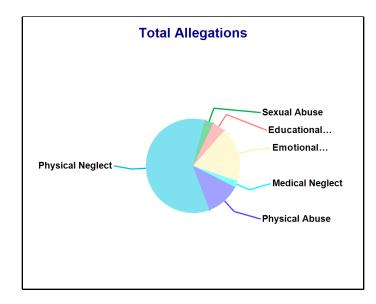
**Number of Accepted Reports and allegations to DCF** 


**Town: Danbury** 

Accepted Reports: 639 Substantiated Reports: 125 Substantiation Rate: 20 %

Allegations	Total	Substantiated	Substantiation Rate
Physical Abuse	166	17	10 %
Educational Neglect	64	<=10	10 - 20 %
Emotional Neglect	265	40	15 %
High Risk Newborn	-	-	-
Medical Neglect	31	<=10	10 - 20 %
At Risk	-	-	-
Physical Neglect	845	208	25 %
Sexual Abuse	40	15	38 %
Total Allegations	1,448	294	20 %

Children Substantiated as Abuse/Neglect/Uncared for: 169





State Fiscal Year: 2016

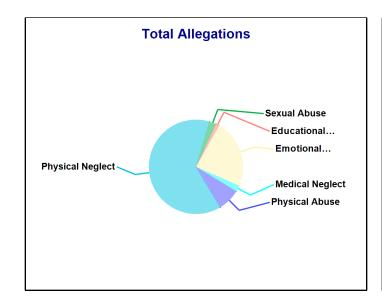
**Number of Accepted Reports and allegations to DCF** 

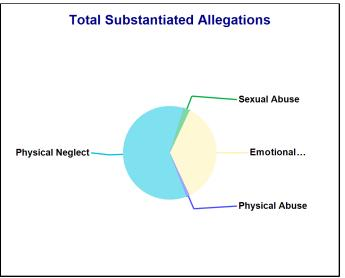
**Town: Danielson** 

Accepted Reports: 144 Substantiated Reports: 26 Substantiation Rate: 18 %

Allegations	Total	Substantiated	Substantiation Rate
Physical Abuse	33	<=10	0 - 10 %
Educational Neglect	<=10	-	0 - 10 %
Emotional Neglect	99	35	35 %
High Risk Newborn	-	-	-
Medical Neglect	<=10	-	0 - 10 %
At Risk	-	-	-
Physical Neglect	267	59	22 %
Sexual Abuse	<=10	<=10	10 - 20 %
Total Allegations	431	99	23 %

Children Substantiated as Abuse/Neglect/Uncared for: 46





State Fiscal Year: 2016

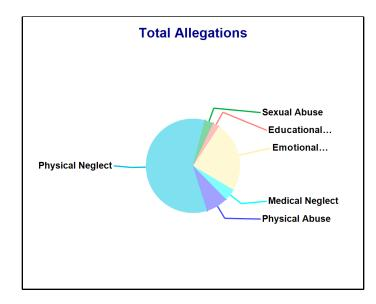
**Number of Accepted Reports and allegations to DCF** 

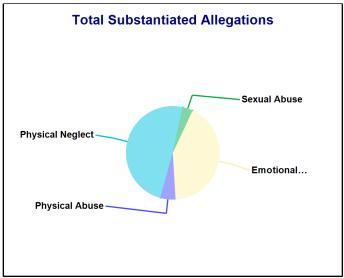
Town: Dayville

Accepted Reports: 65 Substantiated Reports: 13 Substantiation Rate: 20 %

Allegations	Total	Substantiated	Substantiation Rate
Physical Abuse	13	<=10	20 - 30 %
Educational Neglect	<=10	-	0 - 10 %
Emotional Neglect	42	24	57 %
High Risk Newborn	-	-	-
Medical Neglect	<=10	-	0 - 10 %
At Risk	-	-	-
Physical Neglect	102	28	27 %
Sexual Abuse	<=10	<=10	30 - 40 %
Total Allegations	176	57	32 %

Children Substantiated as Abuse/Neglect/Uncared for: 18





State Fiscal Year: 2016

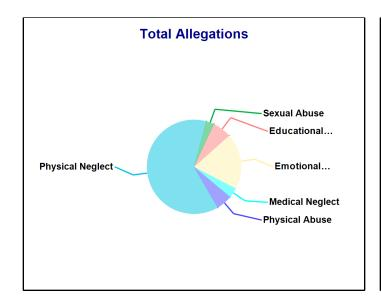
**Number of Accepted Reports and allegations to DCF** 

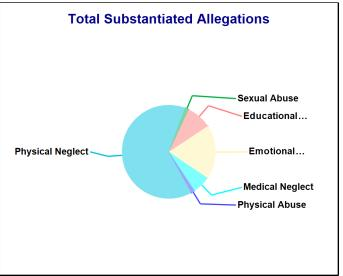
Town: Derby

Accepted Reports: 135 Substantiated Reports: 34 Substantiation Rate: 25 %

Allegations	Total	Substantiated	Substantiation Rate
Physical Abuse	18	<=10	0 - 10 %
Educational Neglect	21	<=10	30 - 40 %
Emotional Neglect	62	15	24 %
High Risk Newborn	=	-	-
Medical Neglect	11	<=10	40 - 50 %
At Risk	=	-	-
Physical Neglect	202	51	25 %
Sexual Abuse	<=10	<=10	10 - 20 %
Total Allegations	338	88	26 %

Children Substantiated as Abuse/Neglect/Uncared for: 48





State Fiscal Year: 2016

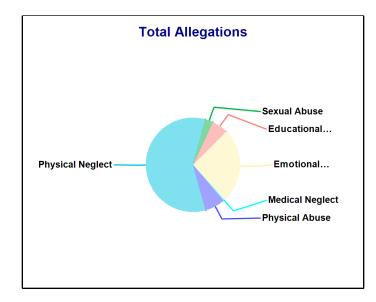
**Number of Accepted Reports and allegations to DCF** 

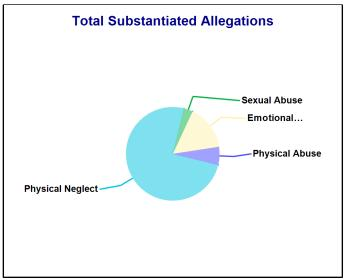
**Town: East Hampton** 

Accepted Reports: 80 Substantiated Reports: 10 Substantiation Rate: 13 %

Allegations	Total	Substantiated	Substantiation Rate
Physical Abuse	15	<=10	10 - 20 %
Educational Neglect	12	-	-
Emotional Neglect	56	<=10	0 - 10 %
High Risk Newborn	-	-	-
Medical Neglect	<=10	-	0 - 10 %
At Risk	=	-	-
Physical Neglect	127	24	19 %
Sexual Abuse	<=10	<=10	10 - 20 %
Total Allegations	220	32	15 %

Children Substantiated as Abuse/Neglect/Uncared for: 15





State Fiscal Year: 2016

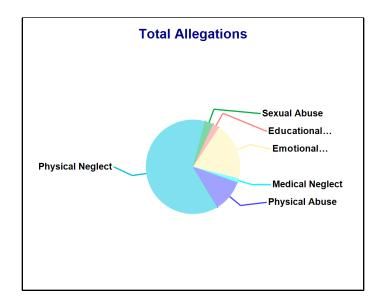
**Number of Accepted Reports and allegations to DCF** 


**Town: East Hartford** 

Accepted Reports: 650 Substantiated Reports: 93 Substantiation Rate: 14 %

Allegations	Total	Substantiated	Substantiation Rate
Physical Abuse	172	11	6 %
Educational Neglect	36	<=10	10 - 20 %
Emotional Neglect	309	39	13 %
High Risk Newborn	-	-	-
Medical Neglect	22	<=10	10 - 20 %
At Risk	-	-	-
Physical Neglect	984	204	21 %
Sexual Abuse	44	<=10	10 - 20 %
Total Allegations	1,620	280	17 %

Children Substantiated as Abuse/Neglect/Uncared for: 131





State Fiscal Year: 2016

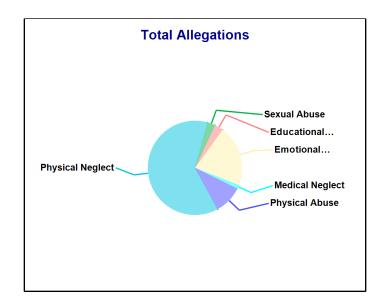
**Number of Accepted Reports and allegations to DCF** 

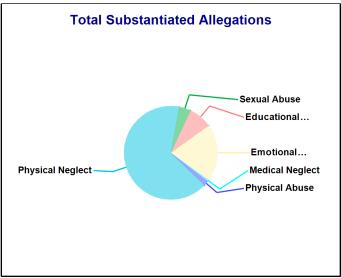
**Town: East Haven** 

Accepted Reports: 306 Substantiated Reports: 72 Substantiation Rate: 24 %

Allegations	Total	Substantiated	Substantiation Rate
Physical Abuse	74	<=10	0 - 10 %
Educational Neglect	23	14	61 %
Emotional Neglect	159	34	21 %
High Risk Newborn	-	-	-
Medical Neglect	<=10	<=10	0 - 10 %
At Risk	-	-	-
Physical Neglect	472	113	24 %
Sexual Abuse	20	<=10	30 - 40 %
Total Allegations	779	179	23 %

Children Substantiated as Abuse/Neglect/Uncared for: 95





State Fiscal Year: 2016

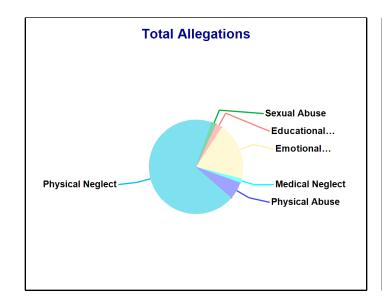
## **Number of Accepted Reports and allegations to DCF**

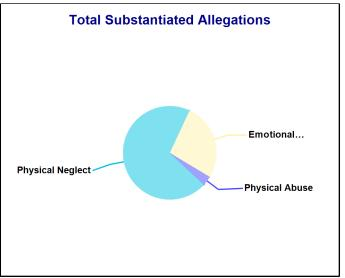
Town: East Windsor

Accepted Reports: 52 Substantiated Reports: 8 Substantiation Rate: 15 %

Allegations	Total	Substantiated	Substantiation Rate
Physical Abuse	<=10	<=10	10 - 20 %
Educational Neglect	<=10	-	0 - 10 %
Emotional Neglect	27	<=10	20 - 30 %
High Risk Newborn	-	-	-
Medical Neglect	<=10	-	0 - 10 %
At Risk	-	-	-
Physical Neglect	94	21	22 %
Sexual Abuse	<=10	-	0 - 10 %
Total Allegations	136	30	22 %

Children Substantiated as Abuse/Neglect/Uncared for: 13





State Fiscal Year: 2016

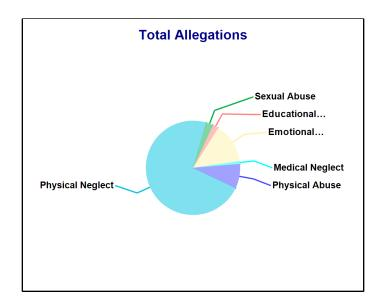
**Number of Accepted Reports and allegations to DCF** 

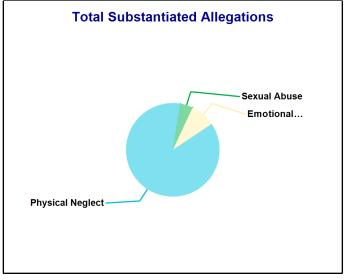
**Town: Ellington** 

Accepted Reports: 78 Substantiated Reports: 9 Substantiation Rate: 12 %

Allegations	Total	Substantiated	Substantiation Rate
Physical Abuse	17	-	-
Educational Neglect	<=10	-	0 - 10 %
Emotional Neglect	28	<=10	0 - 10 %
High Risk Newborn	-	-	-
Medical Neglect	<=10	-	0 - 10 %
At Risk	-	-	-
Physical Neglect	147	20	14 %
Sexual Abuse	<=10	<=10	10 - 20 %
Total Allegations	216	25	12 %

Children Substantiated as Abuse/Neglect/Uncared for: 16





State Fiscal Year: 2016

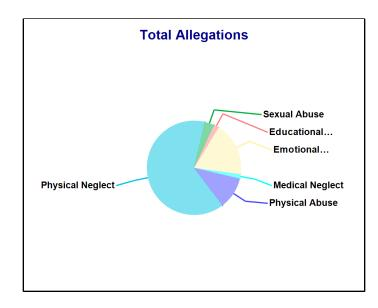
**Number of Accepted Reports and allegations to DCF** 

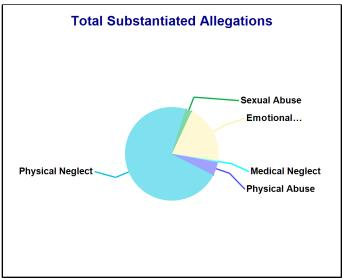
Town: Enfield

Accepted Reports: 380 Substantiated Reports: 37 Substantiation Rate: 10 %

Allegations	Total	Substantiated	Substantiation Rate
Physical Abuse	107	<=10	0 - 10 %
Educational Neglect	17	-	-
Emotional Neglect	180	40	22 %
High Risk Newborn	-	-	-
Medical Neglect	15	<=10	0 - 10 %
At Risk	-	-	-
Physical Neglect	624	142	23 %
Sexual Abuse	32	<=10	10 - 20 %
Total Allegations	992	196	20 %

Children Substantiated as Abuse/Neglect/Uncared for: 51





State Fiscal Year: 2016

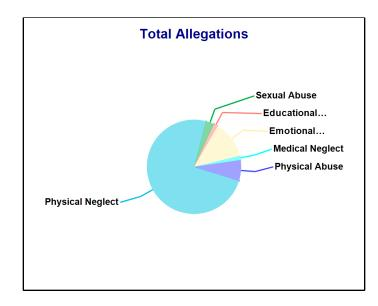
## **Number of Accepted Reports and allegations to DCF**

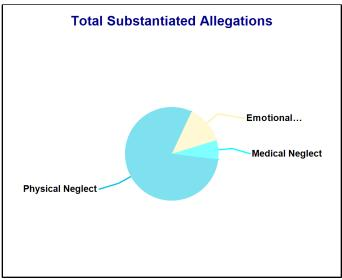
Town: Fair Haven

Accepted Reports: 30 Substantiated Reports: 6 Substantiation Rate: 20 %

Allegations	Total	Substantiated	Substantiation Rate
Physical Abuse	<=10	-	0 - 10 %
Educational Neglect	<=10	-	0 - 10 %
Emotional Neglect	<=10	<=10	20 - 30 %
High Risk Newborn	-	-	-
Medical Neglect	<=10	<=10	90 - 100 %
At Risk	-	-	<u>-</u>
Physical Neglect	52	12	23 %
Sexual Abuse	<=10	-	0 - 10 %
Total Allegations	75	16	21 %

Children Substantiated as Abuse/Neglect/Uncared for: 11





State Fiscal Year: 2016

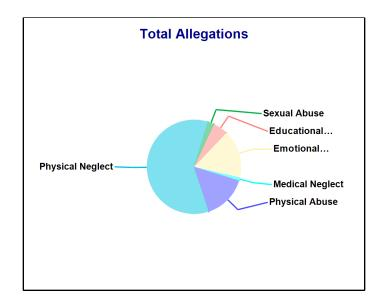
**Number of Accepted Reports and allegations to DCF** 

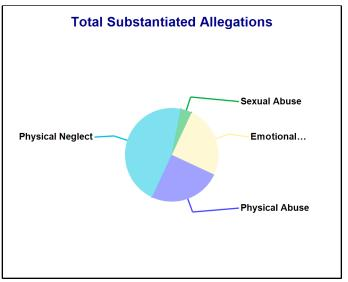
Town: Fairfield

Accepted Reports: 161 Substantiated Reports: 21 Substantiation Rate: 13 %

Allegations	Total	Substantiated	Substantiation Rate
Physical Abuse	56	13	23 %
Educational Neglect	19	-	-
Emotional Neglect	61	13	21 %
High Risk Newborn	-	-	-
Medical Neglect	<=10	-	0 - 10 %
At Risk	-	-	-
Physical Neglect	221	24	11 %
Sexual Abuse	<=10	<=10	20 - 30 %
Total Allegations	374	52	14 %

Children Substantiated as Abuse/Neglect/Uncared for: 25





State Fiscal Year: 2016

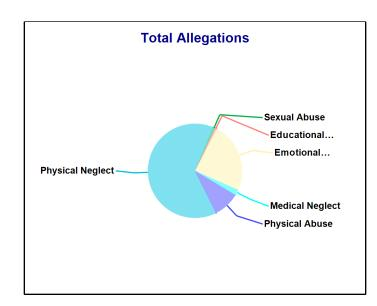
**Number of Accepted Reports and allegations to DCF** 

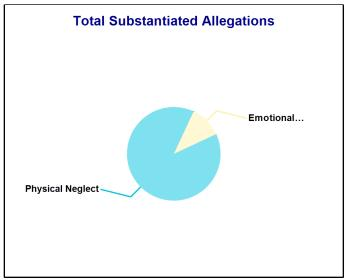
**Town: Farmington** 

Accepted Reports: 59 Substantiated Reports: 8 Substantiation Rate: 14 %

Allegations	Total	Substantiated	Substantiation Rate
Physical Abuse	14	-	-
Educational Neglect	<=10	-	0 - 10 %
Emotional Neglect	37	<=10	0 - 10 %
High Risk Newborn	-	-	-
Medical Neglect	<=10	-	0 - 10 %
At Risk	-	-	-
Physical Neglect	98	16	16 %
Sexual Abuse	<=10	-	0 - 10 %
Total Allegations	157	18	11 %

Children Substantiated as Abuse/Neglect/Uncared for: 13





State Fiscal Year: 2016

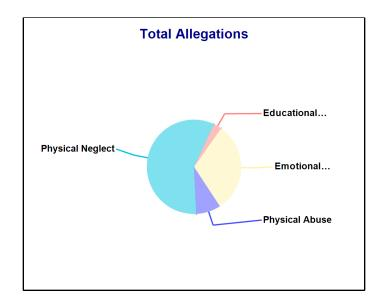
**Number of Accepted Reports and allegations to DCF** 

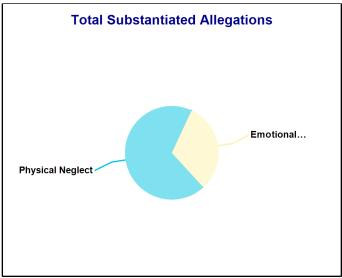
**Town: Gales Ferry** 

Accepted Reports: 29 Substantiated Reports: 6 Substantiation Rate: 21 %

Allegations	Total	Substantiated	Substantiation Rate
Physical Abuse	<=10	-	0 - 10 %
Educational Neglect	<=10	-	0 - 10 %
Emotional Neglect	22	<=10	20 - 30 %
High Risk Newborn	-	-	-
Medical Neglect	-	-	-
At Risk	-	-	-
Physical Neglect	41	11	27 %
Sexual Abuse	-	-	-
Total Allegations	72	16	22 %

Children Substantiated as Abuse/Neglect/Uncared for: 11





State Fiscal Year: 2016

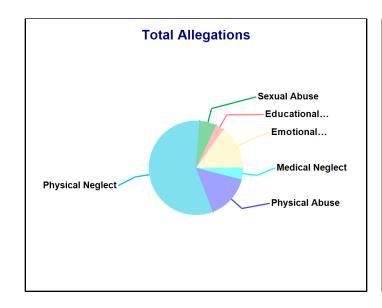
**Number of Accepted Reports and allegations to DCF** 

**Town: Glastonbury** 

Accepted Reports: 102 Substantiated Reports: 9 Substantiation Rate: 9 %

Allegations	Total	Substantiated	Substantiation Rate
Physical Abuse	37	<=10	10 - 20 %
Educational Neglect	<=10	<=10	70 - 80 %
Emotional Neglect	37	<=10	10 - 20 %
High Risk Newborn	-	-	-
Medical Neglect	<=10	-	0 - 10 %
At Risk	-	-	<u>-</u>
Physical Neglect	140	16	11 %
Sexual Abuse	14	<=10	40 - 50 %
Total Allegations	254	38	15 %

Children Substantiated as Abuse/Neglect/Uncared for: 14





State Fiscal Year: 2016

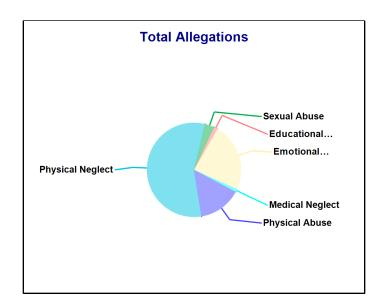
**Number of Accepted Reports and allegations to DCF** 

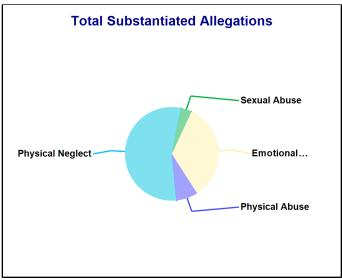
Town: Greenwich

Accepted Reports: 177 Substantiated Reports: 23 Substantiation Rate: 13 %

Allegations	Total	Substantiated	Substantiation Rate
Physical Abuse	56	<=10	0 - 10 %
Educational Neglect	<=10	-	0 - 10 %
Emotional Neglect	89	18	20 %
High Risk Newborn	-	-	-
Medical Neglect	<=10	-	0 - 10 %
At Risk	-	-	-
Physical Neglect	214	29	14 %
Sexual Abuse	12	<=10	10 - 20 %
Total Allegations	393	53	13 %

Children Substantiated as Abuse/Neglect/Uncared for: 32





State Fiscal Year: 2016

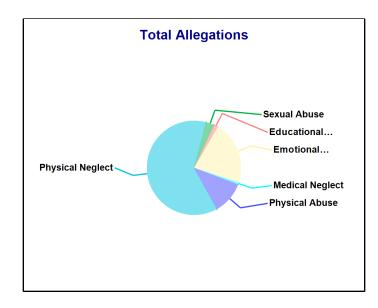
Number of Accepted Reports and allegations to DCF

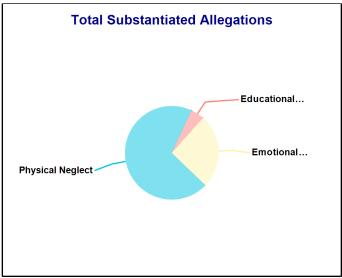
Town: Griswold

Accepted Reports: 53 Substantiated Reports: 12 Substantiation Rate: 23 %

Allegations	Total	Substantiated	Substantiation Rate
Physical Abuse	16	-	-
Educational Neglect	<=10	<=10	90 - 100 %
Emotional Neglect	31	11	35 %
High Risk Newborn	-	-	-
Medical Neglect	<=10	-	0 - 10 %
At Risk	-	-	-
Physical Neglect	89	30	34 %
Sexual Abuse	<=10	-	0 - 10 %
Total Allegations	150	44	29 %

Children Substantiated as Abuse/Neglect/Uncared for: 19





State Fiscal Year: 2016

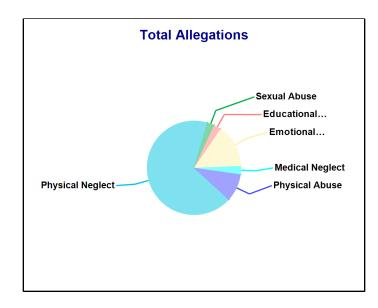
**Number of Accepted Reports and allegations to DCF** 


Town: Groton

Accepted Reports: 339 Substantiated Reports: 55 Substantiation Rate: 16 %

Allegations	Total	Substantiated	Substantiation Rate
Physical Abuse	86	<=10	0 - 10 %
Educational Neglect	23	<=10	20 - 30 %
Emotional Neglect	134	34	25 %
High Risk Newborn	-	-	-
Medical Neglect	26	<=10	30 - 40 %
At Risk	=	-	-
Physical Neglect	612	168	27 %
Sexual Abuse	21	<=10	30 - 40 %
Total Allegations	932	230	25 %

Children Substantiated as Abuse/Neglect/Uncared for: 82





State Fiscal Year: 2016

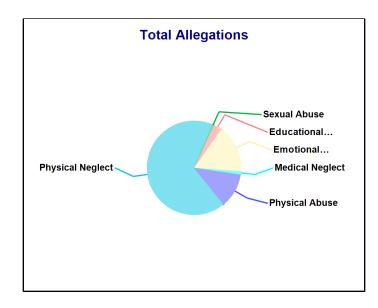
**Number of Accepted Reports and allegations to DCF** 

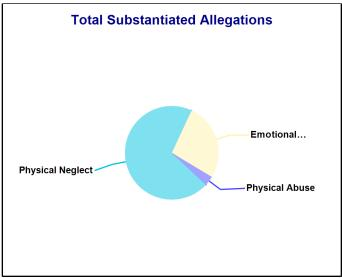
Town: Guilford

Accepted Reports: 90 Substantiated Reports: 17 Substantiation Rate: 19 %

Allegations	Total	Substantiated	Substantiation Rate
Physical Abuse	21	<=10	0 - 10 %
Educational Neglect	<=10	-	0 - 10 %
Emotional Neglect	29	<=10	20 - 30 %
High Risk Newborn	-	-	-
Medical Neglect	<=10	-	0 - 10 %
At Risk	-	-	<u>-</u>
Physical Neglect	119	21	18 %
Sexual Abuse	<=10	-	0 - 10 %
Total Allegations	181	30	17 %

Children Substantiated as Abuse/Neglect/Uncared for: 20





State Fiscal Year: 2016

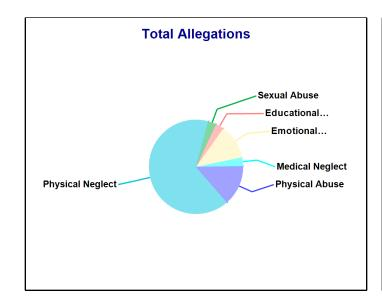
**Number of Accepted Reports and allegations to DCF** 

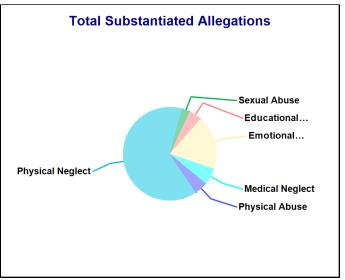
Town: Hamden

Accepted Reports: 367 Substantiated Reports: 71 Substantiation Rate: 19 %

Allegations	Total	Substantiated	Substantiation Rate
Physical Abuse	111	<=10	0 - 10 %
Educational Neglect	23	<=10	20 - 30 %
Emotional Neglect	96	29	30 %
High Risk Newborn	-	-	-
Medical Neglect	24	<=10	30 - 40 %
At Risk	-	-	-
Physical Neglect	527	99	19 %
Sexual Abuse	22	<=10	10 - 20 %
Total Allegations	830	160	19 %

Children Substantiated as Abuse/Neglect/Uncared for: 103





State Fiscal Year: 2016

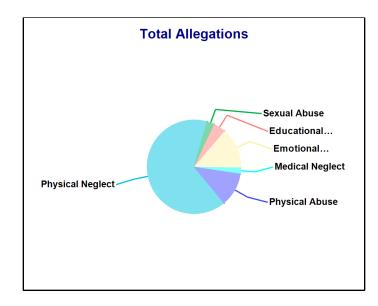
**Number of Accepted Reports and allegations to DCF** 

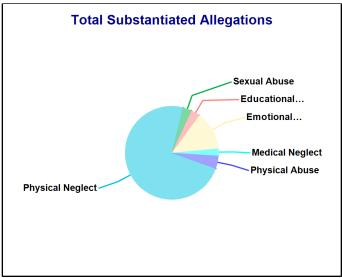
Town: Hartford

Accepted Reports: 2,812 Substantiated Reports: 433 Substantiation Rate: 15 %

Allegations	Total	Substantiated	Substantiation Rate
Physical Abuse	804	64	8 %
Educational Neglect	295	45	15 %
Emotional Neglect	967	193	20 %
High Risk Newborn	-	-	-
Medical Neglect	146	36	25 %
At Risk	-	-	-
Physical Neglect	4,513	1,055	23 %
Sexual Abuse	169	44	26 %
Total Allegations	7,040	1,456	21 %

Children Substantiated as Abuse/Neglect/Uncared for: 638





State Fiscal Year: 2016

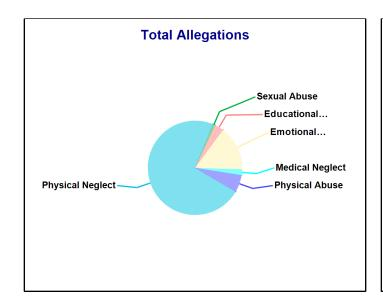
**Number of Accepted Reports and allegations to DCF** 

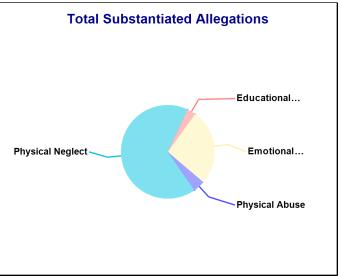
**Town: Jewett City** 

Accepted Reports: 73 Substantiated Reports: 21 Substantiation Rate: 29 %

Allegations	Total	Substantiated	Substantiation Rate
Physical Abuse	15	<=10	20 - 30 %
Educational Neglect	<=10	<=10	30 - 40 %
Emotional Neglect	39	26	67 %
High Risk Newborn	-	-	-
Medical Neglect	<=10	-	0 - 10 %
At Risk	-	-	-
Physical Neglect	184	66	36 %
Sexual Abuse	<=10	-	0 - 10 %
Total Allegations	253	99	39 %

Children Substantiated as Abuse/Neglect/Uncared for: 32





State Fiscal Year: 2016

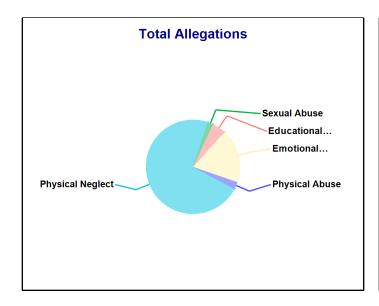
**Number of Accepted Reports and allegations to DCF** 

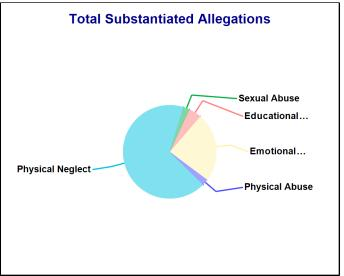
Town: Ledyard

Accepted Reports: 48 Substantiated Reports: 12 Substantiation Rate: 25 %

Allegations	Total	Substantiated	Substantiation Rate
Physical Abuse	<=10	<=10	20 - 30 %
Educational Neglect	<=10	<=10	20 - 30 %
Emotional Neglect	31	11	35 %
High Risk Newborn	-	-	-
Medical Neglect	-	-	-
At Risk	-	-	-
Physical Neglect	121	31	26 %
Sexual Abuse	<=10	<=10	30 - 40 %
Total Allegations	170	46	27 %

Children Substantiated as Abuse/Neglect/Uncared for: 21





State Fiscal Year: 2016

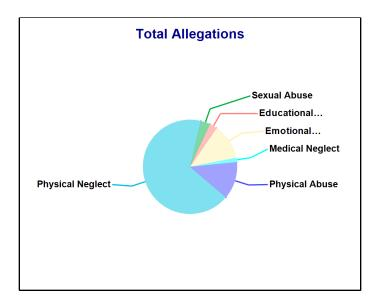
**Number of Accepted Reports and allegations to DCF** 

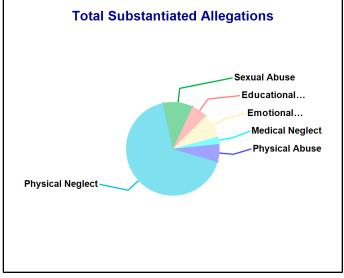
**Town: Manchester** 

Accepted Reports: 627 Substantiated Reports: 77 Substantiation Rate: 12 %

Allegations	Total	Substantiated	Substantiation Rate
Physical Abuse	187	12	6 %
Educational Neglect	39	11	28 %
Emotional Neglect	179	16	9 %
High Risk Newborn	=	-	-
Medical Neglect	22	<=10	20 - 30 %
At Risk	=	-	-
Physical Neglect	986	131	13 %
Sexual Abuse	48	20	42 %
Total Allegations	1,508	198	13 %

Children Substantiated as Abuse/Neglect/Uncared for: 96





State Fiscal Year: 2016

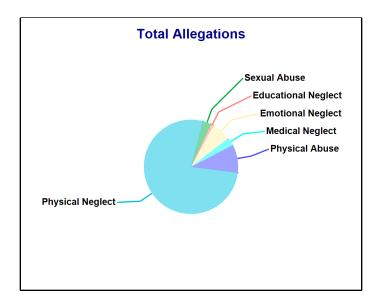
**Number of Accepted Reports and allegations to DCF** 

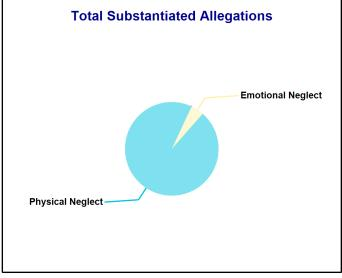
**Town: Mansfield Center** 

Accepted Reports: 49 Substantiated Reports: 9 Substantiation Rate: 18 %

Allegations	Total	Substantiated	Substantiation Rate
Physical Abuse	<=10	-	0 - 10 %
Educational Neglect	<=10	-	0 - 10 %
Emotional Neglect	<=10	<=10	10 - 20 %
High Risk Newborn	-	-	-
Medical Neglect	<=10	-	0 - 10 %
At Risk	-	-	-
Physical Neglect	81	21	26 %
Sexual Abuse	<=10	-	0 - 10 %
Total Allegations	106	22	21 %

Children Substantiated as Abuse/Neglect/Uncared for: 11





State Fiscal Year: 2016

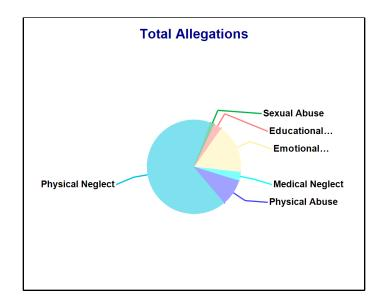
**Number of Accepted Reports and allegations to DCF** 


Town: Meriden

Accepted Reports: 931 Substantiated Reports: 129 Substantiation Rate: 14 %

Allegations	Total	Substantiated	Substantiation Rate
Physical Abuse	213	<=10	0 - 10 %
Educational Neglect	66	12	18 %
Emotional Neglect	397	56	14 %
High Risk Newborn	-	-	-
Medical Neglect	70	16	23 %
At Risk	-	-	-
Physical Neglect	1,565	281	18 %
Sexual Abuse	28	<=10	10 - 20 %
Total Allegations	2,389	386	16 %

Children Substantiated as Abuse/Neglect/Uncared for: 207





State Fiscal Year: 2016

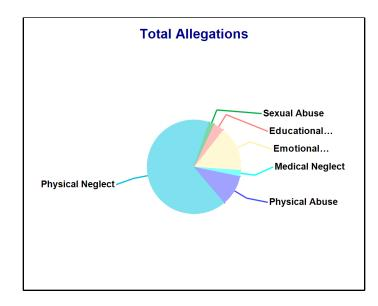
**Number of Accepted Reports and allegations to DCF** 

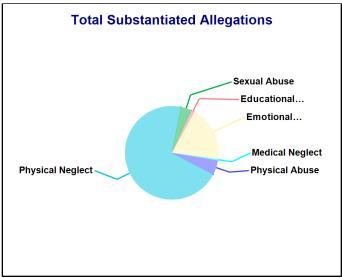
**Town: Middletown** 

Accepted Reports: 540 Substantiated Reports: 89 Substantiation Rate: 16 %

Allegations	Total	Substantiated	Substantiation Rate
Physical Abuse	126	<=10	0 - 10 %
Educational Neglect	44	<=10	0 - 10 %
Emotional Neglect	185	34	18 %
High Risk Newborn	-	-	-
Medical Neglect	26	<=10	0 - 10 %
At Risk	-	-	-
Physical Neglect	794	126	16 %
Sexual Abuse	21	<=10	30 - 40 %
Total Allegations	1,228	184	15 %

Children Substantiated as Abuse/Neglect/Uncared for: 115





State of Connecticut
Department of Children and Families

**Town Pages** 

State Fiscal Year: 2016

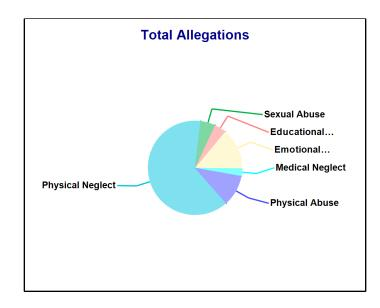
**Number of Accepted Reports and allegations to DCF** 

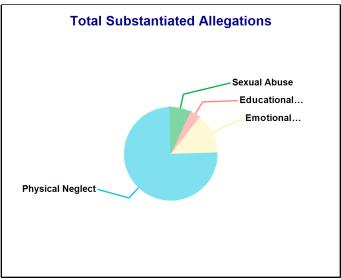
Town: Milford

Accepted Reports: 287 Substantiated Reports: 54 Substantiation Rate: 19 %

Allegations	Total	Substantiated	Substantiation Rate
Physical Abuse	73	-	-
Educational Neglect	28	<=10	20 - 30 %
Emotional Neglect	96	23	24 %
High Risk Newborn	-	-	-
Medical Neglect	18	-	-
At Risk	-	-	-
Physical Neglect	432	124	29 %
Sexual Abuse	34	12	35 %
Total Allegations	713	169	24 %

Children Substantiated as Abuse/Neglect/Uncared for: 78





State Fiscal Year: 2016

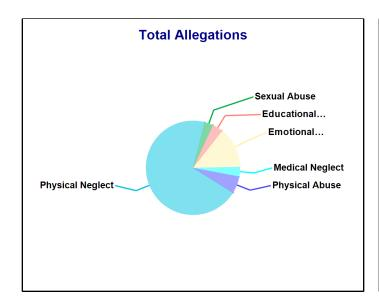
**Number of Accepted Reports and allegations to DCF** 

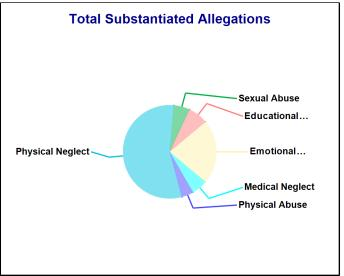
Town: Moosup

Accepted Reports: 94 Substantiated Reports: 21 Substantiation Rate: 22 %

Allegations	Total	Substantiated	Substantiation Rate
Physical Abuse	16	<=10	10 - 20 %
Educational Neglect	<=10	<=10	40 - 50 %
Emotional Neglect	38	16	42 %
High Risk Newborn	-	-	-
Medical Neglect	<=10	<=10	40 - 50 %
At Risk	-	-	-
Physical Neglect	190	40	21 %
Sexual Abuse	<=10	<=10	40 - 50 %
Total Allegations	274	72	26 %

Children Substantiated as Abuse/Neglect/Uncared for: 27





State Fiscal Year: 2016

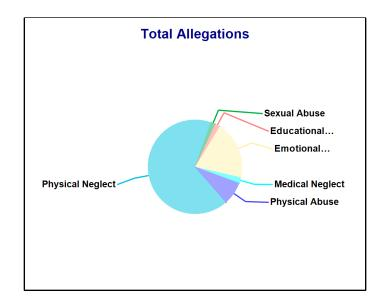
**Number of Accepted Reports and allegations to DCF** 

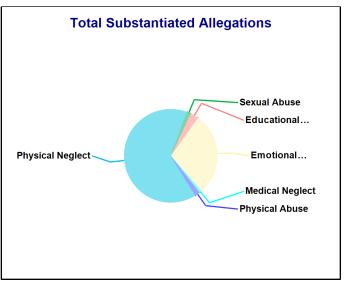
**Town: Naugatuck** 

Accepted Reports: 321 Substantiated Reports: 61 Substantiation Rate: 19 %

Allegations	Total	Substantiated	Substantiation Rate
Physical Abuse	73	<=10	0 - 10 %
Educational Neglect	16	<=10	40 - 50 %
Emotional Neglect	181	68	38 %
High Risk Newborn	-	-	-
Medical Neglect	18	<=10	10 - 20 %
At Risk	-	-	-
Physical Neglect	609	153	25 %
Sexual Abuse	13	<=10	20 - 30 %
Total Allegations	923	239	26 %

Children Substantiated as Abuse/Neglect/Uncared for: 90





State Fiscal Year: 2016

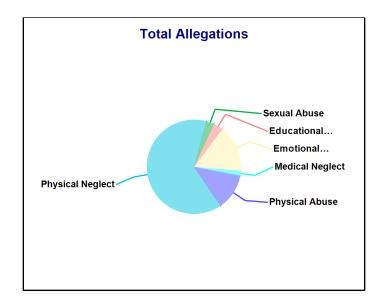
**Number of Accepted Reports and allegations to DCF** 

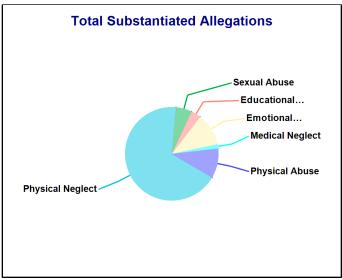
**Town: New Britain** 

Accepted Reports: 1,213 Substantiated Reports: 179 Substantiation Rate: 15 %

Allegations	Total	Substantiated	Substantiation Rate
Physical Abuse	350	41	12 %
Educational Neglect	93	14	15 %
Emotional Neglect	455	45	10 %
High Risk Newborn	-	-	-
Medical Neglect	47	<=10	10 - 20 %
At Risk	-	-	-
Physical Neglect	1,796	272	15 %
Sexual Abuse	77	22	29 %
Total Allegations	2,884	406	14 %

Children Substantiated as Abuse/Neglect/Uncared for: 244





State Fiscal Year: 2016

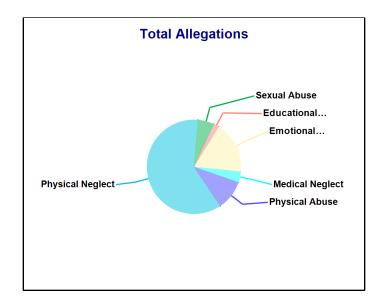
**Number of Accepted Reports and allegations to DCF** 

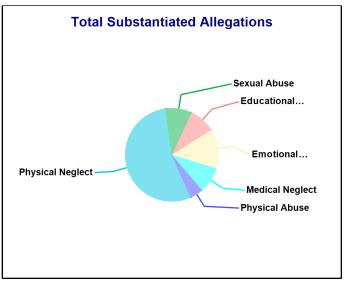
**Town: New Fairfield** 

Accepted Reports: 49 Substantiated Reports: 12 Substantiation Rate: 24 %

Allegations	Total	Substantiated	Substantiation Rate
Physical Abuse	11	<=10	0 - 10 %
Educational Neglect	<=10	<=10	90 - 100 %
Emotional Neglect	19	<=10	10 - 20 %
High Risk Newborn	-	-	-
Medical Neglect	<=10	<=10	40 - 50 %
At Risk	-	-	-
Physical Neglect	65	12	18 %
Sexual Abuse	<=10	<=10	30 - 40 %
Total Allegations	108	22	20 %

Children Substantiated as Abuse/Neglect/Uncared for: 13





State Fiscal Year: 2016

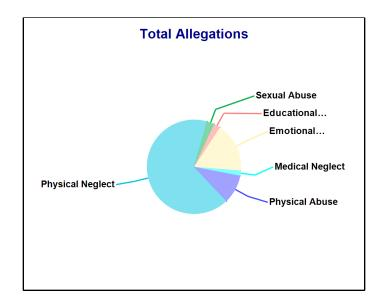
**Number of Accepted Reports and allegations to DCF** 


**Town: New Haven** 

Accepted Reports: 2,424 Substantiated Reports: 449 Substantiation Rate: 19 %

Allegations	Total	Substantiated	Substantiation Rate
Physical Abuse	573	50	9 %
Educational Neglect	133	26	20 %
Emotional Neglect	989	172	17 %
High Risk Newborn	-	-	-
Medical Neglect	104	19	18 %
At Risk	-	-	-
Physical Neglect	3,869	804	21 %
Sexual Abuse	143	39	27 %
Total Allegations	5,916	1,123	19 %

Children Substantiated as Abuse/Neglect/Uncared for: 663





State Fiscal Year: 2016

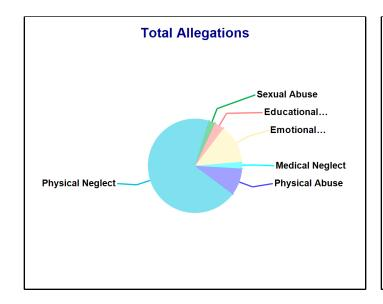
**Number of Accepted Reports and allegations to DCF** 

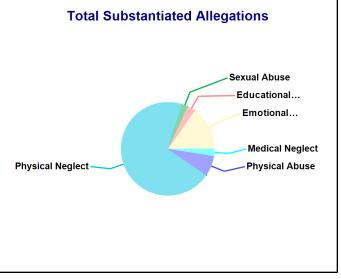
**Town: New London** 

Accepted Reports: 488 Substantiated Reports: 102 Substantiation Rate: 21 %

Allegations	Total	Substantiated	Substantiation Rate
Physical Abuse	124	24	19 %
Educational Neglect	45	<=10	20 - 30 %
Emotional Neglect	178	52	29 %
High Risk Newborn	-	-	-
Medical Neglect	31	<=10	20 - 30 %
At Risk	-	-	-
Physical Neglect	930	243	26 %
Sexual Abuse	29	<=10	20 - 30 %
Total Allegations	1,371	351	26 %

Children Substantiated as Abuse/Neglect/Uncared for: 145





State Fiscal Year: 2016

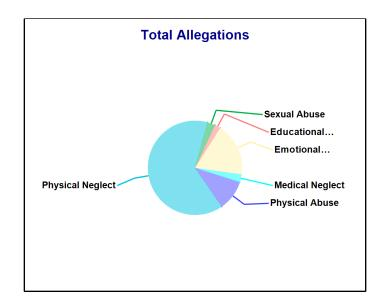
**Number of Accepted Reports and allegations to DCF** 

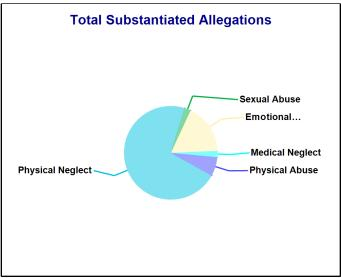
**Town: New Milford** 

Accepted Reports: 134 Substantiated Reports: 25 Substantiation Rate: 19 %

Allegations	Total	Substantiated	Substantiation Rate
Physical Abuse	31	<=10	0 - 10 %
Educational Neglect	<=10	-	0 - 10 %
Emotional Neglect	54	<=10	10 - 20 %
High Risk Newborn	-	-	-
Medical Neglect	<=10	<=10	10 - 20 %
At Risk	-	-	-
Physical Neglect	189	33	17 %
Sexual Abuse	<=10	<=10	10 - 20 %
Total Allegations	311	48	15 %

Children Substantiated as Abuse/Neglect/Uncared for: 31





State Fiscal Year: 2016

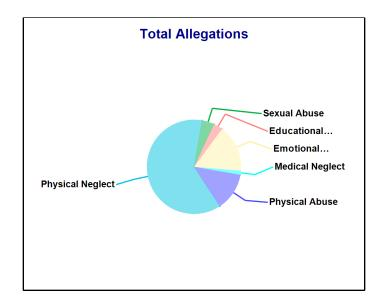
**Number of Accepted Reports and allegations to DCF** 

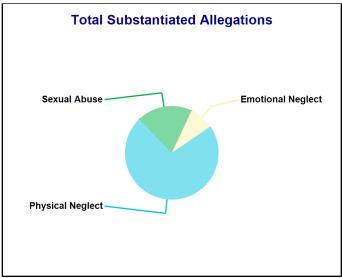
**Town: Newington** 

Accepted Reports: 146 Substantiated Reports: 23 Substantiation Rate: 16 %

Allegations	Total	Substantiated	Substantiation Rate
Physical Abuse	37	-	-
Educational Neglect	<=10	-	0 - 10 %
Emotional Neglect	46	<=10	0 - 10 %
High Risk Newborn	-	-	-
Medical Neglect	<=10	-	0 - 10 %
At Risk	-	-	-
Physical Neglect	176	34	19 %
Sexual Abuse	12	<=10	70 - 80 %
Total Allegations	294	52	18 %

Children Substantiated as Abuse/Neglect/Uncared for: 29





State Fiscal Year: 2016

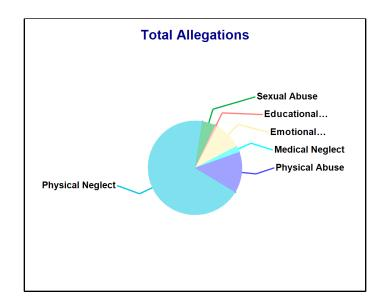
**Number of Accepted Reports and allegations to DCF** 

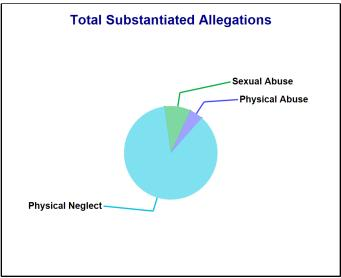
Town: Newtown

Accepted Reports: 65 Substantiated Reports: 12 Substantiation Rate: 18 %

Allegations	Total	Substantiated	Substantiation Rate
Physical Abuse	19	<=10	0 - 10 %
Educational Neglect	<=10	-	0 - 10 %
Emotional Neglect	13	-	-
High Risk Newborn	-	-	-
Medical Neglect	<=10	-	0 - 10 %
At Risk	-	-	-
Physical Neglect	93	19	20 %
Sexual Abuse	<=10	<=10	30 - 40 %
Total Allegations	141	22	16 %

Children Substantiated as Abuse/Neglect/Uncared for: 20





State Fiscal Year: 2016

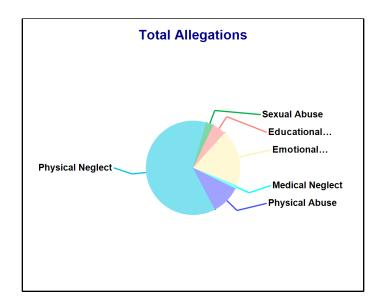
## Number of Accepted Reports and allegations to DCF

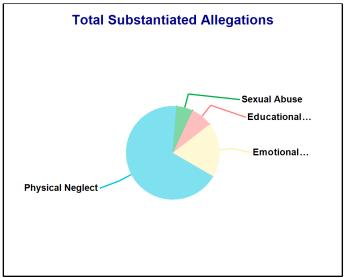
**Town: Niantic** 

Accepted Reports: 65 Substantiated Reports: 17 Substantiation Rate: 26 %

Allegations	Total	Substantiated	Substantiation Rate
Physical Abuse	17	-	-
Educational Neglect	<=10	<=10	40 - 50 %
Emotional Neglect	33	<=10	20 - 30 %
High Risk Newborn	-	-	-
Medical Neglect	<=10	-	0 - 10 %
At Risk	-	-	-
Physical Neglect	106	36	34 %
Sexual Abuse	<=10	<=10	70 - 80 %
Total Allegations	173	53	31 %

Children Substantiated as Abuse/Neglect/Uncared for: 23





State Fiscal Year: 2016

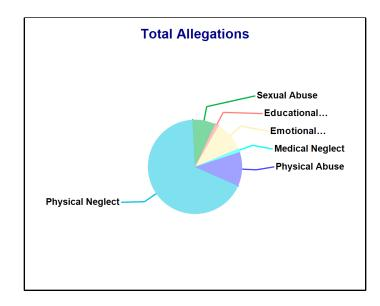
## Number of Accepted Reports and allegations to DCF


**Town: North Branford** 

Accepted Reports: 33 Substantiated Reports: 6 Substantiation Rate: 18 %

Allegations	Total	Substantiated	Substantiation Rate
Physical Abuse	<=10	-	0 - 10 %
Educational Neglect	<=10	<=10	90 - 100 %
Emotional Neglect	<=10	<=10	60 - 70 %
High Risk Newborn	-	-	-
Medical Neglect	<=10	<=10	90 - 100 %
At Risk	-	-	-
Physical Neglect	52	19	37 %
Sexual Abuse	<=10	-	0 - 10 %
Total Allegations	77	26	34 %

Children Substantiated as Abuse/Neglect/Uncared for: 13





State Fiscal Year: 2016

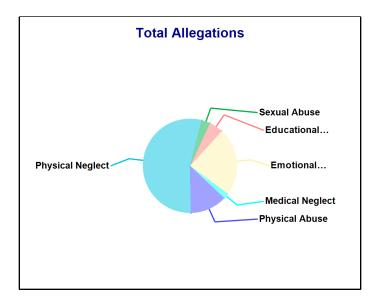
**Number of Accepted Reports and allegations to DCF** 

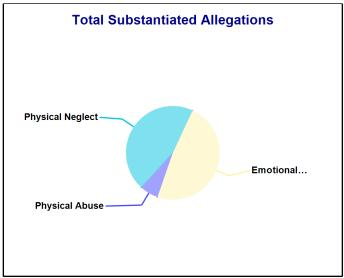
**Town: North Grosvenordale** 

Accepted Reports: 44 Substantiated Reports: 7 Substantiation Rate: 16 %

Allegations	Total	Substantiated	Substantiation Rate
Physical Abuse	13	<=10	10 - 20 %
Educational Neglect	<=10	-	0 - 10 %
Emotional Neglect	24	15	63 %
High Risk Newborn	-	-	-
Medical Neglect	<=10	-	0 - 10 %
At Risk	-	-	-
Physical Neglect	56	14	25 %
Sexual Abuse	<=10	-	0 - 10 %
Total Allegations	105	31	30 %

Children Substantiated as Abuse/Neglect/Uncared for: 13





State Fiscal Year: 2016

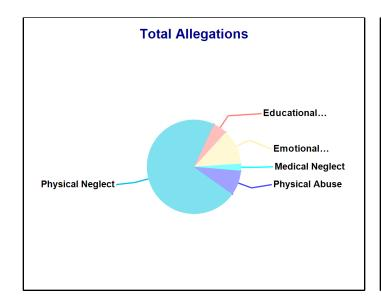
**Number of Accepted Reports and allegations to DCF** 

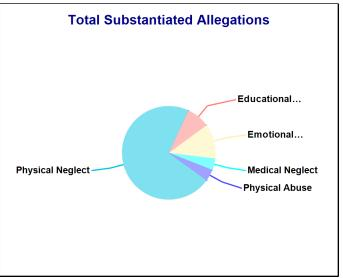
**Town: North Haven** 

Accepted Reports: 82 Substantiated Reports: 11 Substantiation Rate: 13 %

Allegations	Total	Substantiated	Substantiation Rate
Physical Abuse	14	<=10	0 - 10 %
Educational Neglect	<=10	<=10	20 - 30 %
Emotional Neglect	20	<=10	10 - 20 %
High Risk Newborn	-	-	-
Medical Neglect	<=10	<=10	20 - 30 %
At Risk	-	-	-
Physical Neglect	119	18	15 %
Sexual Abuse	-	-	-
Total Allegations	170	26	15 %

Children Substantiated as Abuse/Neglect/Uncared for: 21





State Fiscal Year: 2016

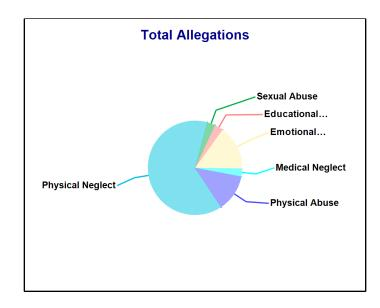
**Number of Accepted Reports and allegations to DCF** 

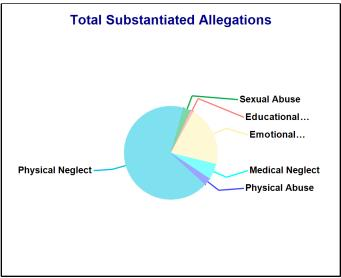
Town: Norwalk

Accepted Reports: 612 Substantiated Reports: 99 Substantiation Rate: 16 %

Allegations	Total	Substantiated	Substantiation Rate
Physical Abuse	161	<=10	0 - 10 %
Educational Neglect	38	<=10	0 - 10 %
Emotional Neglect	193	42	22 %
High Risk Newborn	-	-	-
Medical Neglect	35	11	31 %
At Risk	-	-	-
Physical Neglect	804	136	17 %
Sexual Abuse	35	<=10	10 - 20 %
Total Allegations	1,299	204	16 %

Children Substantiated as Abuse/Neglect/Uncared for: 136





State Fiscal Year: 2016

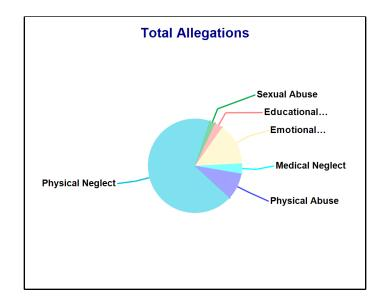
**Number of Accepted Reports and allegations to DCF** 

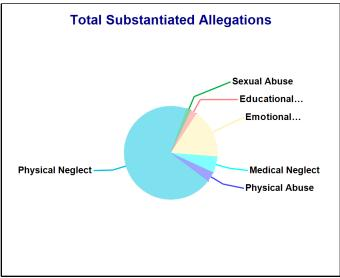
Town: Norwich

Accepted Reports: 591 Substantiated Reports: 111 Substantiation Rate: 19 %

Allegations	Total	Substantiated	Substantiation Rate
Physical Abuse	147	15	10 %
Educational Neglect	45	<=10	20 - 30 %
Emotional Neglect	230	76	33 %
High Risk Newborn	-	-	-
Medical Neglect	56	25	45 %
At Risk	-	-	-
Physical Neglect	1,089	313	29 %
Sexual Abuse	30	<=10	10 - 20 %
Total Allegations	1,643	452	28 %

Children Substantiated as Abuse/Neglect/Uncared for: 178





State Fiscal Year: 2016

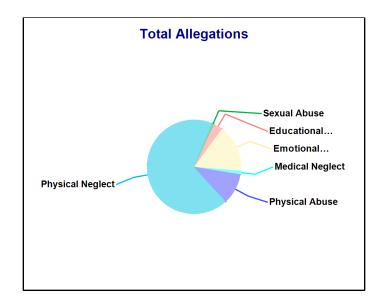
**Number of Accepted Reports and allegations to DCF** 

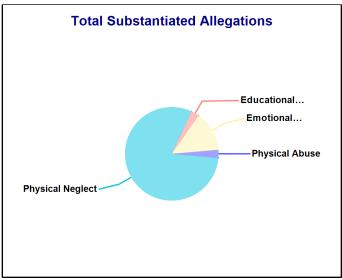
Town: Orange

Accepted Reports: 59 Substantiated Reports: 14 Substantiation Rate: 24 %

Allegations	Total	Substantiated	Substantiation Rate
Physical Abuse	17	<=10	0 - 10 %
Educational Neglect	<=10	<=10	10 - 20 %
Emotional Neglect	26	<=10	10 - 20 %
High Risk Newborn	-	-	-
Medical Neglect	<=10	-	0 - 10 %
At Risk	-	-	-
Physical Neglect	109	29	27 %
Sexual Abuse	<=10	-	0 - 10 %
Total Allegations	166	37	22 %

Children Substantiated as Abuse/Neglect/Uncared for: 23





State Fiscal Year: 2016

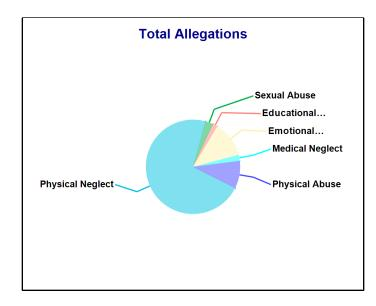
Number of Accepted Reports and allegations to DCF


Town: OTHER

Accepted Reports: 442 Substantiated Reports: 75 Substantiation Rate: 17 %

Allegations	Total	Substantiated	Substantiation Rate
Physical Abuse	92	<=10	0 - 10 %
Educational Neglect	16	<=10	20 - 30 %
Emotional Neglect	120	30	25 %
High Risk Newborn	-	-	-
Medical Neglect	20	<=10	20 - 30 %
At Risk	-	-	-
Physical Neglect	699	162	23 %
Sexual Abuse	26	<=10	20 - 30 %
Total Allegations	1,015	222	22 %

Children Substantiated as Abuse/Neglect/Uncared for: 109





State Fiscal Year: 2016

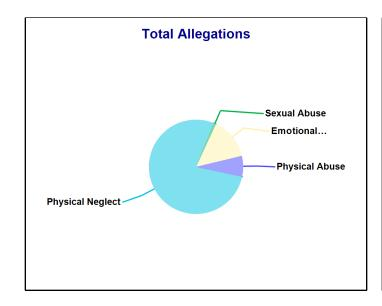
**Number of Accepted Reports and allegations to DCF** 

Town: Pawcatuck

Accepted Reports: 55 Substantiated Reports: 15 Substantiation Rate: 27 %

Allegations	Total	Substantiated	Substantiation Rate
Physical Abuse	<=10	<=10	20 - 30 %
Educational Neglect	-	-	-
Emotional Neglect	18	<=10	40 - 50 %
High Risk Newborn	=	-	-
Medical Neglect	=	-	-
At Risk	=	-	-
Physical Neglect	98	23	23 %
Sexual Abuse	<=10	<=10	90 - 100 %
Total Allegations	130	35	27 %

Children Substantiated as Abuse/Neglect/Uncared for: 17





State Fiscal Year: 2016

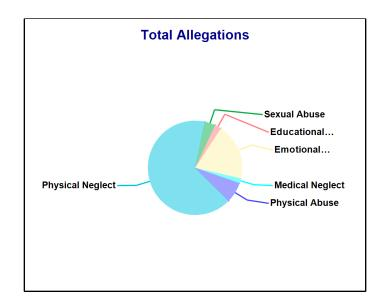
**Number of Accepted Reports and allegations to DCF** 

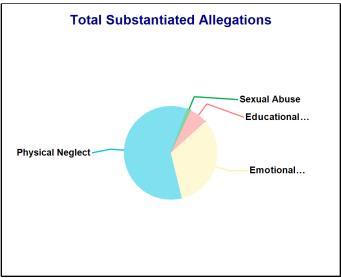
Town: Plainfield

Accepted Reports: 103 Substantiated Reports: 14 Substantiation Rate: 14 %

Allegations	Total	Substantiated	Substantiation Rate
Physical Abuse	22	-	-
Educational Neglect	<=10	<=10	70 - 80 %
Emotional Neglect	60	26	43 %
High Risk Newborn	-	-	-
Medical Neglect	<=10	-	0 - 10 %
At Risk	-	-	-
Physical Neglect	204	47	23 %
Sexual Abuse	11	<=10	0 - 10 %
Total Allegations	319	79	25 %

Children Substantiated as Abuse/Neglect/Uncared for: 27





State Fiscal Year: 2016

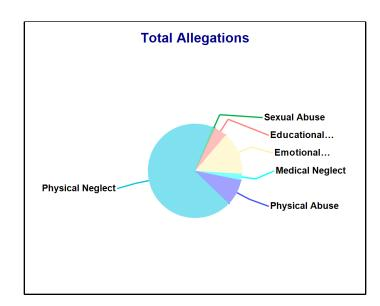
**Number of Accepted Reports and allegations to DCF** 

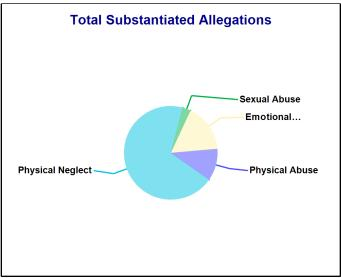
Town: Plainville

Accepted Reports: 128 Substantiated Reports: 20 Substantiation Rate: 16 %

Allegations	Total	Substantiated	Substantiation Rate
Physical Abuse	25	<=10	10 - 20 %
Educational Neglect	12	-	-
Emotional Neglect	41	<=10	10 - 20 %
High Risk Newborn	-	-	-
Medical Neglect	<=10	-	0 - 10 %
At Risk	-	-	-
Physical Neglect	192	25	13 %
Sexual Abuse	<=10	<=10	40 - 50 %
Total Allegations	289	36	12 %

Children Substantiated as Abuse/Neglect/Uncared for: 26





State Fiscal Year: 2016

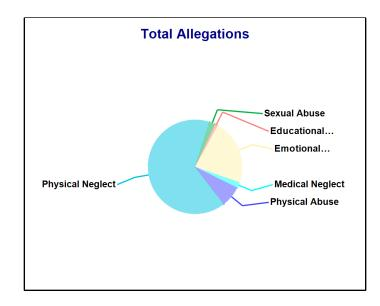
**Number of Accepted Reports and allegations to DCF** 

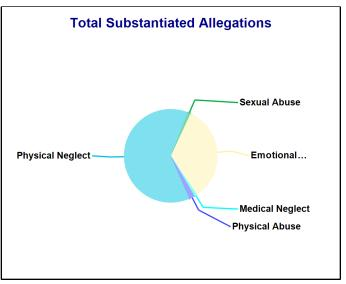
Town: Putnam

Accepted Reports: 164 Substantiated Reports: 38 Substantiation Rate: 23 %

Allegations	Total	Substantiated	Substantiation Rate
Physical Abuse	29	<=10	0 - 10 %
Educational Neglect	<=10	-	0 - 10 %
Emotional Neglect	90	36	40 %
High Risk Newborn	-	-	<del>-</del>
Medical Neglect	<=10	<=10	10 - 20 %
At Risk	-	-	-
Physical Neglect	263	67	25 %
Sexual Abuse	<=10	<=10	10 - 20 %
Total Allegations	409	107	26 %

Children Substantiated as Abuse/Neglect/Uncared for: 50





State Fiscal Year: 2016

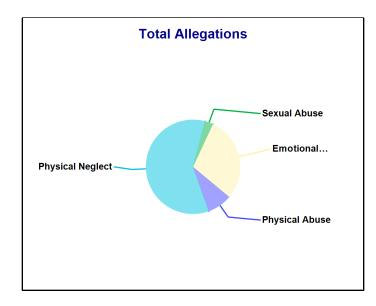
**Number of Accepted Reports and allegations to DCF** 

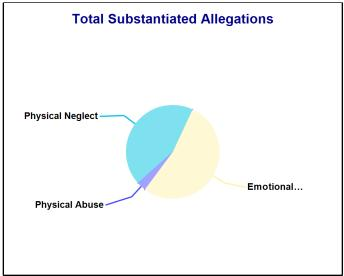
Town: Quaker Hill

Accepted Reports: 32 Substantiated Reports: 7 Substantiation Rate: 22 %

Allegations	Total	Substantiated	Substantiation Rate
Physical Abuse	12	<=10	10 - 20 %
Educational Neglect	-	-	-
Emotional Neglect	41	33	80 %
High Risk Newborn	-	-	-
Medical Neglect	-	-	-
At Risk	-	-	-
Physical Neglect	84	27	32 %
Sexual Abuse	<=10	-	0 - 10 %
Total Allegations	143	62	43 %

Children Substantiated as Abuse/Neglect/Uncared for: 14





State Fiscal Year: 2016

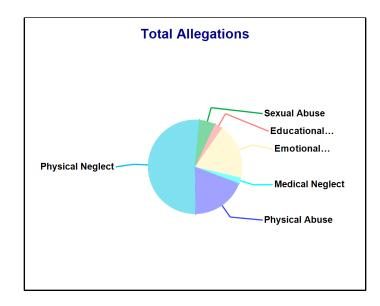
**Number of Accepted Reports and allegations to DCF** 

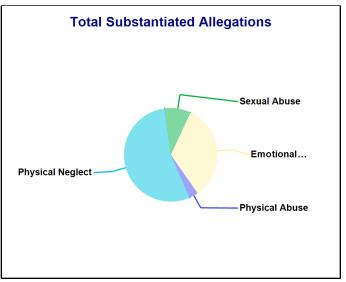
Town: Rocky Hill

Accepted Reports: 67 Substantiated Reports: 11 Substantiation Rate: 16 %

Allegations	Total	Substantiated	Substantiation Rate
Physical Abuse	28	<=10	0 - 10 %
Educational Neglect	<=10	-	0 - 10 %
Emotional Neglect	28	11	39 %
High Risk Newborn	-	-	-
Medical Neglect	<=10	-	0 - 10 %
At Risk	-	-	-
Physical Neglect	76	18	24 %
Sexual Abuse	<=10	<=10	30 - 40 %
Total Allegations	150	33	22 %

Children Substantiated as Abuse/Neglect/Uncared for: 19





State Fiscal Year: 2016

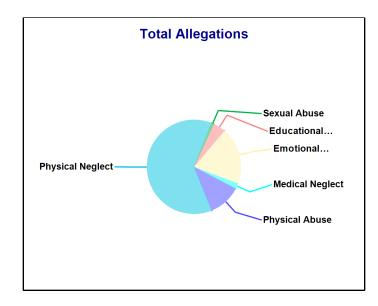
**Number of Accepted Reports and allegations to DCF** 


Town: Seymour

Accepted Reports: 109 Substantiated Reports: 19 Substantiation Rate: 17 %

Allegations	Total	Substantiated	Substantiation Rate
Physical Abuse	24	<=10	0 - 10 %
Educational Neglect	<=10	<=10	10 - 20 %
Emotional Neglect	42	<=10	10 - 20 %
High Risk Newborn	-	-	-
Medical Neglect	<=10	<=10	20 - 30 %
At Risk	-	-	-
Physical Neglect	133	22	17 %
Sexual Abuse	<=10	-	0 - 10 %
Total Allegations	218	30	14 %

Children Substantiated as Abuse/Neglect/Uncared for: 18





State Fiscal Year: 2016

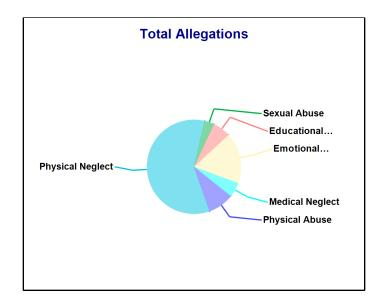
**Number of Accepted Reports and allegations to DCF** 

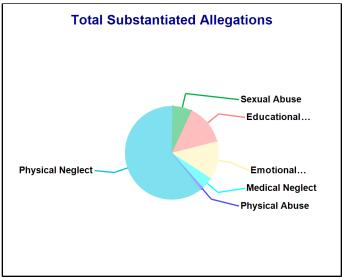
Town: Shelton

Accepted Reports: 225 Substantiated Reports: 50 Substantiation Rate: 22 %

Allegations	Total	Substantiated	Substantiation Rate
Physical Abuse	48	<=10	0 - 10 %
Educational Neglect	33	17	52 %
Emotional Neglect	94	16	17 %
High Risk Newborn	-	-	-
Medical Neglect	27	<=10	10 - 20 %
At Risk	-	-	-
Physical Neglect	316	74	23 %
Sexual Abuse	18	<=10	40 - 50 %
Total Allegations	555	123	22 %

Children Substantiated as Abuse/Neglect/Uncared for: 73





State Fiscal Year: 2016

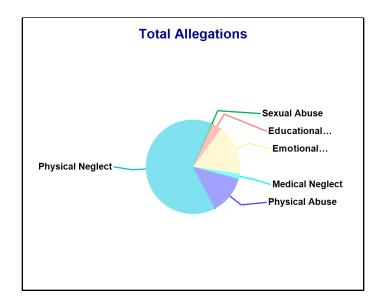
**Number of Accepted Reports and allegations to DCF** 

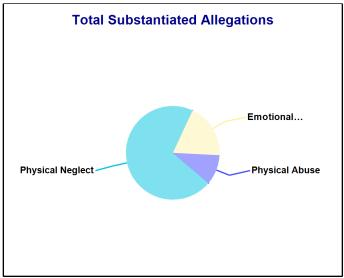
**Town: South Windsor** 

Accepted Reports: 96 Substantiated Reports: 16 Substantiation Rate: 17 %

Allegations	Total	Substantiated	Substantiation Rate
Physical Abuse	38	11	29 %
Educational Neglect	<=10	-	0 - 10 %
Emotional Neglect	50	20	40 %
High Risk Newborn	-	-	-
Medical Neglect	<=10	-	0 - 10 %
At Risk	-	-	-
Physical Neglect	185	75	41 %
Sexual Abuse	<=10	-	0 - 10 %
Total Allegations	293	106	36 %

Children Substantiated as Abuse/Neglect/Uncared for: 22





State Fiscal Year: 2016

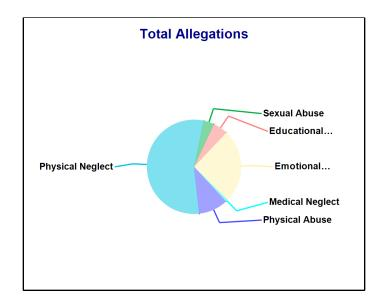
**Number of Accepted Reports and allegations to DCF** 

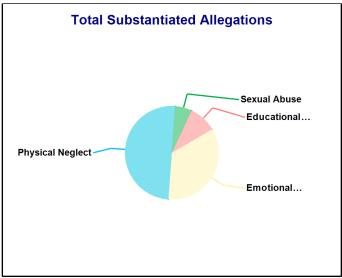
**Town: Southbury** 

Accepted Reports: 53 Substantiated Reports: 10 Substantiation Rate: 19 %

Allegations	Total	Substantiated	Substantiation Rate
Physical Abuse	14	-	-
Educational Neglect	<=10	<=10	70 - 80 %
Emotional Neglect	35	18	51 %
High Risk Newborn	-	-	-
Medical Neglect	<=10	-	0 - 10 %
At Risk	-	-	-
Physical Neglect	76	26	34 %
Sexual Abuse	<=10	<=10	50 - 60 %
Total Allegations	146	53	36 %

Children Substantiated as Abuse/Neglect/Uncared for: 14





State Fiscal Year: 2016

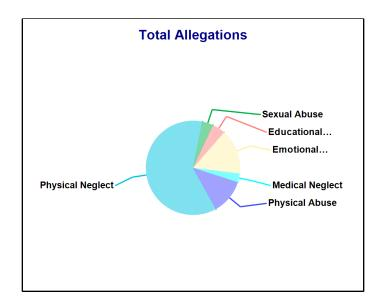
**Number of Accepted Reports and allegations to DCF** 

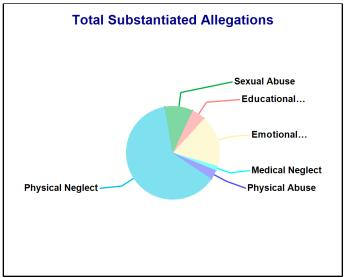
**Town: Southington** 

Accepted Reports: 190 Substantiated Reports: 25 Substantiation Rate: 13 %

Allegations	Total	Substantiated	Substantiation Rate
Physical Abuse	48	<=10	0 - 10 %
Educational Neglect	18	<=10	10 - 20 %
Emotional Neglect	62	11	18 %
High Risk Newborn	-	-	-
Medical Neglect	12	<=10	0 - 10 %
At Risk	-	-	-
Physical Neglect	245	39	16 %
Sexual Abuse	15	<=10	30 - 40 %
Total Allegations	408	64	16 %

Children Substantiated as Abuse/Neglect/Uncared for: 31





State Fiscal Year: 2016

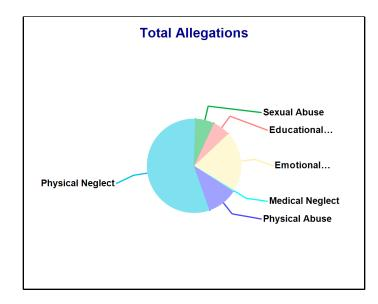
**Number of Accepted Reports and allegations to DCF** 

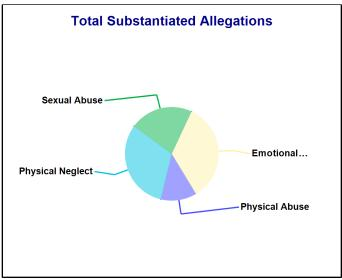
**Town: Stafford Springs** 

Accepted Reports: 104 Substantiated Reports: 7 Substantiation Rate: 7 %

Allegations	Total	Substantiated	Substantiation Rate
Physical Abuse	26	<=10	10 - 20 %
Educational Neglect	15	-	-
Emotional Neglect	51	11	22 %
High Risk Newborn	-	-	-
Medical Neglect	<=10	-	0 - 10 %
At Risk	-	-	-
Physical Neglect	138	<=10	0 - 10 %
Sexual Abuse	16	<=10	40 - 50 %
Total Allegations	253	33	13 %

Children Substantiated as Abuse/Neglect/Uncared for: 13





State Fiscal Year: 2016

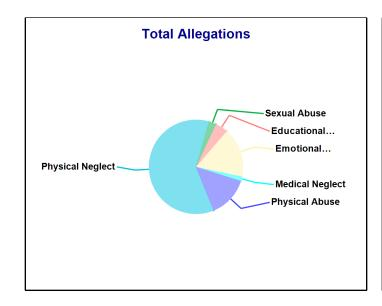
**Number of Accepted Reports and allegations to DCF** 

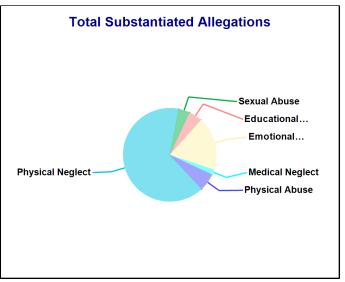
Town: Stamford

Accepted Reports: 970 Substantiated Reports: 145 Substantiation Rate: 15 %

Allegations	Total	Substantiated	Substantiation Rate
Physical Abuse	270	17	6 %
Educational Neglect	84	13	15 %
Emotional Neglect	328	52	16 %
High Risk Newborn	-	-	-
Medical Neglect	30	<=10	10 - 20 %
At Risk	-	-	-
Physical Neglect	1,168	182	16 %
Sexual Abuse	48	11	23 %
Total Allegations	2,005	290	14 %

Children Substantiated as Abuse/Neglect/Uncared for: 170





State Fiscal Year: 2016

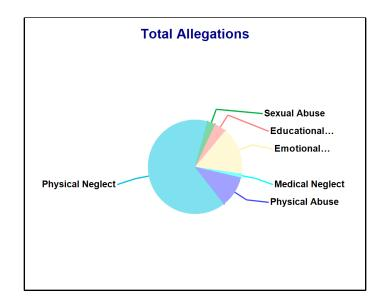
**Number of Accepted Reports and allegations to DCF** 

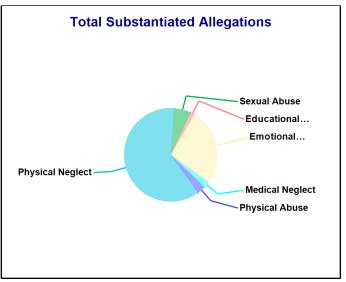
Town: Stratford

Accepted Reports: 379 Substantiated Reports: 55 Substantiation Rate: 15 %

Allegations	Total	Substantiated	Substantiation Rate
Physical Abuse	94	<=10	0 - 10 %
Educational Neglect	36	<=10	0 - 10 %
Emotional Neglect	142	37	26 %
High Risk Newborn	-	-	-
Medical Neglect	12	<=10	20 - 30 %
At Risk	-	-	-
Physical Neglect	567	85	15 %
Sexual Abuse	23	<=10	30 - 40 %
Total Allegations	902	139	15 %

Children Substantiated as Abuse/Neglect/Uncared for: 76





State Fiscal Year: 2016

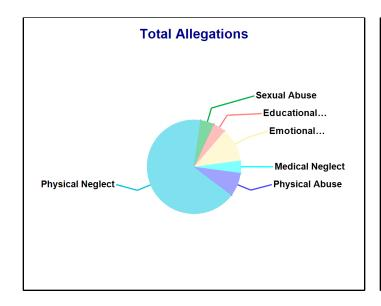
**Number of Accepted Reports and allegations to DCF** 

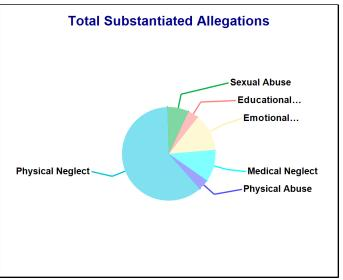
Town: Taftville

Accepted Reports: 82 Substantiated Reports: 10 Substantiation Rate: 12 %

Allegations	Total	Substantiated	Substantiation Rate
Physical Abuse	19	<=10	10 - 20 %
Educational Neglect	<=10	<=10	10 - 20 %
Emotional Neglect	27	<=10	20 - 30 %
High Risk Newborn	-	-	-
Medical Neglect	<=10	<=10	50 - 60 %
At Risk	-	-	-
Physical Neglect	156	33	21 %
Sexual Abuse	11	<=10	30 - 40 %
Total Allegations	240	56	23 %

Children Substantiated as Abuse/Neglect/Uncared for: 16





State Fiscal Year: 2016

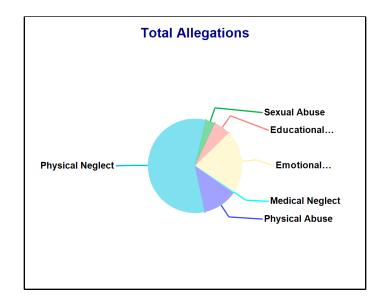
**Number of Accepted Reports and allegations to DCF** 

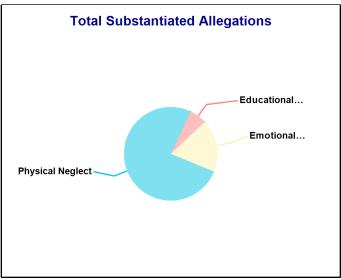
Town: Terryville

Accepted Reports: 95 Substantiated Reports: 17 Substantiation Rate: 18 %

Allegations	Total	Substantiated	Substantiation Rate
Physical Abuse	25	-	-
Educational Neglect	12	<=10	10 - 20 %
Emotional Neglect	45	<=10	10 - 20 %
High Risk Newborn	-	-	-
Medical Neglect	<=10	-	0 - 10 %
At Risk	-	-	-
Physical Neglect	119	25	21 %
Sexual Abuse	<=10	-	0 - 10 %
Total Allegations	217	34	16 %

Children Substantiated as Abuse/Neglect/Uncared for: 24





State Fiscal Year: 2016

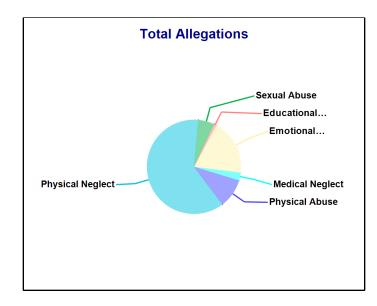
**Number of Accepted Reports and allegations to DCF** 

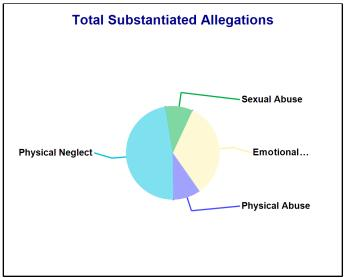
**Town: Thompson** 

Accepted Reports: 43 Substantiated Reports: 7 Substantiation Rate: 16 %

Allegations	Total	Substantiated	Substantiation Rate
Physical Abuse	11	<=10	30 - 40 %
Educational Neglect	<=10	-	0 - 10 %
Emotional Neglect	21	14	67 %
High Risk Newborn	-	-	-
Medical Neglect	<=10	-	0 - 10 %
At Risk	-	-	-
Physical Neglect	68	20	29 %
Sexual Abuse	<=10	<=10	60 - 70 %
Total Allegations	117	42	36 %

Children Substantiated as Abuse/Neglect/Uncared for: 11





State Fiscal Year: 2016

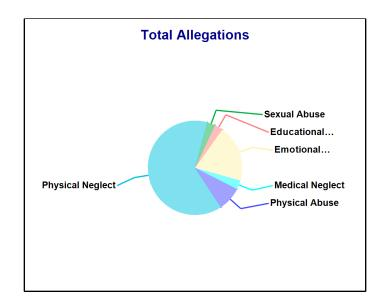
**Number of Accepted Reports and allegations to DCF** 

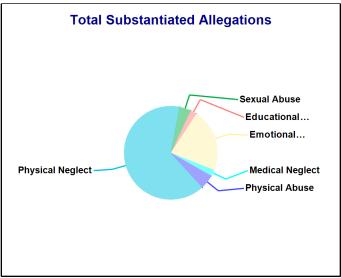
**Town: Torrington** 

Accepted Reports: 456 Substantiated Reports: 73 Substantiation Rate: 16 %

Allegations	Total	Substantiated	Substantiation Rate
Physical Abuse	94	<=10	0 - 10 %
Educational Neglect	33	<=10	10 - 20 %
Emotional Neglect	222	39	18 %
High Risk Newborn	-	-	<del>-</del>
Medical Neglect	35	<=10	10 - 20 %
At Risk	-	-	<del>-</del>
Physical Neglect	722	116	16 %
Sexual Abuse	31	<=10	20 - 30 %
Total Allegations	1,162	179	15 %

Children Substantiated as Abuse/Neglect/Uncared for: 91





State Fiscal Year: 2016

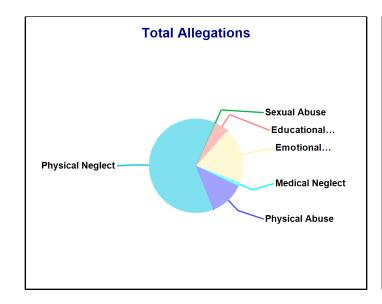
## **Number of Accepted Reports and allegations to DCF**

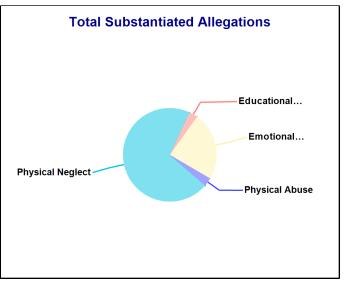
Town: Trumbull

Accepted Reports: 96 Substantiated Reports: 8 Substantiation Rate: 8 %

Allegations	Total	Substantiated	Substantiation Rate
Physical Abuse	28	<=10	0 - 10 %
Educational Neglect	11	<=10	0 - 10 %
Emotional Neglect	45	<=10	10 - 20 %
High Risk Newborn	-	-	-
Medical Neglect	<=10	-	0 - 10 %
At Risk	-	-	<u>-</u>
Physical Neglect	147	24	16 %
Sexual Abuse	<=10	-	0 - 10 %
Total Allegations	240	34	14 %

Children Substantiated as Abuse/Neglect/Uncared for: 17





State Fiscal Year: 2016

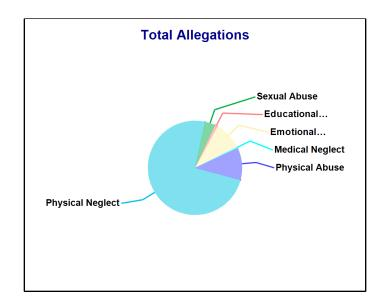
**Number of Accepted Reports and allegations to DCF** 


Town: Uncasville

Accepted Reports: 87 Substantiated Reports: 24 Substantiation Rate: 28 %

Allegations	Total	Substantiated	Substantiation Rate
Physical Abuse	22	<=10	0 - 10 %
Educational Neglect	<=10	<=10	90 - 100 %
Emotional Neglect	19	12	63 %
High Risk Newborn	-	=	-
Medical Neglect	<=10	=	0 - 10 %
At Risk	-	-	-
Physical Neglect	147	44	30 %
Sexual Abuse	<=10	<=10	10 - 20 %
Total Allegations	199	62	31 %

Children Substantiated as Abuse/Neglect/Uncared for: 29





State Fiscal Year: 2016

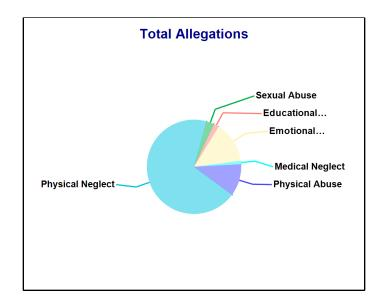
**Number of Accepted Reports and allegations to DCF** 

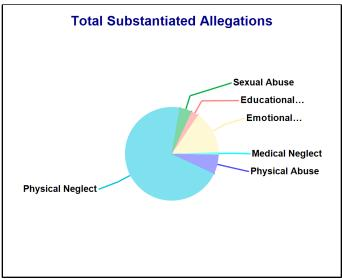
Town: Vernon

Accepted Reports: 321 Substantiated Reports: 47 Substantiation Rate: 15 %

Allegations	Total	Substantiated	Substantiation Rate
Physical Abuse	86	<=10	0 - 10 %
Educational Neglect	14	<=10	20 - 30 %
Emotional Neglect	112	18	16 %
High Risk Newborn	-	-	-
Medical Neglect	<=10	<=10	10 - 20 %
At Risk	-	-	-
Physical Neglect	544	85	16 %
Sexual Abuse	21	<=10	20 - 30 %
Total Allegations	802	122	15 %

Children Substantiated as Abuse/Neglect/Uncared for: 59





State Fiscal Year: 2016

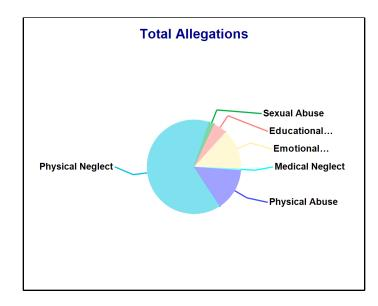
**Number of Accepted Reports and allegations to DCF** 


**Town: Wallingford** 

Accepted Reports: 273 Substantiated Reports: 24 Substantiation Rate: 9 %

Allegations	Total	Substantiated	Substantiation Rate
Physical Abuse	83	<=10	0 - 10 %
Educational Neglect	27	<=10	0 - 10 %
Emotional Neglect	79	<=10	10 - 20 %
High Risk Newborn	-	-	-
Medical Neglect	<=10	<=10	30 - 40 %
At Risk	-	-	<u>-</u>
Physical Neglect	366	42	11 %
Sexual Abuse	<=10	-	0 - 10 %
Total Allegations	600	55	9 %

Children Substantiated as Abuse/Neglect/Uncared for: 29





State Fiscal Year: 2016

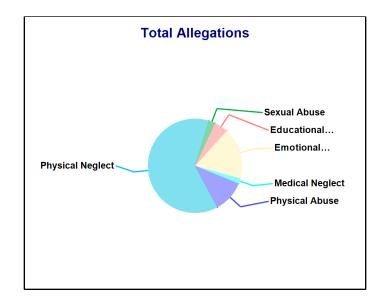
**Number of Accepted Reports and allegations to DCF** 

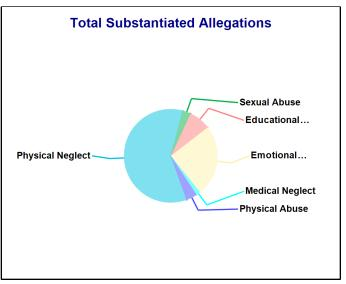
**Town: Waterbury** 

Accepted Reports: 1,925 Substantiated Reports: 353 Substantiation Rate: 18 %

Allegations	Total	Substantiated	Substantiation Rate
Physical Abuse	553	51	9 %
Educational Neglect	240	102	43 %
Emotional Neglect	886	332	37 %
High Risk Newborn	-	-	-
Medical Neglect	90	20	22 %
At Risk	-	-	-
Physical Neglect	3,144	803	26 %
Sexual Abuse	113	38	34 %
Total Allegations	5,146	1,366	27 %

Children Substantiated as Abuse/Neglect/Uncared for: 510





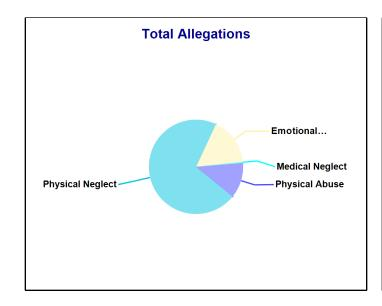
State Fiscal Year: 2016

Number of Accepted Reports and allegations to DCF Town: Waterford

**Accepted Reports: 80 Substantiated Reports: 16** Substantiation Rate: 20 %

Allegations	Total	Substantiated	Substantiation Rate
Physical Abuse	29	<=10	10 - 20 %
Educational Neglect	-	-	-
Emotional Neglect	39	20	51 %
High Risk Newborn	-	-	-
Medical Neglect	<=10	-	0 - 10 %
At Risk	-	-	-
Physical Neglect	170	58	34 %
Sexual Abuse	-	-	-
Total Allegations	241	82	34 %

Children Substantiated as Abuse/Neglect/Uncared for: 30





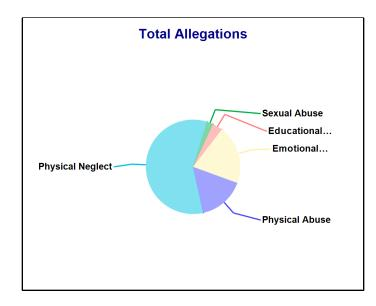
State Fiscal Year: 2016

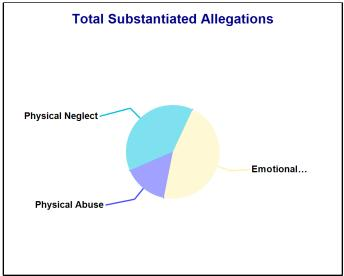
Number of Accepted Reports and allegations to DCF Town: Watertown

**Accepted Reports: 62 Substantiated Reports: 7** Substantiation Rate: 11 %

Allegations	Total	Substantiated	Substantiation Rate
Physical Abuse	23	<=10	10 - 20 %
Educational Neglect	<=10	-	0 - 10 %
Emotional Neglect	29	12	41 %
High Risk Newborn	-	-	-
Medical Neglect	-	-	-
At Risk	-	-	-
Physical Neglect	84	<=10	10 - 20 %
Sexual Abuse	<=10	-	0 - 10 %
Total Allegations	166	39	23 %

Children Substantiated as Abuse/Neglect/Uncared for: 12





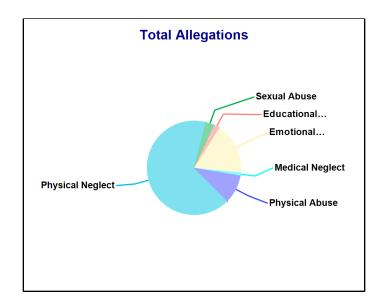
State Fiscal Year: 2016

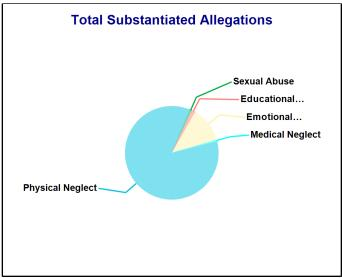
Number of Accepted Reports and allegations to DCF Town: West Hartford

**Accepted Reports: 254 Substantiated Reports: 30** Substantiation Rate: 12 %

Allegations	Total	Substantiated	Substantiation Rate
Physical Abuse	68	-	-
Educational Neglect	14	<=10	10 - 20 %
Emotional Neglect	122	19	16 %
High Risk Newborn	-	-	-
Medical Neglect	<=10	<=10	10 - 20 %
At Risk	-	-	-
Physical Neglect	460	133	29 %
Sexual Abuse	20	<=10	0 - 10 %
Total Allegations	701	156	22 %

Children Substantiated as Abuse/Neglect/Uncared for: 45





State Fiscal Year: 2016

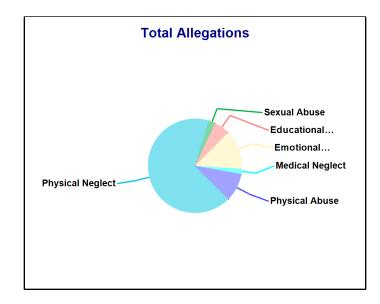
**Number of Accepted Reports and allegations to DCF** 

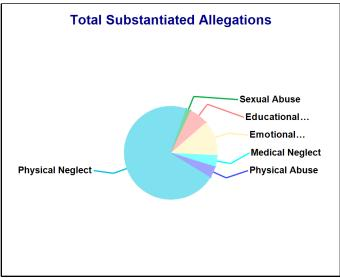
**Town: West Haven** 

Accepted Reports: 586 Substantiated Reports: 115 Substantiation Rate: 20 %

Allegations	Total	Substantiated	Substantiation Rate
Physical Abuse	125	<=10	0 - 10 %
Educational Neglect	71	17	24 %
Emotional Neglect	176	31	18 %
High Risk Newborn	-	-	-
Medical Neglect	24	<=10	40 - 50 %
At Risk	-	-	<del>-</del>
Physical Neglect	874	182	21 %
Sexual Abuse	28	<=10	10 - 20 %
Total Allegations	1,324	261	20 %

Children Substantiated as Abuse/Neglect/Uncared for: 161





State Fiscal Year: 2016

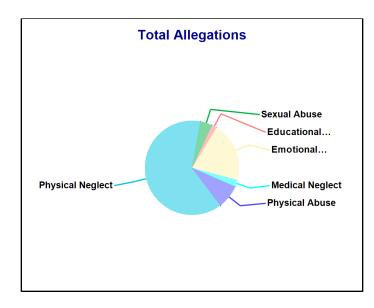
**Number of Accepted Reports and allegations to DCF** 

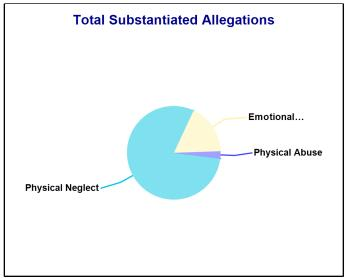
**Town: Westport** 

Accepted Reports: 72 Substantiated Reports: 16 Substantiation Rate: 22 %

Allegations	Total	Substantiated	Substantiation Rate
Physical Abuse	14	<=10	0 - 10 %
Educational Neglect	<=10	-	0 - 10 %
Emotional Neglect	35	<=10	10 - 20 %
High Risk Newborn	-	-	-
Medical Neglect	<=10	-	0 - 10 %
At Risk	-	-	-
Physical Neglect	108	32	30 %
Sexual Abuse	<=10	-	0 - 10 %
Total Allegations	174	40	23 %

Children Substantiated as Abuse/Neglect/Uncared for: 23





State Fiscal Year: 2016

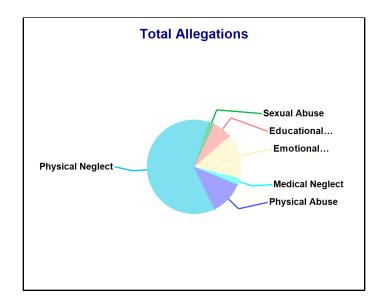
**Number of Accepted Reports and allegations to DCF** 

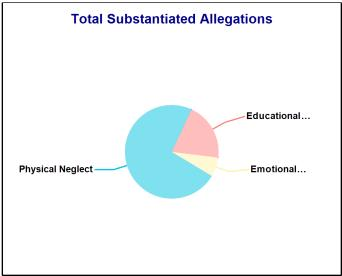
Town: Wethersfield

Accepted Reports: 109 Substantiated Reports: 11 Substantiation Rate: 10 %

Allegations	Total	Substantiated	Substantiation Rate
Physical Abuse	26	-	-
Educational Neglect	15	<=10	10 - 20 %
Emotional Neglect	34	<=10	0 - 10 %
High Risk Newborn	-	-	-
Medical Neglect	<=10	-	0 - 10 %
At Risk	-	-	-
Physical Neglect	139	11	8 %
Sexual Abuse	<=10	-	0 - 10 %
Total Allegations	227	15	7 %

Children Substantiated as Abuse/Neglect/Uncared for: 12





State Fiscal Year: 2016

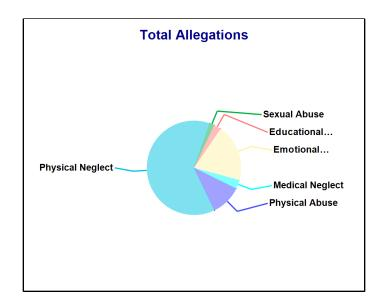
**Number of Accepted Reports and allegations to DCF** 

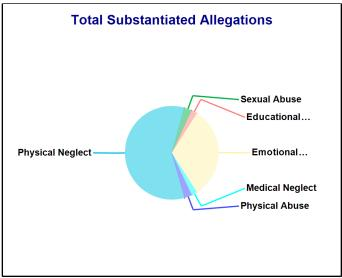
Town: Willimantic

Accepted Reports: 371 Substantiated Reports: 45 Substantiation Rate: 12 %

Allegations	Total	Substantiated	Substantiation Rate
Physical Abuse	97	<=10	0 - 10 %
Educational Neglect	23	<=10	10 - 20 %
Emotional Neglect	180	48	27 %
High Risk Newborn	-	-	-
Medical Neglect	28	<=10	10 - 20 %
At Risk	-	-	-
Physical Neglect	571	88	15 %
Sexual Abuse	14	<=10	20 - 30 %
Total Allegations	941	151	16 %

Children Substantiated as Abuse/Neglect/Uncared for: 79





State Fiscal Year: 2016

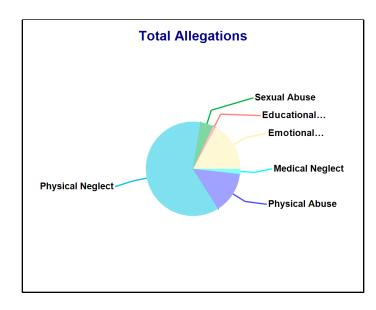
**Number of Accepted Reports and allegations to DCF** 


**Town: Windsor** 

Accepted Reports: 176 Substantiated Reports: 19 Substantiation Rate: 11 %

Allegations	Total	Substantiated	Substantiation Rate
Physical Abuse	56	<=10	0 - 10 %
Educational Neglect	<=10	<=10	20 - 30 %
Emotional Neglect	67	<=10	10 - 20 %
High Risk Newborn	-	-	-
Medical Neglect	<=10	<=10	10 - 20 %
At Risk	-	-	-
Physical Neglect	242	41	17 %
Sexual Abuse	17	<=10	40 - 50 %
Total Allegations	403	61	15 %

Children Substantiated as Abuse/Neglect/Uncared for: 26





State Fiscal Year: 2016

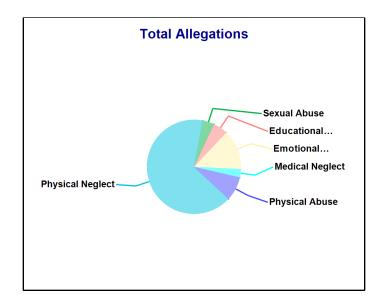
**Number of Accepted Reports and allegations to DCF** 

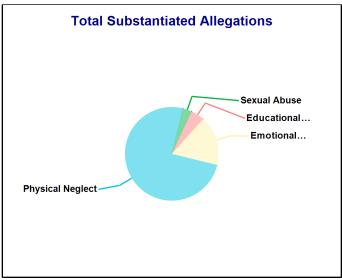
**Town: Windsor Locks** 

Accepted Reports: 107 Substantiated Reports: 20 Substantiation Rate: 19 %

Allegations	Total	Substantiated	Substantiation Rate
Physical Abuse	23	-	-
Educational Neglect	14	<=10	20 - 30 %
Emotional Neglect	38	11	29 %
High Risk Newborn	-	-	-
Medical Neglect	<=10	-	0 - 10 %
At Risk	-	-	-
Physical Neglect	183	48	26 %
Sexual Abuse	11	<=10	10 - 20 %
Total Allegations	286	66	23 %

Children Substantiated as Abuse/Neglect/Uncared for: 25





State Fiscal Year: 2016

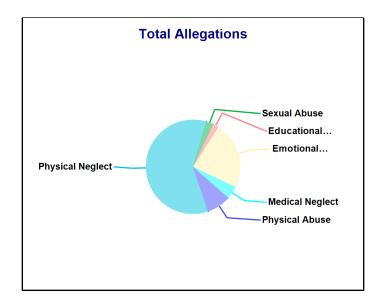
**Number of Accepted Reports and allegations to DCF** 

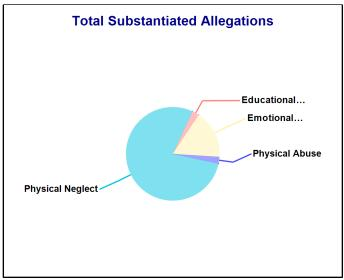
**Town: Winsted** 

Accepted Reports: 129 Substantiated Reports: 21 Substantiation Rate: 16 %

Allegations	Total	Substantiated	Substantiation Rate
Physical Abuse	24	<=10	0 - 10 %
Educational Neglect	<=10	<=10	10 - 20 %
Emotional Neglect	67	<=10	0 - 10 %
High Risk Newborn	-	-	-
Medical Neglect	13	-	-
At Risk	-	-	-
Physical Neglect	174	33	19 %
Sexual Abuse	<=10	-	0 - 10 %
Total Allegations	299	42	14 %

Children Substantiated as Abuse/Neglect/Uncared for: 30





State Fiscal Year: 2016

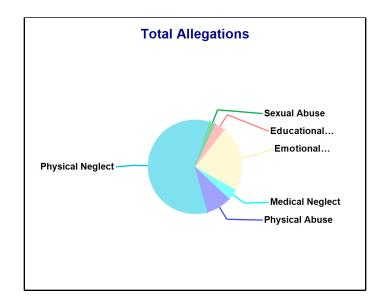
**Number of Accepted Reports and allegations to DCF** 

**Town: Wolcott** 

Accepted Reports: 62 Substantiated Reports: 11 Substantiation Rate: 18 %

Allegations	Total	Substantiated	Substantiation Rate
Physical Abuse	14	<=10	0 - 10 %
Educational Neglect	<=10	-	0 - 10 %
Emotional Neglect	36	<=10	20 - 30 %
High Risk Newborn	-	-	-
Medical Neglect	<=10	-	0 - 10 %
At Risk	-	-	-
Physical Neglect	95	20	21 %
Sexual Abuse	<=10	-	0 - 10 %
Total Allegations	163	30	18 %

Children Substantiated as Abuse/Neglect/Uncared for: 15





State Fiscal Year: 2016

**Number of Accepted Reports and allegations to DCF** 

Town: Statewide

Accepted Reports: 31,269 Substantiated Reports: 5,099 Substantiation Rate: 16 %

Allegations	Total	Substantiated	Substantiation Rate
Physical Abuse	7,913	620	8 %
Educational Neglect	2,543	540	21 %
Emotional Neglect	12,364	2,762	22 %
High Risk Newborn	-	-	-
Medical Neglect	1,595	327	21 %
At Risk	-	-	-
Physical Neglect	48,191	9,783	20 %
Sexual Abuse	1,832	464	25 %
Total Allegations	76,472	14,743	19 %

Children Substantiated as Abuse/Neglect/Uncared for: 7,241

